

## **Pub Protection of Public Houses Local Plan Policy**

## Public houses -Protection background

Concern has been recently expressed with regard to the loss of public houses over the last few years. Property prices and planning legislation regarding changes of use mean that a community's public house could be turned into a supermarket, flats or even demolished.

The Town and Country Planning (Use Classes) Order 1987 (as amended) places uses of land and buildings into various categories called Use Classes. A Use Class is a grouping together of similar land uses. A Public House (or wine-bar) falls within class A4. This class allows change to other uses that fall within the following use classes: A1 –Shops, A2-Financial and professional services and A3 –Restaurants and cafes.

Nationally as the numbers of public houses continue to fall, there is a growing recognition of the community value that public houses may hold. The importance of the public house as a community asset has been acknowledged through the National Planning Policy Framework (NPPF) which requires local authorities to "plan positively" for such uses. There is also a body of evidence produced by organisations, such as CAMRA (the Campaign for Real Ale), the All Party Parliamentary Beer Group and the Institute for Public Policy Research (IPPR), which also support this view that public houses can be an important community asset.

## Decrease in public houses

CAMRA have identified the following reasons for the reduction in public houses across the country:

- (1) Rising costs faced by landlords
- (2) High rents, particularly in urban locations
- (3) Increasing land value, which raises the amount developers are prepared to pay
- (4) The high price of alcohol in pubs as opposed to the supermarkets and off licences
- (5) Competition from alternative leisure pursuits.

## Significance of public houses

The IPPR published 'The Social Value of Community Pubs' (2012). This details the social and community importance of public houses, outlining their importance as hubs for the development of social networks. It notes the significant long-term consequences, and associated costs, for communities with a lack of social infrastructure which can support the wellbeing of both individuals and communities. In May 2013 CAMRA advised that public house losses had been running at 26 per

week in the six months to March 2013. The London Plan cites the protection and enhancement of social infrastructure which can include public houses.

## **Loss of Public House London Plan**

The London Plan Policy 3.16 cites the protection and enhancement of social infrastructure which can include public houses and encourages London boroughs to develop policies to protect public houses as a community asset.

It is considered public house protection could be best addressed through a revised and new planning policy. Overall, this would require an evidence base document (covering the local and national context), policy amendment and reasoned justification, and would also need to ensure conformity with the Local Plan, London Plan and NPPF. The conformity issue is less of an issue given the level of policy support currently provided by the Local Plan, London Plan and NPPF.

## **Policy Proposal**

CAMRA recommend that local authorities use the following model policy as an example of good practice. This policy is considered to be consistent with the demands of plan creation placed upon local authorities by the NPPF. It is also compliant with the 4 tests of soundness and should act as a guideline for good policy creation. Several local authorities have adopted pub protection planning policies. Protecting assets that have been identified as important to the community can be made easier if they can also be shown to be viable businesses. The CAMRA Viability Test has been used by some local authorities seeking to do this. (See Appendix)

## **Policy**

Planning permission will not be granted for the demolition or change of use of a public house, unless the Council is satisfied that there is not a defined need for a public house. Even where the Council is satisfied that there is not a defined need for the public house, the Council must be satisfied that:

- <u>a)</u> The loss of the public house would not result in a shortfall of local public house provision of this type;
- b) That the public house is no longer considered economically viable when considered against the CAMRA's Public House Viability Test; and
- c) The public house has been marketed as a public house, at a market rate for public houses, for a consistent period of 18 months.

## Why we are proposing this policy

The National Planning Policy Framework (NPPF) in paragraph 69 states that the planning system can play an important role in facilitating social interaction and creating healthy, inclusive communities. The loss of public houses over recent years has increased due to rising property values. The importance of public houses as a community asset has been acknowledged through the NPPF which requires local authorities to 'plan positively' for such uses. There is also a body of evidence produced by organisations such as CAMRA (The Campaign for Real Ale), the All Party Parliamentary Beer Group and the Institute for public Policy Research(IPPR) which also supports this view.

## **Protection of public house**

Proposals involving the loss of a public house will need to demonstrate that there is not a defined need for a public house.

A defined need can be demonstrated in no particular order of preference by:

- a) The public house being statutorily Listed;
- b) The public house being Locally Listed;
- c) The public house being a non-designated heritage asset;
- d) The public house having other local contextual significance;
- e) There being sustained and documented local objection to the loss of the public house; and
- f) The public house being used for a wider variety of ancillary uses such as functions, social events and other community activities.

The Council will resist the loss of these facilities unless it can be demonstrated that is no longer required in its current use. Evidence will be required to show that the loss would not create, or add to, a shortfall in provision for the public house and demonstrate that there is no demand for such a use on the site. This would include the submission of evidence of suitable marketing activity for a period of eighteen months. In the event that a public house is listed on the Assets of Community Value register and is offered for sale, the local community is given six months to prepare a bid to buy it. In such circumstances the marketing statement could be reduced to a period of a minimum continuous period of twelve months in addition to the six months that the community has to prepare a bid to buy it. This evidence should demonstrate that the existing use is no longer financially viable through the submission of financial evidence. Marketing details need to include a site description, photographs and reasonable terms commensurate with public house use. In cases

where a public house use has ceased it has to be successfully demonstrated that there is no local need or demand.

## **Background Documents**

- CAMRA Guidance Pub Planning Policy Tool Kit (2014)
- 'How to save London's pubs as community resources'- Steve O'Connell, GLA (2013)
- The Social Value of Community Pubs (2012)
- Vacancy Survey of A5 Uses in Croydon

#### PUBLIC HOUSE VIABILITY TEST

## **FOREWORD**

As campaigners on behalf of British pub-users, CAMRA sees the protection of public houses as one of its highest priorities. Many of the pubs which have called last orders for the final time in recent years would, in the right hands, have continued serving their local communities as well as providing a decent living for those running them.

The planning process, in most cases, affords the only publicly accessible forum for debate on the issues around applications to change the use of pubs. Viability is of course not the only factor to be considered in such cases but CAMRA believes it to be important enough to warrant the separate guidance presented here. It offers a standard, objective test which will assist planning decision makers to make fair, open and informed judgements on the question of viability.

The first edition of this guidance appeared in 2000, following extensive consultation with relevant professional bodies. It quickly established itself as an authoritative text and has been widely used both by local authority planners and by government inspectors.

This second edition builds on and refreshes the original and includes new and different case studies. CAMRA's hope is that it will gain even greater recognition as good practice, both in Government planning guidance and local planning policies.

## INTRODUCTION

"What right have local authorities to question decisions made by businesses about their own properties?"

These are the words of an outraged planning consultant to breweries and pub-owning companies, reacting incredulously on hearing that planning authorities were regarding the viability of pubs as a relevant issue when considering applications to change their use.

Some might think the consultant's question fair. However, the fact is that questions of viability are now an increasingly important factor in planning decisions, as evidenced by the case studies which appear later in the booklet.

## WHY IS VIABILITY SUCH AN ISSUE?

The British public house, one of our greatest institutions, is under threat as never before. An estimated 28 pubs close permanently every week and this rate shows no sign of slowing. Nor is this just a rural problem; our towns and cities are also losing pubs on a massive scale, especially away from the town centre drinking circuits (where a rash of new bars hardly makes up for the loss of traditional community pubs elsewhere).

In many cases, the owners of these threatened pubs are seeking to convert them to other uses. Sadly, such changes of use do not always require planning consent – for instance where the change is to a shop or a restaurant. However, conversions to dwelling houses (and a few other uses) do need permission.

In marshalling their arguments as to why change of use away from a pub should be allowed, applicants will very often claim that the pub is "not viable" i.e. that it is no longer a commercial proposition and that no licensee could reasonably be expected to make a living there. The applicants might claim that the area is over-pubbed, or that the premises are too small, or that the catchment area is not large enough and so on. The planning authority has to evaluate whether these claims that the business is inherently unviable are well founded or not. This guidance aims to help authorities to make those decision fairly and objectively.

#### **CASE STUDIES**

## Case One

The owners of a Shropshire freehouse wanted to convert it to a dwelling, claiming it was no longer a viable business. The Council refused their application because they considered it to be a valuable community asset (it being the only pub in the village); they also felt that the owners had not taken on board the possibilities for diversification e.g. upgrading the food offer, adding B&B, using space for a village shop or post office. At appeal, the Inspector noted that the small immediate population and lack of public transport were negative factors in terms of viability. However, the pub did have potential for extension and for capitalising on its position in a tourist area. He found that the pub was indeed a valued local facility and that it had not been clearly demonstrated that it could not become a viable business in the future. Its loss would therefore conflict with local and national policies on the retention of community facilities. (ref APP/L3245/A/13/2192177)

## **Case Two**

In a Hertfordshire town, the owner of a pub in a residential area close to the town centre wished to demolish it and build flats on the site. The Council refused because it had a policy to restrain the loss of pubs. The applicant claimed that the pub was not viable though, at appeal, the Inspector observed she had given no indication of what measures had been taken in response to falling profits nor had she submitted any audited figures to support her contention. Neither had the appellant tried to market the business as a going concern. The fact that town centre pubs were within an easy walking distance did not diminish the pub's community value. The Inspector concluded there was insufficient evidence to show that the pub was inherently unviable and the proposal therefore did not accord with development plan policies. (ref. APP/J1915/A/08/2091022)

#### Case Three

The pub in question was one of two in a sizeable Wiltshire village. It had been closed for a year when the applicant bought it with a view to converting it to a house. At appeal, the Inspector was unconvinced that the village could not support both pubs, especially given the nearby military presence. The contention that the pub had a history of poor trading was not echoed by residents, who claimed that it had been well-liked and well-used – the closure had less to do with trading problems than domestic family issues. The Inspector felt that the premises had the potential to be a successful business; it had not been proven that there was no prospect of a viable pub being reestablished. That being the case, the proposals conflicted with local planning policy on the retention of pubs. (ref. APP/T3915/A/07/2057816)

## **CONCLUSIONS**

In each of these cases, the appellants introduced the issue of the non-viability of the pub as a major reason for justifying a change of use. In each case, also, the Inspector agreed that this was a relevant, indeed crucial, issue. None of the Inspectors was convinced that, in the right hands, the pubs concerned would not be viable commercial propositions. In reaching this conclusion, each Inspector was clearly of the view that an objective assessment could be made about the likely future viability of the pub (and the Inspector in case one made direct reference to this Test)

The Public House Viability Test, which follows, shares that view. It is intended to help all concerned in such cases – local authorities, public house owners, public house users and, indeed, Planning Inspectors, to subject arguments made about viability to rigorous scrutiny and testing against a set of well-accepted yardsticks.

The Viability Test does not seek to protect the continued existence of each and every pub in the land. Times and circumstances do change and some pubs will find themselves struggling to continue as a going concern. However, any arguments put forward to that effect must be exposed to reasonable analysis so that they may be properly understood and, where appropriate, assessed and questioned by those concerned.

It cannot be denied that the Test is easier to apply in rural than in urban areas; however the same principles are equally relevant for all pubs, especially given the need to maintain a range and choice of community facilities in towns and cities.

Finally, it is worth emphasising that, currently, the planning process is the only publicly accessible forum for debate about the future of individual public houses. If somebody wants to open a new public house, they must apply for planning permission (a process influenced by public consultation) and they must apply for a premises licence (again a process where public comment is heard).

Owners wishing to close a public house may do so immediately, without further reference to the planning authority. Only when they wish to convert the public house into another use might they have to embark upon the planning process, and it seems reasonable for this proposal to be keenly scrutinised on behalf of the general public. In such cases, the issue of viability can clearly be one of a number of possible determining factors.

The test will not stop all pubs closing, but it is a necessary and positive step forward which, we hope, will save many potentially successful pubs from closure and subsequent change of use. We hope the document will be widely used by all relevant professionals and be of help to planning committees and appeal inspectors throughout the UK.

Never have the words of poet Hillaire Belloc rung more true:

"When you have lost your inns, drown your empty selves, for you will have lost the last of England."

## **PUBLIC HOUSE VIABILITY TEST**

Considerations when assessing continuing viability of a pub business when change of use is applied for.

The question to be addressed is:

"What could this business achieve given a management dedicated to it, and with full discretion over stocking policy and type of operation?"

## **Assessing Trade Potential**

## 1. <u>Local Trade</u>

What is the location of the pub? Village, suburban, urban, town centre, isolated country?

What is the catchment area of the pub?

How many adults live within a one mile radius?

In rural areas, how many adults live within a ten mile radius?

Are there any developments planned for the area? Industrial, residential, strategic projects?

Is there daytime working population?

## 2 Visitor Potential

Is the pub in a well visited/popular location? Is it in a picturesque town or village, on a canal/river side, on a long distance footpath, or on a cycle route?

Does the pub appeal to those groups who regularly drive out to pubs?

Is tourism encouraged in this area?

Has the pub ever been included in any visitor or tourist guide?

Does the pub act as a focus for community activities? Sports teams, social groups, local societies, community meetings etc?

## 3 <u>Competition</u>

In rural areas, how many pubs are there within a one mile radius and within a five mile radius?

In urban areas, how many pubs are there within reasonable walking distance?

Bearing in mind that people like a choice, does the pub, by its character, location, design, potentially cater for different groups of people from those of its nearest competitor(s)?

If no, could the pub be developed to cater for different groups?

## 4 Flexibility of the Site

Does the pub/site have unused rooms or outbuildings that could be brought into use? Function rooms, store rooms etc.

Is the site large enough to allow for building extensions?

Have planning applications ever been submitted to extend/develop the pub building? If yes, when and what was the outcome?

If planning consent was not available for building work, is any adjoining land suitable for any other use? Camping facility etc.

Has the pub been well maintained?

## 5 Parking

Is there access to appropriate numbers of car parking spaces?

If no, is there any scope for expansion?

## 6 Public Transport

Is there a bus stop outside or near the pub and/or a rail station within easy walking distance?

How frequent is public transport in the area?

How reliable is the public transport in the area?

Has the pub made actual/potential customers aware of any public transport services available to/from it?

Are there taxi firms in the locality?

Has the pub entered any favourable agreements with a local taxi firm?

## 7 Multiple Use

In the light of government guidance through the National Planning Policy Framework (see the Appendix) what is the extent of community facilities in the local area – is there a shop, post office, community centre etc?

If the pub is the sole remaining facility within the area, is there scope for the pub to combine its function with that of a shop, post office or other community use, bed & breakfast or self-catering – especially in tourist areas?

## Partial Loss

(These questions come into play if the application seeks changes which would reduce the size of the pub or convert non-public areas, such as licensee accommodation, to other uses)

How would the proposals impact on the long-term financial health of the business? Would a smaller pub still be able to attract sufficient trade? Would the smaller size make it less attractive to customers e.g. because there were fewer facilities?

Would any loss of licensee accommodation make the pub less attractive to potential future publicans?

## **Competition Case Studies**

Are there any successful pubs in neighbouring areas of similar population density?

What factors are contributing to their success?

## The Business Past and Present

Having built up a picture of the business potential of the pub, it may be relevant to question why the pub is not thriving and why the owners are seeking change of use.

Is the business run by a tenant or a manager?

Does the pub management have local support?

Has the pub been managed well in the past? Is there any evidence to support this? Are trading figures available for the last four years and/or from previous management regimes?

Have there been recent efforts to ensure viability? e.g. has the pub opened regularly and at convenient hours?

Has the focus/theme of the pub changed recently?

Is the pub taking advantage of the income opportunities offered by serving food? How many times a day is food served? How many times a week? Are any catering facilities being optimised?

Has the rent/repair policy of the owner undermined the viability of the pub?

Are there any non-standard circumstances relating to local authority business/rates/taxes?

Are there any possible unclaimed reliefs? e.g. where rate abatement is not granted automatically but has to be claimed.

## The Sale

Where and how often has the pub been advertised for sale? Has it been advertised for at least 12 months? In particular, has the sale been placed with specialist licensed trade and/or local agents?

Has the pub been offered for sale as a going concern?

Has the pub been offered at a realistic competitive price? (Information to enable this to be analysed can be obtained from The Publican and Morning Advertiser newspapers and from Fleurets, specialist Chartered Surveyors)

If yes, how many offers have been received?

Have any valuations been carried out?

Has the pub been closed for any length of time?

Does the sale price of the pub, as a business, reflect its recent trading?

#### **APPENDIX**

National government planning guidance was, until recently, contained in various Planning Policy Statements which between them ran to over 1000 pages. They were replaced in March 2012 by the National Planning Policy Framework (NPPF) which comprises just 52 pages of mostly high-level guidance. Local Planning Authorities (LPAs) have until 27 March 2013 to put in place up-to-date Local Plans which are consistent with the broad national policies. After that, NPPF policies will take precedence where there is any conflict with Local Plans and will always be a material consideration in planning decisions.

NPPF Paragraph 70 is especially relevant to planning applications which concern pubs. It requires LPAs to "plan positively for the provision and use of shared space, community facilities (such as local shops, meeting places, sports venues, cultural buildings, **public houses** and places of worship) and other local services to enhance the sustainability of communities and residential environments." It goes on to say that LPAs must "guard against unnecessary loss of valued facilities where this would reduce the community's ability to meet its day-to-day needs" and "ensure that established facilities and services....are retained for the benefit of the community". Note that this policy applies to pubs in all communities, not just rural ones.

Paragraph 7 states that the planning system should create "accessible local services that reflect the community's needs" while paragraph 17 requires planning to "deliver community and cultural facilities and services to meet local needs"

Paragraph 28 promotes "the retention and development of local services and community facilities in villages, such as local shops, meeting places, sports venues, cultural buildings, **public houses** and places of worship"

Paragraph 23 recognises "town centres as the heart of their communities" and instructs LPAs to pursue policies to support their viability and vitality.

(PHVT Version 3 – PA, 31/3/14)

# **KEEPING LOCAL**

# HOW TO SAVE LONDON'S PUBS AS COMMUNITY RESOURCES



## **CONTENTS**

Introduction	1
The current situation	1
Factors behind closure	5
Case: The Catford Bridge Tavern	7
The concept of Community Hub	8
Case: The Hope, Carshalton	10
Strategies for survival	- 11
Case: The Castle, Battersea	- 11
Recommendations	13
Feedback	15

## INTRODUCTION

The London pub is an institution. From the famous haunts of historical figures to quiet discoveries on side streets, these stalwarts of the British streetscape cater to a broad clientele with a diverse range of needs: quick drinks after work, a family lunch at the weekend, somewhere to while away an evening with friends.

Yet this institution is under threat: with closures nationally at 18 a week by the end of 2012<sup>1</sup>, nationwide the number of pubs has shrunk in the last thirty years from around 70,000 to nearer 50,000 and the situation in London reflects the national trend.<sup>2</sup> If London is a conglomeration of villages, what does it mean if fewer and fewer of these have their village pub?

This report seeks to explore the reasons for the rate of pub closures in the capital, why this is a trend that should be resisted and what can be done to stem the flow of closures.

## THE CURRENT SITUATION

Brewers may like to promote the idea of a timeless tradition of hospitality, but in reality the industry has changed dramatically in the last few decades. The Supply of Beer (Tied Estate) Order of 1989 sought to break up the dominance of a handful of large breweries who not only supplied the beer but also owned the pubs themselves. Guest ales from rival brewers became a common feature, but more fundamentally the ownership of the pubs was shifted onto newly formed pub-owning companies or "pubcos". In 2009 these companies owned approximately 51% of all pubs in the UK <sup>3</sup>

With those breweries divested of their property portfolios now focused on marketing their products, the pubcos and independent pub owners have sought to maximise sales in what is an increasingly competitive leisure market. Smaller-scale breweries, who are permitted to run pubs, have responded in kind so that the industry as a whole is a far more professional operation than ever before. Catering and Hospitality Management courses are offered to staff and the pubs themselves have evolved to appeal to specific market areas. The pub today is rarely the cloistered male den of a few decades previously; it is archetypally a family-oriented business with as much emphasis on food as drink. <sup>4</sup>

In a 2012 report commissioned by CAMRA (the Campaign for Real Ale), the Institute for Public Policy Research identified the categories of on-licensed premises as follows:

- Town centre pubs, bars, and clubs
- Food-led pubs
- Local/community pubs
- Licensed accommodation
- Licensed restaurants
- Sports, social and members' clubs 5

 $I.\ http://www.telegraph.co.uk/foodanddrink/foodanddrinknews/9646395/Pub-closures-rise-due-to-beer-tax-campaigners-warn.html$ 

<sup>2.</sup> Muir, R. (2012) Pubs and Places, London: Institute for Public Policy Research p. 13

<sup>3.</sup> Muir p. 7

<sup>4.</sup> Pratten, J. D. (2003) The Changing Nature of the British Pub, British Food Journal, Vol. 105 lss: 4 p. 257

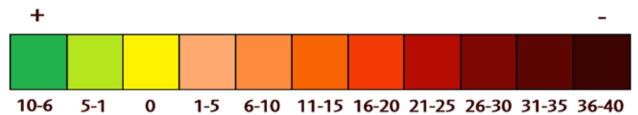
<sup>5.</sup> Muir p. 6

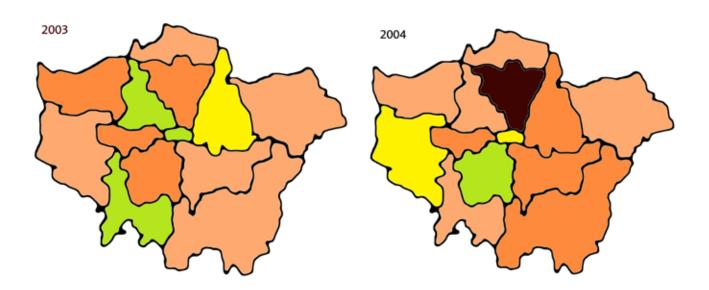
An earlier analysis by the sociologist J.D. Pratten had broken down the pub categories further into theme pubs, child-friendly pubs, sport pubs, specialist beer houses etc, but however they are categorised it is clear that the modern concept of the pub contains a multitude of variants. Yet despite this explosion of customer-oriented diversification, the figures show a marked downward trend: by 2010 pubs were closing nationally at the rate of 25 a week, with London and the North West being the worst hit.

The data below offsets closures, including conversions and demolitions, against reopenings and new build establishments to arrive at a net figure for each year. Putting these figures into context, in a period which has seen London's population grow from an estimated 7,364,100 8 to over 8,200,000 9, London has seen the demolition of 414 former pubs.

There have been many local fluctuations, but South East London has fared consistently badly, with a net annual loss of more than thirty pubs on three occasions. Lewisham has lost 36% of its pubs in the last decade with Evelyn and Telegraph Hill wards both losing over 70% of their pubs and Whitefoot ward losing all its pubs.<sup>10</sup>

## Annual net gains/losses per CAMRA London region 2003-2012





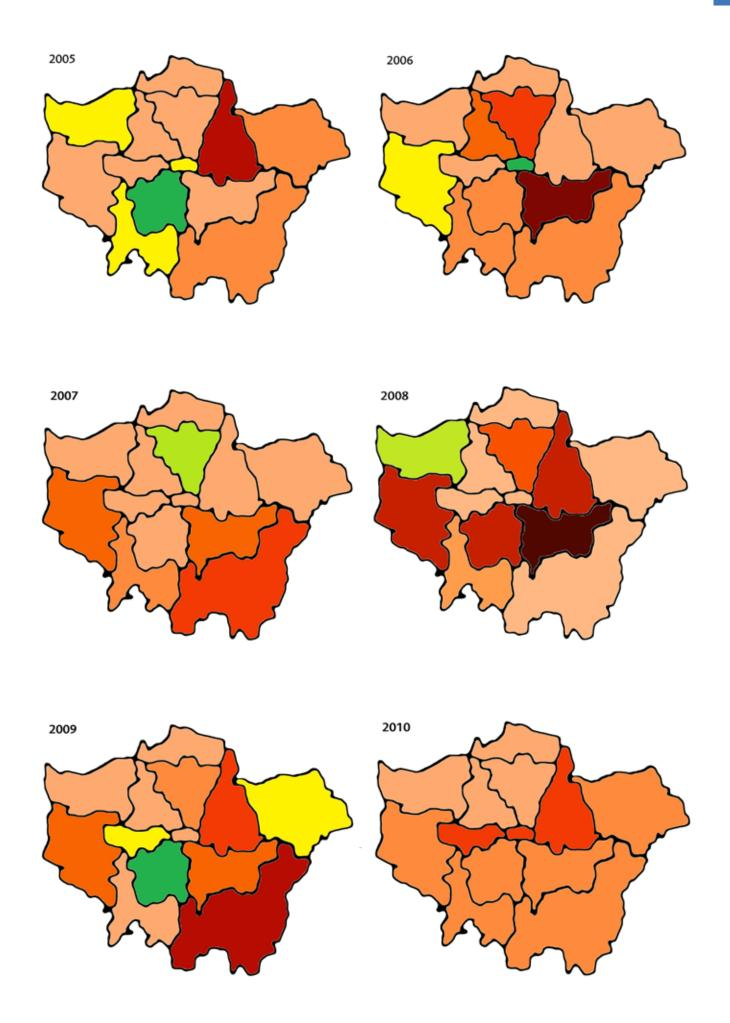
<sup>6.</sup> Pratten pp. 257-8

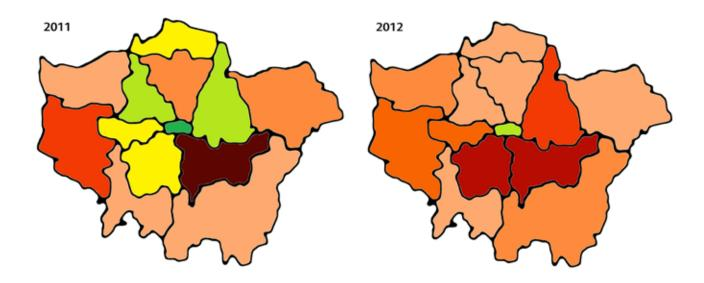
<sup>7.</sup> www.beerandpub.com/news/pub-closures-running-at-25-per-week-new-national-and-regional-survey

<sup>8.</sup> http://www.londononline.co.uk/factfile/historical/

<sup>9.</sup> http://www.london.gov.uk/sites/default/files/Update%2018-2012%20Mid-Year%20Population%20Estimates%202011\_0.pdf

<sup>10.</sup> London Borough of Lewisham (2012) Pubs in Lewisham: an evidence base study p.27

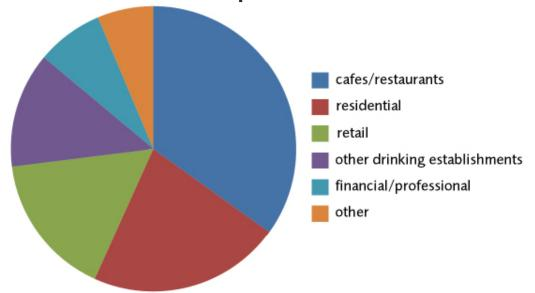




Source: Capital Pubcheck on behalf of CAMRA Greater London Region

The vast majority of these losses are pubs which close in the course of the year and whose future remains uncertain at the time of Capital Pubcheck's annual survey on behalf of CAMRA Greater London Region. While some of these do reopen as pubs, the high number of demolitions and conversions to other uses renders a great many pub sites lost to the community as drinking establishments. Between 2003 and 2012 Capital Pubcheck recorded 897 changes of use for former pub sites. Approximately a third of these were conversions to cafes and restaurants, which in some cases could be seen to provide a similar shared community space to a pub. Indeed, it was noted when the 2005 amendments were made to the Town and Country Planning Use Classes Order that it was not clear exactly which category a gastro pub would belong to.<sup>11</sup> The data compiled by Capital Pubcheck however groups gastro pubs with pubs, and classes restaurants separately. Conversion to a restaurant, open only to diners, is a significant change from a pub's hospitality model, while conversion to residential, retail and professional services removes or radically alters shared community spaces, changing the tone of the high street.

## Proportion of conversions from pubs to other uses in London 2003-2012



Source: Capital Pubcheck on behalf of CAMRA Greater London Region

<sup>11.</sup> www.legislation.gov.uk/uksi/2005/85/pdfs/uksiem\_20050085\_en.pdf

## FACTORS BEHIND CLOSURE

## Alcohol duty escalator

Maintaining the tax on beer and cider at a rate 2% above inflation, the alcohol tax escalator is seen by many in the brewing and hospitality industry as a pivotal factor in the pressure publicans are facing to stay afloat, as beer and cider become ever more expensive, relative to other goods. However, the Government has defended the escalator as a key element in debt reduction, estimated to raise over £100M over the next two years<sup>12</sup>, and Simon Clarke of the Fair Pint Campaign has argued that tax concessions should only be granted once assurances have been secured from breweries and pubcos that the benefits would be passed onto the consumer.<sup>13</sup>

## Supermarket alcohol offers

In November 2012 the Home Office launched a consultation into a minimum price of 45p per unit for alcohol in England and Wales. This follows the introduction of a 50p minimum price in Scotland. That legislation has however been challenged by the European Commission, which argues that it is incompatible with EU law, while the Scotch Whisky Association and the European Spirits Organisation have also challenged the legality of the minimum price.<sup>14</sup>

The minimum price has been campaigned for by, amongst others, the hospitality industry, as a means not only of cracking down on binge drinking but also to curtail the sale of alcohol "loss leaders" in supermarkets. These items are sold at such a low price that they lose the supermarket money, but are seen as a way of enticing customers into the store, where they will spend money on other items. The price of beer sold in pubs has seen a 187 percentage point increase in the last 25 years, while off-trade prices have risen by just 52 percentage points.<sup>15</sup>

## **Smoking ban**

It is hard to find convincing evidence that the ban is a prime cause of closures. Craven and Marlow are sceptical of the "fairly large empirical literature [reporting] that bans exert no adverse effects on owners" <sup>16</sup>, stating that "economic theory predicts that bans exert differential effects on businesses" <sup>17</sup>. The correlation between the introduction of the smoking ban in 2007 and the increase in closures since then is often cited but the onset of the global recession in 2008 allied to an ever-decreasing footfall on the high street means it is very difficult to extract ban-related closures as a discrete category.

Pub owners have certainly felt the economic impact of trying to provide smokers with comfortable surroundings that abide by the law, with the Association of Licensed Multiple Retailers stating that the ban has resulted in an average expenditure of £6,000 per member on outdoor facilities. The IPPR report Pubs and Places differentiates between pubs able to adapt using their outdoor space in this manner from "landlocked" pubs with no such adaptability, with the latter reporting a significant loss in trade. Nevertheless the report does state that "73% of licensees supported the ban staying in

<sup>12.</sup> www.morningadvertiser.co.uk/General-News/Treasury-says-removing-beer-duty-escalator-would-cost-105m

 $<sup>13. \ \</sup> www.this is money.co.uk/money/news/article-2247045/Beer-duty-escalator-punitive-tax-rises-deterring-drinkers-crippling-pubs-argues-Camra.html$ 

<sup>14.</sup> http://www.bbc.co.uk/news/uk-scotland-20526338

<sup>15.</sup> Muir p. 16

<sup>16.</sup> Craven, B. & Marlow, M. L. (2008) Economic Effects of Smoking Bans on Restaurants and Pubs, Economic Affairs December 2008; Oxford, Blackwell (Institute of Economic Affairs) p.59

<sup>17.</sup> Craven & Marlow p. 60

<sup>18.</sup> Muir p. 18

place and a quarter of pubs said they had even attracted new customers because of the ban." The anecdotal evidence from interviewing landlords and pub managers for this report is that the ban has had little impact in terms of numbers, bringing in significant new custom (ie people who avoided the smoky environment pre-ban) to offset any loss in smoking clientele.

## **Economic downturn**

The second half of 2008 (one year after the introduction of the smoking ban) saw "the biggest drop-off in [pub] sales in the third quarter of the year for a decade"<sup>20</sup>, a decline underlined by the findings of a report by Mintel undertaken in 2009 which stated that "eating and drinking out are top of the list of leisure activities that consumers are planning to cut back on as a result of the recession"<sup>21</sup>. Figures published by the IPPR support the idea that a reduction in national spending power equates to a fall in pub turnover.<sup>22</sup>

## **Decreased footfall**

The Portas Review, published in 2011, acknowledges both the impact of the recession and the general trend towards out-of-town and online shopping. Town centre sales were seen to have fallen from 50% of retail spending to 42.5% with "non-store" sales being the main beneficiary.<sup>23</sup> But it is not just the upsurge in e-commerce that threatens the high street: Portas reports that "out-of-town retail floorspace has risen by 30% whilst that in town has fallen by 14%"<sup>24</sup> The pub trade, dependent to a large extent on passing custom, feeds off footfall and our high streets simply do not see the volume of people they did in the past.

## **Pubcos**

The economic factors above are not to be confused with "manufactured failure" where pubcos force pubs in their portfolio not to be profitable. The pubcos are in debt: Punch Taverns have conceded they face bankruptcy<sup>25</sup> and are currently trying to sell off 2,000 pubs from their portfolio. In order to facilitate a planning change of use for the property, and thus unlock its lucrative residential development potential, the pubcos try to recoup their losses through high wholesale pricing: "whilst the pubco is able to buy beer cheaply from the brewery, it can charge their pub landlords a price of their choosing. Consequently, the consumer is usually paying a significantly inflated price for a pint of beer, and tied pub landlords are being forced to sell beer at a loss. As a result of upward only rent reviews, and beer that has to be bought at inflated prices from the pubco, enormous pressure is being placed on many tied landlords who struggle to make a living. Huge numbers of landlords are simply being forced out of the market."<sup>26</sup>

If publicans hand their keys in, the pubco can claim the establishment is not a viable business (regardless of turnover) and can attempt to sell the property at a high price for conversion to residential use – thus liquidating their assets. One strategy frequently employed is initially only to convert the upper floors to residential use and to keep the ground floor as a pub. The pub is then at risk of losing its licence due to noise pollution complaints from the residents above, which could

<sup>19.</sup> Muir p. 18

<sup>20.</sup> Andrews D. & Turner, S. (2012) Is the pub still the hub? International Journal of Contemporary Hospitality Management, Vol. 24 Iss: 4 p 545

<sup>21.</sup> Mintel Pub visiting – UK – November 2009 quoted in Andrews & Turner p. 545

<sup>22.</sup> Muir p. 14

<sup>23.</sup> Portas, M. (2011) The Portas Review, Department for Business, Innovation and Skills p. 8

<sup>24.</sup> Portas p. 10

<sup>25.</sup> www.guardian.co.uk/business/2012/oct/24/punch-taverns-debt-crisis

<sup>26.</sup> http://www.fairpint.org.uk/assets/policybriefing.pdf

then lead to residential conversion of the ground floor.

## **Conversion to retail**

Whereas borough councils can reject property development through the change of use planning procedure, the conversion to retail (from A4, public houses, to A1, retail) requires no change of class. It is thus much easier for a company to convert a pub into a retail outlet. Liam Fox MP, outlining a proposed pub-to-retail conversion in his Somerset constituency in a recent letter to the Secretary of State for Communities and Local Government, stated that "planning permission would be given to Tesco on the basis that it does not represent a change of use. Most people would see this as a fundamental change of purpose and feel the presumption in planning law is wrong".<sup>27</sup>

There are certainly occasions when a dilapidated pub can successfully be converted into a retail unit which benefits the community, acting as an "anchor" business, attracting footfall and providing key services. But too often the properties being targeted are thriving businesses in their own right and the loss to the community of the one is at least equal to the advantages of the other.

## CASE: THE CATFORD BRIDGE TAVERN

Originally opened as The Railway Tavern, it was under the name The Copperfield that the pub went into serious decline. Rumours of drug trading and prostitution as well as stabbings on the premises meant that locals crossed the road to avoid it. In January 2012 The Copperfield was closed down.

Seeing the potential of a large period building in a good location, and having had success with similar pubs across south London, a firm called Antic took the premises over under a Tenancy of Will from the leaseholder, Punch Taverns. The advantage of the Tenancy of Will was the speed with which the agreement could be signed off and the pub was closed for just two months for refurbishment and kitchen installation. The disadvantage of this tenancy was that the leaseholder would be obliged to give Antic just 24 hours' notice should they want them to vacate the premises.

The pub reopened as The Catford Bridge Tavern on 1 March 2012 and by the summer trade was brisk with a clientele comprised mostly of regular visitors. It quickly established a reputation for its food as well as its range of beer and came to be seen as a hub for the community with a weekly quiz night and function room.

In November 2012, the freeholder cancelled the lease with Punch Taverns, ending Antic's agreement with them and forcing the pub to close. The new leaseholder was a national retailer and the intention was to convert the property into a mix of retail premises and residential use, for which the freeholder applied for planning permission.

The pub staff mobilised a campaign to save the pub with an online petition, flyers and t-shirts printed. The council received 600 objections to the plans and on 23 November they refused permission to develop the site citing amongst other reasons that "the loss of a public house and the creation of a retail unit would have a negative impact on the viability and vitality of Catford town

<sup>27.</sup> http://www.thetimes.co.uk/tto/news/politics/article369025 I.ece

centre" contrary to Lewisham's Core Strategy Strategic Objective 4. Also cited were Policies 4. I and 4.8 of the London Plan and paragraph 152 of the National Planning Policy Framework. The pub was also locally listed by the council and was the subject of an Article 4 Direction prohibiting conversion from its current Class A4 (public house) usage to A1 (shops), A2 (financial and professional services), or A3 (restaurants and cafes).

With the options for the site restricted to housing a pub or remaining empty, The Catford Bridge Tavern reopened on 7 December 2012 with the national retailer retaining the leasehold. They currently employ 18 people.

## THE CONCEPT OF COMMUNITY HUB

As outlined above, the modern pub can be oriented towards fine-dining, family entertainment, sports viewing, micro-brewing and many other fields. This multi-faceted existence can make it difficult to ascertain its function as a community hub. What are the key factors that result in a pub's central position in the social fabric of its community?

## **Community cohesion**

One of the recurring responses to the closure of the Catford Bridge Tavern was its clientele bemoaning the loss of their (in many cases relatively new) circle of friends. Despite having only been open for eight months, a powerful sense of belonging to a distinct community unit had been fostered by the pub, as evidenced by the strength of the support group mustered in the face of closure. The modern city is often seen as an alienating environment, lacking social interaction, and enterprises that encourage a sense of community should be encouraged. An IPPR poll conducted in 2012 found that 23% of pub goers had made new friends in their local pub in the previous six months and 19% considered that they had mixed with people "they would not normally mix with." 28

Pubs frequently have rooms for hire for local groups and charities to hold meetings in, and these rooms are often the only example of such spaces in a community. Public events for local causes are also often hosted by pubs and Punch Taverns recently estimated that their pubs raise an average of £3,369 a year for charity.<sup>29</sup>

## Sociable drinking model

The social impact of the community-minded pub also extends beyond its walls: a pub where young people can congregate safely as part of a community impacts on incidences of anti-social drinking in public places. The Government's Champion for Active Safer Communities, Baroness Newlove, has said that she wants to see "responsible drinking, so we can rid our streets of drunken violence and intimidation. We need direct, effective action on the ground to make a difference, and make 'sociable drinking' the acceptable norm." Sociable drinking is at the heart of the pub-as-community-hub concept.

## **Economic impact**

In 2008 the pub industry nationwide was estimated to provide around 350,000 full- and part-time jobs<sup>31</sup>, or an average of six people per establishment. Pubs with kitchens frequently employ three

<sup>28.</sup> Muir p. 32

<sup>29.</sup> Muir p. 37

<sup>30.</sup> https://www.gov.uk/government/news/new-I-million-fund-to-give-local-communities-the-tools-to-tackle-binge-and-underage-drinking

<sup>31.</sup> Muir p. 29

times that number. In addition to providing local employment, pubs can themselves act as "anchor" businesses, drawing retail units into an area. On a wider scale, real ale pubs support local and regional breweries to a far greater extent than supermarket trade, with regional breweries selling 76% of their products to pubs.<sup>32</sup>

#### **Public services**

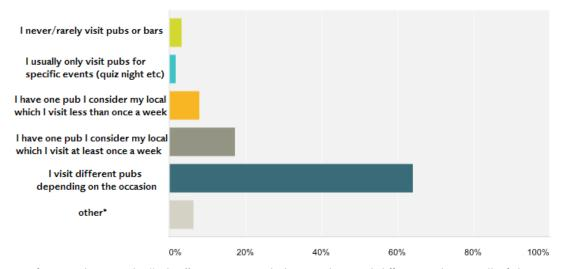
In the absence of a local Post Office, library or other amenity, rural pubs often step into the breach. Indeed the Pub is the Hub organisation was set up specifically to assist rural pubs in meeting community needs. City pubs have followed suit to a certain extent with book swaps and by joining the Useyourlocal parcel-to-pub scheme. This allows locals to collect parcels from their pub if they're not at home, rather than having to make the journey to a collection centre.

#### **Cultural value**

As any owner who has considered changing the pub's established name will have discovered, a pub can be as much a historical artefact as a thriving business. Name changes are often seen as a betrayal of cultural heritage, and the buildings, furniture and fixtures can provide a link back through centuries of community life. Old staging-posts are commemorated in the large number of bus stops named for nearby pubs, and even entire London districts (Angel, Manor House) take their name from inns. Pubs are often local landmarks and can impart a very real sense of belonging to an area.

Clearly a community that in part defines itself by proximity to one pub will be adversely affected by that pub's closure, economically, socially and culturally, and there are many such communities in London. But alongside this are urban areas served by several pubs and bars, and even here, where the concept of the single local pub doesn't apply, the sense of community cohesion provided by these establishments is very strong: Crystal Palace in South East London has at its heart a triangle of streets with a high density of retail and hospitality outlets. For the purposes of this survey, all establishments with a separate drinks area, whether pubs, bars or restaurants, were listed, and local residents were asked which they frequented and why.

The close proximity of a range of different establishments is reflected in the fact that 64% of respondents visited different pubs depending on the occasion. Only 25% of those asked considered themselves to have a "local".



\*the majority of respondents in the "other" category regularly visited several different pubs, not all of them in the Crystal Palace area.

<sup>32.</sup> Muir p. 30

When asked which establishment they would be most likely to visit purely for a drink, the largest single group (44%) opted for a real ale pub noted for its beer festival and live music. The second most popular pub in the survey also serves a range of ales and regional ciders. The two key factors were the quality of the drinks served and the atmosphere of the pub, with the sense of being a recognised member of the community contributing strongly to the latter:

"Landlord recognises me! Other places can be friendly or not friendly - but Rick is the only person who greets me like I'm a regular, even if I haven't been for weeks. I like the range of beers too, but actually the welcome is the biggest reason."

This is supported by the fact that the top four categories in deciding on a place to visit were the drinks served, the atmosphere, the friendliness of the staff and the friendliness of the clientele.

When asked about the potential impact of losing a pub, a third of respondents said they would regret it, but could easily go to another pub nearby, in line with three quarters of those taking the survey considering themselves not to have one local. Yet undermining this "local-less" trend, more than half of all respondents felt that losing a pub would have an adverse affect both on community cohesion and their own individual social interaction. More than 10% said they would lose access to local services.

Indeed the overwhelming number of comments in the survey were related to how well pubs knitted the community together:

"Pubs are a long-standing part of British culture and its social life and when they close, a little bit of the life of an area vanishes."

"Pubs are one of the last places where a community of all ages and backgrounds can gather and connect. The Gastro-Wine Bar limits ages to the 20-30 something professionals."

"Having discovered a great local pub I see the importance pubs have to a community. A place for friends to meet or go for a peaceful drink."

"Pubs in Crystal Palace are the life blood that keep the community together and supported."

Even in an area with a wide choice of drinking establishments, the notion of the pub as community hub, in social if not economic terms, is undiluted. It was this strength of community feeling that led the regulars of one pub in Carshalton to go to extraordinary lengths to ensure their local remained open:

## CASE: THE HOPE, CARSHALTON

With buildings dating back to 1850, a pub has occupied the site since 1870.

By the late 1990s the pub was underused and served a limited range of lager. Having ceased trading for eight months, it was eventually reopened by a holding company on behalf of Punch Taverns as a means of keeping it from falling into disrepair, trading at a low level until someone new could take the lease.

The staff identified a gap in the market in Carshalton for a real ale specialist pub. The holding company however were not keen, as real ale represents more work than keg beers and lagers. Supplies from the holding company were erratic, but word of mouth built up trade and the business was growing when it was discovered that an enquiry had been registered with the council concerning planning for permission

for conversion to flats and a restaurant: Punch Taverns' sizeable debt meant they were keen to sell the property and had opened negotiations with the people submitting the planning enquiry.

The staff and regulars of the pub came up with the idea of buying the pub themselves and a deal was struck whereby if they could come up with the required £75,000, Punch would be happy to offer them the lease, rather than face the uncertainty of a planning application. The £75,000 was duly raised by the pub staff and clientele and in May 2010 the newly formed company entered into a 20 year lease from Punch Taverns free of tie. The terms of the lease mean they are not obliged to buy any stock from Punch. In total the cost of taking over the pub was nearer £108,000, taking into account expenditure such as stock, security deposits, VAT, legal fees etc. The pub has since established a niche for itself in the local economy as a real ale specialist with no music, no TV and no quiz nights.

Punch Taverns originally agreed a sale price but after five months there was a change of personnel at Punch and the pub was informed that they wanted to raise the price by 40%. With a rent review due in five years, The Hope has the intention of owning their own freehold by 2015. The investors currently number 32 and each has a 5p dividend in every pound for the first two years.

## STRATEGIES FOR SURVIVAL

The Community Right to Bid was introduced in September 2012 and offers communities the chance to bid to buy local assets such as pubs or libraries, should they be put up for sale. In order for the Right to Bid to apply, the resource must be on the list of 'assets of community value'. When an asset is put on the market, the community then has six months to prepare a bid.<sup>33</sup>

It is onto this register of assets of community value that campaigners in Battersea are hoping retrospectively to put their pub, which was forced to close last year:

## CASE: THE CASTLE, BATTERSEA

Originally built in the 17th Century, the current building was designed by William Ingram, Son and Archer in 1964 and opened in 1965. The pub is located in the Battersea Square Conservation Area.

The property was bought in August 2011 by developers Languard Investments, who have bought and redeveloped a number of pubs in Wandsworth, and a planning application was submitted in February 2012. The application was for the demolition of the site and the construction of a five-storey residential building with no pub. This was withdrawn by Languard before making further applications in July and August of that year. These applications covered the demolition of the existing site and the construction of a five-storey building with a new pub on the ground floor.

A Defend The Castle campaign group was set up and many objections were made on a number of points by local residents, the Assembly Member and the local MP - one of the key objections being that The Castle was regarded as a community hub. As a vibrant, viable business with a large garden (in an area offering limited outside space), the pub was a focal point for community activities and the MP Jane Ellison stated that "had The Castle not been sold before [the Localism Bill] came into effect, I would have sought to list it as a community asset".

<sup>33.</sup> http://mycommunityrights.org.uk/community-right-to-bid/

In September 2012 the applications were rejected and in October further applications were put forward by Languard Investments for a smaller building with a pub on the ground floor. Wandsworth Council were not minded at this time to include pubs on their list of community assets, for which the Assets of Community Value Regulations (England) 2012 made provision, and in December the new applications were conditionally approved. The pub ceased trading on 31 December 2012.

The local campaign remained active and in early 2013 a petition was organised and a submission to Wandsworth Council was made in an attempt to have the pub registered as an Asset of Community Value. Wandsworth Council are due to decide on the listing on 21 March.

Several of London's borough councils have taken a proactive approach to protecting local pubs.

Lewisham Council adopted its Core Strategy document in June 2011, which advocates growing the local economy through "protecting and enhancing...providers of sustainable local shopping facilities and services to continue to support basic community needs." It was this policy (Core Strategic Objective 4), alongside the London Plan, which was quoted in their refusal of planning permission for The Catford Bridge Tavern.

Islington Council submitted their Development Management Policies document to the Planning Inspectorate in August 2012. In it they state that:

The council supports the retention of Public Houses, and opposes their redevelopment, demolition and Change of Use.

Applications for the Change of Use, redevelopment and/or demolition of a Public House must demonstrate that:

- i. the Public House has been vacant for a continuous period of 2 years or more and continuous marketing evidence has been provided for the vacant 2 year period to demonstrate there is no realistic prospect of the unit being used as a Public House in the foreseeable future;
- ii. the proposed alternative use will not detrimentally affect the vitality of the area and the character of the street scene;
- iii. the proposal does not constitute the loss of a service of particular value to the local community; and
- iv. significant features of historic or character value are retained.35

The Royal Borough of Kensington and Chelsea submitted two draft policies specific to pubs for examination in January 2013. These seek to resist the loss of pubs as well as protecting character and usage. The two draft policies state that:

The Council will resist the loss of Public Houses and other Drinking Establishments (Class A4) throughout the Borough; and Restaurants and Cafes (Class A3) and Financial and Professional Services (Class A2) outside of Higher Order Town Centres.

The Council will resist the change of use of any building where the current use contributes to the

<sup>34.</sup> www.lewisham.gov.uk/myservices/planning/policy/Documents/CoreStrategyAdoptedVersion.pdf

<sup>35.</sup> www.islington.gov.uk/publicrecords/library/Planning-and-building-control/Publicity/Public-consultation/2012-2013/ (2012-10-03)-Development-Management-Policies-Submission.pdf p. 79

character and significance of the surrounding area, and to its sense of place.<sup>36</sup>

Further afield, another draft policy was submitted in December by Cambridge City Council. This document sought to permit redevelopment only where:

- (a) The pub has been marketed for 12 months as a public house free of tie and restrictive covenant and for alternative local commercial or community facility, at a price agreed with the Council following an independent professional valuation (paid for by the developer) and there has been no interest in either the free- or lease-hold either as a public house, restaurant or other use falling within the 'A' use classes or as a community facility falling within 'D1' use class; and
- (b) All reasonable efforts have been made to preserve the facility (including all diversification options explored and evidence supplied to illustrate this) but it has been proven that it would not be economically viable to retain the building or site for its existing or any other 'A' or 'DI' class use; and
- (c) It has been otherwise demonstrated that the local community no longer needs the public house or any alternative 'A' or 'DI' class use and its loss would not damage the availability of local commercial or community facilities that provide for day-to-day needs in the local area.<sup>37</sup>

This draft policy has come under criticism from the British Beer and Pub Association, as it could result in the freeholder being forced to maintain an empty property for months. The BBPA also maintain that it goes against the more flexible approach to planning embodied by the National Planning Policy Framework. Cambridge City Council have however defended the policy as "providing protection to pubs being important community facilities while ensuring that redevelopment or change of use is possible subject to a set of criteria being met"<sup>38</sup>.

In addition to the planning policy of the boroughs, the London Plan specifies that "development proposals should protect and enhance facilities and services that meet the needs of particular groups and communities. Proposals involving loss of these facilities without adequate justification or provision for replacement should be resisted."

## **RECOMMENDATIONS**

The protection of London's pub heritage is not just a question of historical preservation: the best pubs are vital, vibrant centres for their communities. It is up to pub managers and borough councils to work together to ensure that these community hubs continue to serve their local areas.

- 1. Across London there are too few planning policies which adopt a robust stance in support of existing pubs, an omission which is contributing to the demise of the local. Planning policies which set out a clear inclination to retain pubs should be adopted London-wide.
- 2. In addition to this, councils should apply stringent criteria when considering change of use or redevelopment:

 $<sup>36. \</sup> http://uk.sitestat.com/rbkc/rbkc/s?idoc&ns\_type=pdf&ns\_url=http://uk.sitestat.com/rbkc/rbkc/s?idoc&ns\_type=pdf&ns\_url=http://uk.sitestat.com/rbkc/rbkc/s?idoc&ns\_type=pdf&ns\_url=http://www.rbkc.gov.uk/planningandconservation/planningpolicy/idoc.ashx?docid=a2d63cb4-f9de-4f57-a15a-74ad279a1a1c&version=-1$ 

<sup>37.</sup> www.cambridge.gov.uk/sites/www.cambridge.gov.uk/files/docs/protection-of-public-houses-ippg.pdf

<sup>38.</sup> www.morningadvertiser.co.uk/General-News/BBPA-questions-legality-of-Cambridge-City-Council-plans-to-protect-pubs

- Have all reasonable efforts have been made to preserve the facility?
- Will the proposed alternative use affect the character of the neighbourhood?
- Has it been demonstrated that the local community no longer needs the pub?
- Are significant historical or cultural features threatened?
- 3. The London Plan policy 3.1B should be amended to encourage all borough councils to implement these stricter criteria in order to protect the high street and local communities.
- 4. Borough councils should adopt a proactive approach to limiting the number of high street shops selling alcohol. In consultation with local residents and businesses, councils can implement a saturation zone licensing policy, whereby any application for a new licence within the zone (typically seen as saturated with existing licensed premises) can be rejected on receipt of reasonable representations from interested parties. The onus would be on the applicant to prove that their business would not contribute to the "cumulative impact" of multiple licensed premises leading to anti-social behaviour in the vicinity. With a shift of emphasis away from cheap off-licence alcohol, these saturation zones could embrace the sociable drinking model of the community pub.
- 5. Publicans should identify and exploit public service niches in their community in addition to the traditional hospitality offered by the trade. By establishing themselves not only as cultural and social lynchpins, but also as service providers (parcel collection, book swaps), local pubs are better situated to gain Asset of Community Value status. Borough councils in turn need to publicise the opportunity for pubs to apply for ACV status.
- 6. Further consideration needs to be given to the proposed minimum alcohol unit price. In addition to the potential health benefits,<sup>39</sup> the end of loss leader alcohol retailing in supermarkets would give pubs a more level playing field to instil the sociable drinking model in their local communities.

## **Acknowledgments**

Steve O'Connell would like to thank the following for their help in preparing this report:

Michael Bach
Cllr Liam Curran, London Borough of Lewisham
Dale Ingram, CAMRA London Region Pubs Protection Advisor
Theresa Matzat, The Catford Bridge Tavern
Rodger Molyneux, The Hope
Roger Warhurst, Capital Pubcheck

Information collated by Peter Gosling at the GLA

<sup>39.</sup> www.addictionjournal.org/press-releases/drop-in-alcohol-related-deaths-by-nearly-a-third-follows-minimum-alcohol-price-i



# **FEEDBACK**

Connect with us online and tell us what you thought about this paper.

Twitter: @Assembly\_Tories

Facebook: Facebook. com/GLAConservatives

Email: Assembly. Tories@gmail. com



LONDON ASSEMBLY
Greater London Authority
City Hall
The Queen's Walk
London SEI 2AA

## **VACANCY SURVEY OF A5s in CROYDON**

This Table indicates the level of vacancy for all A5 uses (food and drink) in the London Borough of Croydon

Address No	Address	Road	Postcode	Vacancy	Occupier	Usage
CMC	Address	Nodu	Posicode	Vacalicy	Occupiei	Usage
	Crown Hill	Church Street	CR0 1RZ	Occupied	Larry Flints Hustler Club	Night Club
					Rose & Crown (listed	
124		Church Street	CR0 1RF	Vacant	interior)	Public Hous
17	-21	George Street	CR0 1LA	Occupied	The George	Public Hou
18	-24	High Street	CRO 1YA	Occupied	Tiger Tiger	Wine Bar
18	-24	High Street	CRO 1YB	Occupied	Lloyds -The Milan Bar	Wine Bar
	-24	High Street	CR0 1YA	Occupied	Reflex Bar	Night Club
36		High Street	CRO 1YB	Occupied	Dice	Club & Bar
58	-60	High Street	CR0 1NA	Occupied	The Green Dragon	Public Hou
68		High Street	CR0 1NA	Vacant	Vacant	Shop
242		High Street	CR0 1NF	Occupied	The Crown & Pepper	Public Hou
282		High Street	CR0 1NQ	Occupied	Half and Half	Wine Bar
7	-11	High Street	CR0 1QA	Occupied	Yates's Wine Lodge	Public Hou
19	-21	High Street	CR0 1QB	Occupied	Roxbury	Night Club
39	-41	High Street	CR0 1QB	Occupied	The Spread Eagle	Public Hou
47		High Street	CR0 1QD	Occupied	The Ship	Public Hou
	-67	High Street	CR0 1QE	Vacant	Vacant	Wine Bar
39		Laud Street	CR0 1SX	Occupied	Bulls Head	Public Hou
5		Overton's Yard	CR0 1SL	Occupied	The Granaries	Night Club
4	(29-35 Park St)	Park Lane	CR0 1JA	Occupied	Slug & Lettuce	Public Hou
24		Park Street	CRO 1YE	Occupied	The Odd Shoe	Public Hou
48		Park Street	CR0 1YF	Vacant	Vacant	Public Hou
	-7	Park Street	CR0 1YD	Occupied	Bad Apple	Public Hou
	-48	Park Street	CR0 1JA	Vacant	Vacant	Public Hou
1		Sheldon Street	CR0 1SS	Occupied	The Royal Standard	Public Hou
	-30	St. George's Walk	CR0 1YJ	Occupied	Victoria Island	Public Hou
12		Station Road	CRO 2RB	Occupied	Gipsy Tavern	Wine Bar
	-4	Surrey Street	CR0 1RG	Occupied	Goose on the Market	Public Hou
	-25	Surrey Street	CR0 1RG	Occupied	Dog and Bull	Public Hou
62		Tamworth Road	CR0 1XW	Occupied	Tamworth Arms	Public Hou
	-23	West Street	CR0 1DG	Occupied	Surrey Cricketers	Public Hou
rict centres	1st Flr East Arcade	Whitgift Centre	CR0 1UZ	Occupied	Bishops Wine Bar	Wine Bar
	-154	Addington Road	CR2 8LB	Occupied	Sir Julian Huxley	Public Hou
	-210	Brighton Road	CR5 2NF	Occupied	Mango Bar	Wine Bar
908	-210	Brighton Road	CR8 2LN	Occupied	The Rectory	Public Hou
68		Brigstock Road	CR7 7JA	Occupied	GMZ	Wine Bar
19		Brigstock Road	CR7 7JG	Occupied	Railway Telegraph	Public Hou
	5-6 Ambassador House	Brigstock Road	CR7 7JG	Occupied	The Flora Sandes	Public hou
	3 67 mindasaddor Frodse	Chipstead Valley	City 730	Occupica	The Hora Sanaes	T ablic floa
12	-16	Road	CR5 2RA	Occupied	The Pembroke	Public Hou
2		Church Road	SE19 2ET	Vacant	Vacant	Public Hou
96		Church Road	SE19 2EZ	Occupied	White Hart	Public Hou
2	-4	High Street	CR7 8LE	Occupied	The Prince George	Public Hou
61		High Street	CR7 8RY	Occupied	The Thomas Farley	Public Hou
5		High Street	CR8 2AF	Occupied	Elliotts	Wine Bar
7	-8	High Street	SE25 6EP	Occupied	The William Stanley	Public Hou
26		High Street	SE25 6HA	Occupied	The Albion	Public Hou
55		High Street	SE25 6EF	Vacant	Vacant	Public Hou
64		High Street	SE25 6EB	Occupied	Jolly Sailor	Public Hou
91		High Street	SE25 6EA	Vacant	Vacant	Public Hou
1327		London Road	SW16 4AU	Occupied	The Moon Under Water	Public Hou
1326		London Road	SW16 4DG	·	The Norbury Complex	Night Club/Enter
		Lower Addiscombe				
192	A - 5 Bingham Corner	Road	CR0 7AA	Occupied	Claret	Wine Bar
222		Lower Addiscombe	CDC CDC	000	The Diei Diei Liet	Takeaway
339		Road	CRO 6RG	Occupied	The Piri Piri Hut	Food
7		Purley Road	CR8 2HA	Occupied	Jolly Farmers	Public Hou

					l=	I=
	-9	Russell Parade	CR8 2LE	Occupied	The Foxley Hatch	Public House
32		Station Road	SE25 5AG	Occupied	The Cherry Tree	Public House
2		Westow Hill	SE19 1RX	Occupied	The Sparrowhawk	Wine Bar
42	-44	Westow Hill	SE19 1RX	Occupied	The Royal Albert	Public House
48		Westow Hill	SE19 1RX	Occupied	Numidie	Wine Bar
76		Westow Hill	SE19 1SE	Occupied	Patricks	Wine Bar
33		Westow Street	SE19 3RW	Occupied	The Postal Order	Public House
ocal Centres		110000	,,,,,,,,,,,,,,,,,,,,,,,,,,,,,,,,,,,,,,,			
296		London Road	CPO 2TG	Occupied	Broad Green Tavern	Public House
			CR0 2TG	Occupied		
352		Limpsfield Road	CR2 9EA	Vacant	Vacant	Site Only
1166		London Road	SW16 4DP	Occupied	Hackers	Wine Bar
158	& Car Park R/o	Wickham Road	CR0 8BF	Occupied	The Shirley Inn	Public House
26		Selsdon Road	CR2 6PB	Occupied	Stag & Hounds	Public House
13	-15	Selsdon Road	CR2 6PW	Vacant	Vacant	Public House
1		Croham Road	CR2 7PB	Occupied	Croham Arms	Public House
78		South End	CRO 1DP	Occupied	The Tree House	Public House
	R/o	London Road	CR7 6AW	Vacant	Club 791	Nightclub
	K/U					-
745		London Road	CR7 6AW	Occupied	The Horseshoe	Public House
759		London Road	CR7 6AW	Occupied	The Wheatsheaf	Public House
rades						
1		London Road	CR0 2RE	Occupied	Old Fox and Hounds	Public House
		Chipstead Valley				
318	-320	Road	CR5 3BE	Occupied	Smugglers Inn	Public House
482	- <del></del>	London Road	CRO 2SS	Occupied	Saints & Sinners	Public House
		EUNGON NOCC	UNU 233	Jecupieu	James & Jimers	i abiic House
И5		A al alia art 3 ///			A daliment VOII	I
		Addington Village			Addington Village Inn	
36		Road	CR0 5AQ	Occupied	PH	Public House
107		Addiscombe Road	CR0 6SG	Occupied	The Cricketers PH	Public House
41		Beulah Hill	SE19 3DS	Occupied	Beulah Spa PH	Public House
262		Beulah Hill	SE19 3HF	Occupied	Conquering Hero PH	Public House
111		Beulah Road	CR7 8JG	Occupied	Lord Napier PH	Public House
149		Bridle Road	CR0 8NG	Occupied	Goat PH	Public House
	Δ			· ·		
61	A	Brighton Road	CR2 6ED	Occupied	The Earl of Eldon PH	Public House
345		Brighton Road	CR2 6ER	Occupied	Purley Arms PH	Public House
132		Canterbury Road	CR0 3HD	Vacant	Vacant	Public House
81		Cherry Orchard Road	CRO 6BE	Occupied	The Glamorgan	Public House
112		Cherry Orchard Road	CRO 6BA	Occupied	Orchard PH	Public House
21		Clifton Road	SE25 6NJ	Occupied	Clifton Arms PH	Public House
				-	Tudor Rose PH	
270		Coulsdon Road	CR5 1EB	Occupied		Public House
	Forestdale Centre	Featherbed Lane	CRO 9AS	Occupied	Forestdale Arms PH	Public House
	A Wayside	Field Way	CR0 9DX	Occupied	Randalls Wayside PH	Public House
4		Fox Lane	CR3 5QX	Occupied	Fox Inn PH	Public House
7		Gloucester Road	CR0 2DH	Occupied	Drum & Monkey PH	Public House
221		Gloucester Road	CR0 2DW	Occupied	Two Brewers PH	Public House
62		Godstone Road	CR8 5AA	Occupied	Kenley Hotel PH	Public House
	-67	Harrington Road	SE25 4LX	Occupied	Albert Tavern	Public House
112		Headley Drive	CRO OQF	Occupied	Man on the Moon PH	Public House
		· ·	CRO OQF	-	Vacant	
		Holmesdale Road			LV AL ALLI	Public House
7				Vacant		B 1 12
32		Junction Road	CR2 6RB	Occupied	Crown & Sceptre PH	Public House
32 64	-65					Public House Public House
32 64	-65 -181	Junction Road	CR2 6RB	Occupied	Crown & Sceptre PH	
32 64	I.	Junction Road Leslie Park Road	CR2 6RB CR0 6TP	Occupied Occupied	Crown & Sceptre PH Builders Arms PH	Public House
32 64 179	I.	Junction Road Leslie Park Road London Road Lower Addiscombe	CR2 6RB CR0 6TP CR0 2RJ	Occupied Occupied Occupied	Crown & Sceptre PH Builders Arms PH Cartoon PH	Public House Public House
32 64	I.	Junction Road Leslie Park Road London Road Lower Addiscombe Road	CR2 6RB CR0 6TP	Occupied Occupied	Crown & Sceptre PH Builders Arms PH	Public House
32 64 179 129	I.	Junction Road Leslie Park Road London Road Lower Addiscombe Road Lower Addiscombe	CR2 6RB CR0 6TP CR0 2RJ CR0 6PU	Occupied Occupied Occupied Vacant	Crown & Sceptre PH Builders Arms PH Cartoon PH Vacant	Public House Public House Public House
32 64 179 129	-181	Junction Road Leslie Park Road London Road Lower Addiscombe Road Lower Addiscombe Road	CR2 6RB CR0 6TP CR0 2RJ CR0 6PU CR0 6AB	Occupied Occupied Occupied Vacant	Crown & Sceptre PH Builders Arms PH Cartoon PH  Vacant  Vacant	Public House Public House Public House Public House
32 64 179 129 62 21	I.	Junction Road Leslie Park Road London Road Lower Addiscombe Road Lower Addiscombe Road Norbury Road	CR2 6RB CR0 6TP CR0 2RJ CR0 6PU CR0 6AB CR7 8JP	Occupied Occupied Vacant Vacant Vacant	Crown & Sceptre PH Builders Arms PH Cartoon PH  Vacant  Vacant  Vacant	Public House Public House Public House Public House Public House
32 64 179 129	-181	Junction Road Leslie Park Road London Road Lower Addiscombe Road Lower Addiscombe Road	CR2 6RB CR0 6TP CR0 2RJ CR0 6PU CR0 6AB	Occupied Occupied Occupied Vacant	Crown & Sceptre PH Builders Arms PH Cartoon PH  Vacant  Vacant	Public House Public House Public House Public House
32 64 179 129 62 21	-181 -23	Junction Road Leslie Park Road London Road Lower Addiscombe Road Lower Addiscombe Road Norbury Road	CR2 6RB CR0 6TP CR0 2RJ CR0 6PU CR0 6AB CR7 8JP	Occupied Occupied Vacant Vacant Vacant	Crown & Sceptre PH Builders Arms PH Cartoon PH  Vacant  Vacant  Vacant	Public House Public House Public House Public House Public House
32 64 179 129 62 21 326	-181 -23	Junction Road Leslie Park Road London Road Lower Addiscombe Road Lower Addiscombe Road Norbury Road Old Lodge Lane	CR2 6RB CR0 6TP CR0 2RJ CR0 6PU CR0 6AB CR7 8JP CR8 5EU	Occupied Occupied Vacant Vacant Vacant Occupied Occupied	Crown & Sceptre PH Builders Arms PH Cartoon PH  Vacant  Vacant  Vacant  Wattenden Arms PH	Public House
32 64 179 129 62 21 326 116	-181 -23	Junction Road Leslie Park Road London Road Lower Addiscombe Road Lower Addiscombe Road Norbury Road Old Lodge Lane Orchard Way Osborne Road	CR2 6RB CR0 6TP CR0 2RJ CR0 6PU CR0 6AB CR7 8JP CR8 5EU CR0 7NN CR7 8PD	Occupied Occupied Vacant Vacant Vacant Occupied Occupied Vacant	Crown & Sceptre PH Builders Arms PH Cartoon PH  Vacant  Vacant  Vacant  Wattenden Arms PH Orchard PH Vacant	Public House
32 64 179 129 62 21 326 116 69	-181 -23	Junction Road Leslie Park Road London Road Lower Addiscombe Road Lower Addiscombe Road Norbury Road Old Lodge Lane Orchard Way Osborne Road Oval Road	CR2 6RB CR0 6TP CR0 2RJ CR0 6PU CR0 6AB CR7 8JP CR8 5EU CR0 7NN CR7 8PD CR0 6BR	Occupied Occupied Vacant Vacant Vacant Occupied Occupied Occupied Occupied Occupied Occupied Occupied	Crown & Sceptre PH Builders Arms PH Cartoon PH  Vacant  Vacant  Vacant  Wattenden Arms PH Orchard PH Vacant Oval Tavern PH	Public House
32 64 179 129 62 21 326 116 69 131	-181 -23	Junction Road Leslie Park Road London Road Lower Addiscombe Road Lower Addiscombe Road Norbury Road Old Lodge Lane Orchard Way Osborne Road Oval Road Parchmore Road	CR2 6RB CR0 6TP CR0 2RJ CR0 6PU CR0 6AB CR7 8JP CR8 5EU CR0 7NN CR7 8PD CR0 6BR CR7 8SH	Occupied Occupied Vacant Vacant Vacant Occupied Occupied Occupied Occupied Occupied Occupied Occupied Occupied	Crown & Sceptre PH Builders Arms PH Cartoon PH  Vacant  Vacant  Vacant  Wattenden Arms PH Orchard PH Vacant  Oval Tavern PH Welcome Inn PH	Public House
32 64 179 129 62 21 326 116 69 131 300	-181 -23	Junction Road Leslie Park Road London Road Lower Addiscombe Road Lower Addiscombe Road Norbury Road Old Lodge Lane Orchard Way Osborne Road Oval Road Parchmore Road Pawsons Road	CR2 6RB CR0 6TP CR0 2RJ CR0 6PU CR0 6AB CR7 8JP CR8 5EU CR0 7NN CR7 8PD CR0 6BR CR7 8SH CR0 2QD	Occupied Occupied Vacant Vacant Vacant Occupied Occupied Occupied Occupied Occupied Occupied Occupied Occupied Occupied	Crown & Sceptre PH Builders Arms PH Cartoon PH  Vacant  Vacant  Vacant  Wattenden Arms PH Orchard PH Vacant  Oval Tavern PH Welcome Inn PH Lion Inn PH	Public House
32 64 179 129 62 21 326 116 69 131 300 182	-181	Junction Road Leslie Park Road London Road Lower Addiscombe Road Lower Addiscombe Road Norbury Road Old Lodge Lane Orchard Way Osborne Road Oval Road Parchmore Road Pawsons Road Pawsons Road	CR2 6RB CR0 6TP CR0 2RJ CR0 6PU CR0 6AB CR7 8JP CR8 5EU CR0 7NN CR7 8PD CR0 6BR CR7 8SH CR0 2QD CR0 2QA	Occupied Occupied Vacant Vacant Vacant Occupied	Crown & Sceptre PH Builders Arms PH Cartoon PH  Vacant  Vacant  Vacant  Wattenden Arms PH Orchard PH Vacant  Oval Tavern PH Welcome Inn PH	Public House
32 64 179 129 62 21 326 116 69 131 300	-181	Junction Road Leslie Park Road London Road Lower Addiscombe Road Lower Addiscombe Road Norbury Road Old Lodge Lane Orchard Way Osborne Road Oval Road Parchmore Road Pawsons Road	CR2 6RB CR0 6TP CR0 2RJ CR0 6PU CR0 6AB CR7 8JP CR8 5EU CR0 7NN CR7 8PD CR0 6BR CR7 8SH CR0 2QD	Occupied Occupied Vacant Vacant Vacant Occupied Occupied Occupied Occupied Occupied Occupied Occupied Occupied Occupied	Crown & Sceptre PH Builders Arms PH Cartoon PH  Vacant  Vacant  Vacant  Wattenden Arms PH Orchard PH Vacant  Oval Tavern PH Welcome Inn PH Lion Inn PH	Public House
32 64 179 129 62 21 326 116 69 131 300 182	-181	Junction Road Leslie Park Road London Road Lower Addiscombe Road Lower Addiscombe Road Norbury Road Old Lodge Lane Orchard Way Osborne Road Oval Road Parchmore Road Pawsons Road Pawsons Road	CR2 6RB CR0 6TP CR0 2RJ CR0 6PU CR0 6AB CR7 8JP CR8 5EU CR0 7NN CR7 8PD CR0 6BR CR7 8SH CR0 2QD CR0 2QA	Occupied Occupied Vacant Vacant Vacant Occupied	Crown & Sceptre PH Builders Arms PH Cartoon PH  Vacant  Vacant  Vacant  Wattenden Arms PH Orchard PH Vacant  Oval Tavern PH Welcome Inn PH Lion Inn PH Pawsons Arms PH	Public House

224		Portland Road	SE25 4QB	Occupied	The Gold Coast	Public House
325		Purley Way	CR0 4NU	Occupied	Hare & Hounds PH	Public House
619	The Colonnades	Purley Way	CR0 4RJ	Occupied	Gipsy Moth 7 PH	Public House
1		Selhurst Road	SE25 5PP	Occupied	The White Horse PH	Public House
38		Selhurst Road	SE25 5QF	Vacant	Vacant	Public House
188		Selsdon Road	CR2 6PL	Occupied	The View	Public House
47		Shirley Road	CR0 7ER	Occupied	Cricketers PH	Public House
1		South End	CRO 1BE	Occupied	The Edge PH	Public House
73		South End	CR0 1BF	Occupied	Bar TXT	Wine Bar
20		South End	CR0 1DN	Vacant	Vacant	Wine Bar
34	-36	South End	CR0 1DP	Occupied	Skylark PH	Public House
42	A	South End	CR0 1DP	Vacant	Vacant	Wine Bar
101		Southbridge Road	CR0 1AJ	Vacant	Vacant	Public House
166		St. James's Road	CR0 2UZ	Vacant	Vacant	Public House
224		St. James's Road	CR0 2BW	Occupied	Windmill PH	Public House
2		Stafford Road	CR0 4NL	Occupied	The Waddon PH	Public House
144		Stanley Road	CR0 3QB	Occupied	Golden Lion PH	Public House
291	-293	Sydenham Road	CR0 2EL	Occupied	Bird in Hand PH	Public House
16		Sydenham Road	CR0 2EF	Occupied	Bedford Arms PH	Public House
107		Upper Shirley Road	CR0 5HF	Occupied	The Surprise PH	Public House
152		Upper Shirley Road	CR0 5HA	Occupied	The Sandrock PH	Public House
73	A	Waddon New Road	CR0 1XD	Occupied	Pitlake Arms PH	Public House
90		Waddon New Road	CRO 4JB	Occupied	Wandle Arms PH	Public House
					Ye Olde Clock Tower	
35		Whitehorse Road	CR0 2JG	Occupied	PH	Public House
28		Wickham Road	CR0 8BA	Occupied	Crown Inn PH	Public House
47		Woodside Green	SE25 5HQ	Occupied	Beehive PH	Public House
50	-52	Woodside Green	SE25 5EU	Occupied	Joiners Arms PH	Public House

#### PUBLIC HOUSE VIABILITY TEST

## **FOREWORD**

As campaigners on behalf of British pub-users, CAMRA sees the protection of public houses as one of its highest priorities. Many of the pubs which have called last orders for the final time in recent years would, in the right hands, have continued serving their local communities as well as providing a decent living for those running them.

The planning process, in most cases, affords the only publicly accessible forum for debate on the issues around applications to change the use of pubs. Viability is of course not the only factor to be considered in such cases but CAMRA believes it to be important enough to warrant the separate guidance presented here. It offers a standard, objective test which will assist planning decision makers to make fair, open and informed judgements on the question of viability.

The first edition of this guidance appeared in 2000, following extensive consultation with relevant professional bodies. It quickly established itself as an authoritative text and has been widely used both by local authority planners and by government inspectors.

This second edition builds on and refreshes the original and includes new and different case studies. CAMRA's hope is that it will gain even greater recognition as good practice, both in Government planning guidance and local planning policies.

## INTRODUCTION

"What right have local authorities to question decisions made by businesses about their own properties?"

These are the words of an outraged planning consultant to breweries and pub-owning companies, reacting incredulously on hearing that planning authorities were regarding the viability of pubs as a relevant issue when considering applications to change their use.

Some might think the consultant's question fair. However, the fact is that questions of viability are now an increasingly important factor in planning decisions, as evidenced by the case studies which appear later in the booklet.

## WHY IS VIABILITY SUCH AN ISSUE?

The British public house, one of our greatest institutions, is under threat as never before. An estimated 28 pubs close permanently every week and this rate shows no sign of slowing. Nor is this just a rural problem; our towns and cities are also losing pubs on a massive scale, especially away from the town centre drinking circuits (where a rash of new bars hardly makes up for the loss of traditional community pubs elsewhere).

In many cases, the owners of these threatened pubs are seeking to convert them to other uses. Sadly, such changes of use do not always require planning consent – for instance where the change is to a shop or a restaurant. However, conversions to dwelling houses (and a few other uses) do need permission.

In marshalling their arguments as to why change of use away from a pub should be allowed, applicants will very often claim that the pub is "not viable" i.e. that it is no longer a commercial proposition and that no licensee could reasonably be expected to make a living there. The applicants might claim that the area is over-pubbed, or that the premises are too small, or that the catchment area is not large enough and so on. The planning authority has to evaluate whether these claims that the business is inherently unviable are well founded or not. This guidance aims to help authorities to make those decision fairly and objectively.

#### **CASE STUDIES**

## Case One

The owners of a Shropshire freehouse wanted to convert it to a dwelling, claiming it was no longer a viable business. The Council refused their application because they considered it to be a valuable community asset (it being the only pub in the village); they also felt that the owners had not taken on board the possibilities for diversification e.g. upgrading the food offer, adding B&B, using space for a village shop or post office. At appeal, the Inspector noted that the small immediate population and lack of public transport were negative factors in terms of viability. However, the pub did have potential for extension and for capitalising on its position in a tourist area. He found that the pub was indeed a valued local facility and that it had not been clearly demonstrated that it could not become a viable business in the future. Its loss would therefore conflict with local and national policies on the retention of community facilities. (ref APP/L3245/A/13/2192177)

## **Case Two**

In a Hertfordshire town, the owner of a pub in a residential area close to the town centre wished to demolish it and build flats on the site. The Council refused because it had a policy to restrain the loss of pubs. The applicant claimed that the pub was not viable though, at appeal, the Inspector observed she had given no indication of what measures had been taken in response to falling profits nor had she submitted any audited figures to support her contention. Neither had the appellant tried to market the business as a going concern. The fact that town centre pubs were within an easy walking distance did not diminish the pub's community value. The Inspector concluded there was insufficient evidence to show that the pub was inherently unviable and the proposal therefore did not accord with development plan policies. (ref. APP/J1915/A/08/2091022)

#### Case Three

The pub in question was one of two in a sizeable Wiltshire village. It had been closed for a year when the applicant bought it with a view to converting it to a house. At appeal, the Inspector was unconvinced that the village could not support both pubs, especially given the nearby military presence. The contention that the pub had a history of poor trading was not echoed by residents, who claimed that it had been well-liked and well-used – the closure had less to do with trading problems than domestic family issues. The Inspector felt that the premises had the potential to be a successful business; it had not been proven that there was no prospect of a viable pub being reestablished. That being the case, the proposals conflicted with local planning policy on the retention of pubs. (ref. APP/T3915/A/07/2057816)

#### **CONCLUSIONS**

In each of these cases, the appellants introduced the issue of the non-viability of the pub as a major reason for justifying a change of use. In each case, also, the Inspector agreed that this was a relevant, indeed crucial, issue. None of the Inspectors was convinced that, in the right hands, the pubs concerned would not be viable commercial propositions. In reaching this conclusion, each Inspector was clearly of the view that an objective assessment could be made about the likely future viability of the pub (and the Inspector in case one made direct reference to this Test)

The Public House Viability Test, which follows, shares that view. It is intended to help all concerned in such cases – local authorities, public house owners, public house users and, indeed, Planning Inspectors, to subject arguments made about viability to rigorous scrutiny and testing against a set of well-accepted yardsticks.

The Viability Test does not seek to protect the continued existence of each and every pub in the land. Times and circumstances do change and some pubs will find themselves struggling to continue as a going concern. However, any arguments put forward to that effect must be exposed to reasonable analysis so that they may be properly understood and, where appropriate, assessed and questioned by those concerned.

It cannot be denied that the Test is easier to apply in rural than in urban areas; however the same principles are equally relevant for all pubs, especially given the need to maintain a range and choice of community facilities in towns and cities.

Finally, it is worth emphasising that, currently, the planning process is the only publicly accessible forum for debate about the future of individual public houses. If somebody wants to open a new public house, they must apply for planning permission (a process influenced by public consultation) and they must apply for a premises licence (again a process where public comment is heard).

Owners wishing to close a public house may do so immediately, without further reference to the planning authority. Only when they wish to convert the public house into another use might they have to embark upon the planning process, and it seems reasonable for this proposal to be keenly scrutinised on behalf of the general public. In such cases, the issue of viability can clearly be one of a number of possible determining factors.

The test will not stop all pubs closing, but it is a necessary and positive step forward which, we hope, will save many potentially successful pubs from closure and subsequent change of use. We hope the document will be widely used by all relevant professionals and be of help to planning committees and appeal inspectors throughout the UK.

Never have the words of poet Hillaire Belloc rung more true:

"When you have lost your inns, drown your empty selves, for you will have lost the last of England."

#### **PUBLIC HOUSE VIABILITY TEST**

Considerations when assessing continuing viability of a pub business when change of use is applied for.

The question to be addressed is:

"What could this business achieve given a management dedicated to it, and with full discretion over stocking policy and type of operation?"

#### **Assessing Trade Potential**

#### 1. <u>Local Trade</u>

What is the location of the pub? Village, suburban, urban, town centre, isolated country?

What is the catchment area of the pub?

How many adults live within a one mile radius?

In rural areas, how many adults live within a ten mile radius?

Are there any developments planned for the area? Industrial, residential, strategic projects?

Is there daytime working population?

#### 2 Visitor Potential

Is the pub in a well visited/popular location? Is it in a picturesque town or village, on a canal/river side, on a long distance footpath, or on a cycle route?

Does the pub appeal to those groups who regularly drive out to pubs?

Is tourism encouraged in this area?

Has the pub ever been included in any visitor or tourist guide?

Does the pub act as a focus for community activities? Sports teams, social groups, local societies, community meetings etc?

#### 3 <u>Competition</u>

In rural areas, how many pubs are there within a one mile radius and within a five mile radius?

In urban areas, how many pubs are there within reasonable walking distance?

Bearing in mind that people like a choice, does the pub, by its character, location, design, potentially cater for different groups of people from those of its nearest competitor(s)?

If no, could the pub be developed to cater for different groups?

#### 4 Flexibility of the Site

Does the pub/site have unused rooms or outbuildings that could be brought into use? Function rooms, store rooms etc.

Is the site large enough to allow for building extensions?

Have planning applications ever been submitted to extend/develop the pub building? If yes, when and what was the outcome?

If planning consent was not available for building work, is any adjoining land suitable for any other use? Camping facility etc.

Has the pub been well maintained?

#### 5 Parking

Is there access to appropriate numbers of car parking spaces?

If no, is there any scope for expansion?

#### 6 Public Transport

Is there a bus stop outside or near the pub and/or a rail station within easy walking distance?

How frequent is public transport in the area?

How reliable is the public transport in the area?

Has the pub made actual/potential customers aware of any public transport services available to/from it?

Are there taxi firms in the locality?

Has the pub entered any favourable agreements with a local taxi firm?

#### 7 Multiple Use

In the light of government guidance through the National Planning Policy Framework (see the Appendix) what is the extent of community facilities in the local area – is there a shop, post office, community centre etc?

If the pub is the sole remaining facility within the area, is there scope for the pub to combine its function with that of a shop, post office or other community use, bed & breakfast or self-catering – especially in tourist areas?

#### Partial Loss

(These questions come into play if the application seeks changes which would reduce the size of the pub or convert non-public areas, such as licensee accommodation, to other uses)

How would the proposals impact on the long-term financial health of the business? Would a smaller pub still be able to attract sufficient trade? Would the smaller size make it less attractive to customers e.g. because there were fewer facilities?

Would any loss of licensee accommodation make the pub less attractive to potential future publicans?

#### **Competition Case Studies**

Are there any successful pubs in neighbouring areas of similar population density?

What factors are contributing to their success?

#### The Business Past and Present

Having built up a picture of the business potential of the pub, it may be relevant to question why the pub is not thriving and why the owners are seeking change of use.

Is the business run by a tenant or a manager?

Does the pub management have local support?

Has the pub been managed well in the past? Is there any evidence to support this? Are trading figures available for the last four years and/or from previous management regimes?

Have there been recent efforts to ensure viability? e.g. has the pub opened regularly and at convenient hours?

Has the focus/theme of the pub changed recently?

Is the pub taking advantage of the income opportunities offered by serving food? How many times a day is food served? How many times a week? Are any catering facilities being optimised?

Has the rent/repair policy of the owner undermined the viability of the pub?

Are there any non-standard circumstances relating to local authority business/rates/taxes?

Are there any possible unclaimed reliefs? e.g. where rate abatement is not granted automatically but has to be claimed.

#### The Sale

Where and how often has the pub been advertised for sale? Has it been advertised for at least 12 months? In particular, has the sale been placed with specialist licensed trade and/or local agents?

Has the pub been offered for sale as a going concern?

Has the pub been offered at a realistic competitive price? (Information to enable this to be analysed can be obtained from The Publican and Morning Advertiser newspapers and from Fleurets, specialist Chartered Surveyors)

If yes, how many offers have been received?

Have any valuations been carried out?

Has the pub been closed for any length of time?

Does the sale price of the pub, as a business, reflect its recent trading?

#### **APPENDIX**

National government planning guidance was, until recently, contained in various Planning Policy Statements which between them ran to over 1000 pages. They were replaced in March 2012 by the National Planning Policy Framework (NPPF) which comprises just 52 pages of mostly high-level guidance. Local Planning Authorities (LPAs) have until 27 March 2013 to put in place up-to-date Local Plans which are consistent with the broad national policies. After that, NPPF policies will take precedence where there is any conflict with Local Plans and will always be a material consideration in planning decisions.

NPPF Paragraph 70 is especially relevant to planning applications which concern pubs. It requires LPAs to "plan positively for the provision and use of shared space, community facilities (such as local shops, meeting places, sports venues, cultural buildings, **public houses** and places of worship) and other local services to enhance the sustainability of communities and residential environments." It goes on to say that LPAs must "guard against unnecessary loss of valued facilities where this would reduce the community's ability to meet its day-to-day needs" and "ensure that established facilities and services....are retained for the benefit of the community". Note that this policy applies to pubs in all communities, not just rural ones.

Paragraph 7 states that the planning system should create "accessible local services that reflect the community's needs" while paragraph 17 requires planning to "deliver community and cultural facilities and services to meet local needs"

Paragraph 28 promotes "the retention and development of local services and community facilities in villages, such as local shops, meeting places, sports venues, cultural buildings, **public houses** and places of worship"

Paragraph 23 recognises "town centres as the heart of their communities" and instructs LPAs to pursue policies to support their viability and vitality.

(PHVT Version 3 – PA, 31/3/14)

# **KEEPING LOCAL**

# HOW TO SAVE LONDON'S PUBS AS COMMUNITY RESOURCES



## **CONTENTS**

Introduction	1
The current situation	1
Factors behind closure	5
Case: The Catford Bridge Tavern	7
The concept of Community Hub	8
Case: The Hope, Carshalton	10
Strategies for survival	- 11
Case: The Castle, Battersea	- 11
Recommendations	13
Feedback	15

#### INTRODUCTION

The London pub is an institution. From the famous haunts of historical figures to quiet discoveries on side streets, these stalwarts of the British streetscape cater to a broad clientele with a diverse range of needs: quick drinks after work, a family lunch at the weekend, somewhere to while away an evening with friends.

Yet this institution is under threat: with closures nationally at 18 a week by the end of 2012<sup>1</sup>, nationwide the number of pubs has shrunk in the last thirty years from around 70,000 to nearer 50,000 and the situation in London reflects the national trend.<sup>2</sup> If London is a conglomeration of villages, what does it mean if fewer and fewer of these have their village pub?

This report seeks to explore the reasons for the rate of pub closures in the capital, why this is a trend that should be resisted and what can be done to stem the flow of closures.

#### THE CURRENT SITUATION

Brewers may like to promote the idea of a timeless tradition of hospitality, but in reality the industry has changed dramatically in the last few decades. The Supply of Beer (Tied Estate) Order of 1989 sought to break up the dominance of a handful of large breweries who not only supplied the beer but also owned the pubs themselves. Guest ales from rival brewers became a common feature, but more fundamentally the ownership of the pubs was shifted onto newly formed pub-owning companies or "pubcos". In 2009 these companies owned approximately 51% of all pubs in the UK <sup>3</sup>

With those breweries divested of their property portfolios now focused on marketing their products, the pubcos and independent pub owners have sought to maximise sales in what is an increasingly competitive leisure market. Smaller-scale breweries, who are permitted to run pubs, have responded in kind so that the industry as a whole is a far more professional operation than ever before. Catering and Hospitality Management courses are offered to staff and the pubs themselves have evolved to appeal to specific market areas. The pub today is rarely the cloistered male den of a few decades previously; it is archetypally a family-oriented business with as much emphasis on food as drink. <sup>4</sup>

In a 2012 report commissioned by CAMRA (the Campaign for Real Ale), the Institute for Public Policy Research identified the categories of on-licensed premises as follows:

- Town centre pubs, bars, and clubs
- Food-led pubs
- Local/community pubs
- Licensed accommodation
- Licensed restaurants
- Sports, social and members' clubs 5

 $I.\ http://www.telegraph.co.uk/foodanddrink/foodanddrinknews/9646395/Pub-closures-rise-due-to-beer-tax-campaigners-warn.html$ 

<sup>2.</sup> Muir, R. (2012) Pubs and Places, London: Institute for Public Policy Research p. 13

<sup>3.</sup> Muir p. 7

<sup>4.</sup> Pratten, J. D. (2003) The Changing Nature of the British Pub, British Food Journal, Vol. 105 lss: 4 p. 257


<sup>5.</sup> Muir p. 6


An earlier analysis by the sociologist J.D. Pratten had broken down the pub categories further into theme pubs, child-friendly pubs, sport pubs, specialist beer houses etc, but however they are categorised it is clear that the modern concept of the pub contains a multitude of variants. Yet despite this explosion of customer-oriented diversification, the figures show a marked downward trend: by 2010 pubs were closing nationally at the rate of 25 a week, with London and the North West being the worst hit.

The data below offsets closures, including conversions and demolitions, against reopenings and new build establishments to arrive at a net figure for each year. Putting these figures into context, in a period which has seen London's population grow from an estimated 7,364,100 8 to over 8,200,000 9, London has seen the demolition of 414 former pubs.

There have been many local fluctuations, but South East London has fared consistently badly, with a net annual loss of more than thirty pubs on three occasions. Lewisham has lost 36% of its pubs in the last decade with Evelyn and Telegraph Hill wards both losing over 70% of their pubs and Whitefoot ward losing all its pubs.<sup>10</sup>

#### Annual net gains/losses per CAMRA London region 2003-2012






<sup>6.</sup> Pratten pp. 257-8


<sup>7.</sup> www.beerandpub.com/news/pub-closures-running-at-25-per-week-new-national-and-regional-survey

<sup>8.</sup> http://www.londononline.co.uk/factfile/historical/

<sup>9.</sup> http://www.london.gov.uk/sites/default/files/Update%2018-2012%20Mid-Year%20Population%20Estimates%202011\_0.pdf

<sup>10.</sup> London Borough of Lewisham (2012) Pubs in Lewisham: an evidence base study p.27






Source: Capital Pubcheck on behalf of CAMRA Greater London Region

The vast majority of these losses are pubs which close in the course of the year and whose future remains uncertain at the time of Capital Pubcheck's annual survey on behalf of CAMRA Greater London Region. While some of these do reopen as pubs, the high number of demolitions and conversions to other uses renders a great many pub sites lost to the community as drinking establishments. Between 2003 and 2012 Capital Pubcheck recorded 897 changes of use for former pub sites. Approximately a third of these were conversions to cafes and restaurants, which in some cases could be seen to provide a similar shared community space to a pub. Indeed, it was noted when the 2005 amendments were made to the Town and Country Planning Use Classes Order that it was not clear exactly which category a gastro pub would belong to.<sup>11</sup> The data compiled by Capital Pubcheck however groups gastro pubs with pubs, and classes restaurants separately. Conversion to a restaurant, open only to diners, is a significant change from a pub's hospitality model, while conversion to residential, retail and professional services removes or radically alters shared community spaces, changing the tone of the high street.

#### Proportion of conversions from pubs to other uses in London 2003-2012



Source: Capital Pubcheck on behalf of CAMRA Greater London Region

<sup>11.</sup> www.legislation.gov.uk/uksi/2005/85/pdfs/uksiem\_20050085\_en.pdf

#### FACTORS BEHIND CLOSURE

#### Alcohol duty escalator

Maintaining the tax on beer and cider at a rate 2% above inflation, the alcohol tax escalator is seen by many in the brewing and hospitality industry as a pivotal factor in the pressure publicans are facing to stay afloat, as beer and cider become ever more expensive, relative to other goods. However, the Government has defended the escalator as a key element in debt reduction, estimated to raise over £100M over the next two years<sup>12</sup>, and Simon Clarke of the Fair Pint Campaign has argued that tax concessions should only be granted once assurances have been secured from breweries and pubcos that the benefits would be passed onto the consumer.<sup>13</sup>

#### Supermarket alcohol offers

In November 2012 the Home Office launched a consultation into a minimum price of 45p per unit for alcohol in England and Wales. This follows the introduction of a 50p minimum price in Scotland. That legislation has however been challenged by the European Commission, which argues that it is incompatible with EU law, while the Scotch Whisky Association and the European Spirits Organisation have also challenged the legality of the minimum price.<sup>14</sup>

The minimum price has been campaigned for by, amongst others, the hospitality industry, as a means not only of cracking down on binge drinking but also to curtail the sale of alcohol "loss leaders" in supermarkets. These items are sold at such a low price that they lose the supermarket money, but are seen as a way of enticing customers into the store, where they will spend money on other items. The price of beer sold in pubs has seen a 187 percentage point increase in the last 25 years, while off-trade prices have risen by just 52 percentage points.<sup>15</sup>

#### **Smoking ban**

It is hard to find convincing evidence that the ban is a prime cause of closures. Craven and Marlow are sceptical of the "fairly large empirical literature [reporting] that bans exert no adverse effects on owners" <sup>16</sup>, stating that "economic theory predicts that bans exert differential effects on businesses" <sup>17</sup>. The correlation between the introduction of the smoking ban in 2007 and the increase in closures since then is often cited but the onset of the global recession in 2008 allied to an ever-decreasing footfall on the high street means it is very difficult to extract ban-related closures as a discrete category.

Pub owners have certainly felt the economic impact of trying to provide smokers with comfortable surroundings that abide by the law, with the Association of Licensed Multiple Retailers stating that the ban has resulted in an average expenditure of £6,000 per member on outdoor facilities. The IPPR report Pubs and Places differentiates between pubs able to adapt using their outdoor space in this manner from "landlocked" pubs with no such adaptability, with the latter reporting a significant loss in trade. Nevertheless the report does state that "73% of licensees supported the ban staying in

<sup>12.</sup> www.morningadvertiser.co.uk/General-News/Treasury-says-removing-beer-duty-escalator-would-cost-105m

 $<sup>13. \ \</sup> www.this is money.co.uk/money/news/article-2247045/Beer-duty-escalator-punitive-tax-rises-deterring-drinkers-crippling-pubs-argues-Camra.html$ 

<sup>14.</sup> http://www.bbc.co.uk/news/uk-scotland-20526338

<sup>15.</sup> Muir p. 16

<sup>16.</sup> Craven, B. & Marlow, M. L. (2008) Economic Effects of Smoking Bans on Restaurants and Pubs, Economic Affairs December 2008; Oxford, Blackwell (Institute of Economic Affairs) p.59

<sup>17.</sup> Craven & Marlow p. 60

<sup>18.</sup> Muir p. 18

place and a quarter of pubs said they had even attracted new customers because of the ban." The anecdotal evidence from interviewing landlords and pub managers for this report is that the ban has had little impact in terms of numbers, bringing in significant new custom (ie people who avoided the smoky environment pre-ban) to offset any loss in smoking clientele.

#### **Economic downturn**

The second half of 2008 (one year after the introduction of the smoking ban) saw "the biggest drop-off in [pub] sales in the third quarter of the year for a decade"<sup>20</sup>, a decline underlined by the findings of a report by Mintel undertaken in 2009 which stated that "eating and drinking out are top of the list of leisure activities that consumers are planning to cut back on as a result of the recession"<sup>21</sup>. Figures published by the IPPR support the idea that a reduction in national spending power equates to a fall in pub turnover.<sup>22</sup>

#### **Decreased footfall**

The Portas Review, published in 2011, acknowledges both the impact of the recession and the general trend towards out-of-town and online shopping. Town centre sales were seen to have fallen from 50% of retail spending to 42.5% with "non-store" sales being the main beneficiary.<sup>23</sup> But it is not just the upsurge in e-commerce that threatens the high street: Portas reports that "out-of-town retail floorspace has risen by 30% whilst that in town has fallen by 14%"<sup>24</sup> The pub trade, dependent to a large extent on passing custom, feeds off footfall and our high streets simply do not see the volume of people they did in the past.

#### **Pubcos**

The economic factors above are not to be confused with "manufactured failure" where pubcos force pubs in their portfolio not to be profitable. The pubcos are in debt: Punch Taverns have conceded they face bankruptcy<sup>25</sup> and are currently trying to sell off 2,000 pubs from their portfolio. In order to facilitate a planning change of use for the property, and thus unlock its lucrative residential development potential, the pubcos try to recoup their losses through high wholesale pricing: "whilst the pubco is able to buy beer cheaply from the brewery, it can charge their pub landlords a price of their choosing. Consequently, the consumer is usually paying a significantly inflated price for a pint of beer, and tied pub landlords are being forced to sell beer at a loss. As a result of upward only rent reviews, and beer that has to be bought at inflated prices from the pubco, enormous pressure is being placed on many tied landlords who struggle to make a living. Huge numbers of landlords are simply being forced out of the market."<sup>26</sup>

If publicans hand their keys in, the pubco can claim the establishment is not a viable business (regardless of turnover) and can attempt to sell the property at a high price for conversion to residential use – thus liquidating their assets. One strategy frequently employed is initially only to convert the upper floors to residential use and to keep the ground floor as a pub. The pub is then at risk of losing its licence due to noise pollution complaints from the residents above, which could

<sup>19.</sup> Muir p. 18

<sup>20.</sup> Andrews D. & Turner, S. (2012) Is the pub still the hub? International Journal of Contemporary Hospitality Management, Vol. 24 Iss: 4 p 545

<sup>21.</sup> Mintel Pub visiting – UK – November 2009 quoted in Andrews & Turner p. 545

<sup>22.</sup> Muir p. 14

<sup>23.</sup> Portas, M. (2011) The Portas Review, Department for Business, Innovation and Skills p. 8

<sup>24.</sup> Portas p. 10

<sup>25.</sup> www.guardian.co.uk/business/2012/oct/24/punch-taverns-debt-crisis

<sup>26.</sup> http://www.fairpint.org.uk/assets/policybriefing.pdf

then lead to residential conversion of the ground floor.

#### **Conversion to retail**

Whereas borough councils can reject property development through the change of use planning procedure, the conversion to retail (from A4, public houses, to A1, retail) requires no change of class. It is thus much easier for a company to convert a pub into a retail outlet. Liam Fox MP, outlining a proposed pub-to-retail conversion in his Somerset constituency in a recent letter to the Secretary of State for Communities and Local Government, stated that "planning permission would be given to Tesco on the basis that it does not represent a change of use. Most people would see this as a fundamental change of purpose and feel the presumption in planning law is wrong".<sup>27</sup>

There are certainly occasions when a dilapidated pub can successfully be converted into a retail unit which benefits the community, acting as an "anchor" business, attracting footfall and providing key services. But too often the properties being targeted are thriving businesses in their own right and the loss to the community of the one is at least equal to the advantages of the other.

#### CASE: THE CATFORD BRIDGE TAVERN

Originally opened as The Railway Tavern, it was under the name The Copperfield that the pub went into serious decline. Rumours of drug trading and prostitution as well as stabbings on the premises meant that locals crossed the road to avoid it. In January 2012 The Copperfield was closed down.

Seeing the potential of a large period building in a good location, and having had success with similar pubs across south London, a firm called Antic took the premises over under a Tenancy of Will from the leaseholder, Punch Taverns. The advantage of the Tenancy of Will was the speed with which the agreement could be signed off and the pub was closed for just two months for refurbishment and kitchen installation. The disadvantage of this tenancy was that the leaseholder would be obliged to give Antic just 24 hours' notice should they want them to vacate the premises.

The pub reopened as The Catford Bridge Tavern on 1 March 2012 and by the summer trade was brisk with a clientele comprised mostly of regular visitors. It quickly established a reputation for its food as well as its range of beer and came to be seen as a hub for the community with a weekly quiz night and function room.

In November 2012, the freeholder cancelled the lease with Punch Taverns, ending Antic's agreement with them and forcing the pub to close. The new leaseholder was a national retailer and the intention was to convert the property into a mix of retail premises and residential use, for which the freeholder applied for planning permission.

The pub staff mobilised a campaign to save the pub with an online petition, flyers and t-shirts printed. The council received 600 objections to the plans and on 23 November they refused permission to develop the site citing amongst other reasons that "the loss of a public house and the creation of a retail unit would have a negative impact on the viability and vitality of Catford town

<sup>27.</sup> http://www.thetimes.co.uk/tto/news/politics/article369025 I.ece

centre" contrary to Lewisham's Core Strategy Strategic Objective 4. Also cited were Policies 4. I and 4.8 of the London Plan and paragraph 152 of the National Planning Policy Framework. The pub was also locally listed by the council and was the subject of an Article 4 Direction prohibiting conversion from its current Class A4 (public house) usage to A1 (shops), A2 (financial and professional services), or A3 (restaurants and cafes).

With the options for the site restricted to housing a pub or remaining empty, The Catford Bridge Tavern reopened on 7 December 2012 with the national retailer retaining the leasehold. They currently employ 18 people.

#### THE CONCEPT OF COMMUNITY HUB

As outlined above, the modern pub can be oriented towards fine-dining, family entertainment, sports viewing, micro-brewing and many other fields. This multi-faceted existence can make it difficult to ascertain its function as a community hub. What are the key factors that result in a pub's central position in the social fabric of its community?

#### **Community cohesion**

One of the recurring responses to the closure of the Catford Bridge Tavern was its clientele bemoaning the loss of their (in many cases relatively new) circle of friends. Despite having only been open for eight months, a powerful sense of belonging to a distinct community unit had been fostered by the pub, as evidenced by the strength of the support group mustered in the face of closure. The modern city is often seen as an alienating environment, lacking social interaction, and enterprises that encourage a sense of community should be encouraged. An IPPR poll conducted in 2012 found that 23% of pub goers had made new friends in their local pub in the previous six months and 19% considered that they had mixed with people "they would not normally mix with." 28

Pubs frequently have rooms for hire for local groups and charities to hold meetings in, and these rooms are often the only example of such spaces in a community. Public events for local causes are also often hosted by pubs and Punch Taverns recently estimated that their pubs raise an average of £3,369 a year for charity.<sup>29</sup>

#### Sociable drinking model

The social impact of the community-minded pub also extends beyond its walls: a pub where young people can congregate safely as part of a community impacts on incidences of anti-social drinking in public places. The Government's Champion for Active Safer Communities, Baroness Newlove, has said that she wants to see "responsible drinking, so we can rid our streets of drunken violence and intimidation. We need direct, effective action on the ground to make a difference, and make 'sociable drinking' the acceptable norm." Sociable drinking is at the heart of the pub-as-community-hub concept.

#### **Economic impact**

In 2008 the pub industry nationwide was estimated to provide around 350,000 full- and part-time jobs<sup>31</sup>, or an average of six people per establishment. Pubs with kitchens frequently employ three

<sup>28.</sup> Muir p. 32

<sup>29.</sup> Muir p. 37

<sup>30.</sup> https://www.gov.uk/government/news/new-I-million-fund-to-give-local-communities-the-tools-to-tackle-binge-and-underage-drinking

<sup>31.</sup> Muir p. 29

times that number. In addition to providing local employment, pubs can themselves act as "anchor" businesses, drawing retail units into an area. On a wider scale, real ale pubs support local and regional breweries to a far greater extent than supermarket trade, with regional breweries selling 76% of their products to pubs.<sup>32</sup>

#### **Public services**


In the absence of a local Post Office, library or other amenity, rural pubs often step into the breach. Indeed the Pub is the Hub organisation was set up specifically to assist rural pubs in meeting community needs. City pubs have followed suit to a certain extent with book swaps and by joining the Useyourlocal parcel-to-pub scheme. This allows locals to collect parcels from their pub if they're not at home, rather than having to make the journey to a collection centre.

#### **Cultural value**

As any owner who has considered changing the pub's established name will have discovered, a pub can be as much a historical artefact as a thriving business. Name changes are often seen as a betrayal of cultural heritage, and the buildings, furniture and fixtures can provide a link back through centuries of community life. Old staging-posts are commemorated in the large number of bus stops named for nearby pubs, and even entire London districts (Angel, Manor House) take their name from inns. Pubs are often local landmarks and can impart a very real sense of belonging to an area.

Clearly a community that in part defines itself by proximity to one pub will be adversely affected by that pub's closure, economically, socially and culturally, and there are many such communities in London. But alongside this are urban areas served by several pubs and bars, and even here, where the concept of the single local pub doesn't apply, the sense of community cohesion provided by these establishments is very strong: Crystal Palace in South East London has at its heart a triangle of streets with a high density of retail and hospitality outlets. For the purposes of this survey, all establishments with a separate drinks area, whether pubs, bars or restaurants, were listed, and local residents were asked which they frequented and why.

The close proximity of a range of different establishments is reflected in the fact that 64% of respondents visited different pubs depending on the occasion. Only 25% of those asked considered themselves to have a "local".



\*the majority of respondents in the "other" category regularly visited several different pubs, not all of them in the Crystal Palace area.

<sup>32.</sup> Muir p. 30

When asked which establishment they would be most likely to visit purely for a drink, the largest single group (44%) opted for a real ale pub noted for its beer festival and live music. The second most popular pub in the survey also serves a range of ales and regional ciders. The two key factors were the quality of the drinks served and the atmosphere of the pub, with the sense of being a recognised member of the community contributing strongly to the latter:

"Landlord recognises me! Other places can be friendly or not friendly - but Rick is the only person who greets me like I'm a regular, even if I haven't been for weeks. I like the range of beers too, but actually the welcome is the biggest reason."

This is supported by the fact that the top four categories in deciding on a place to visit were the drinks served, the atmosphere, the friendliness of the staff and the friendliness of the clientele.

When asked about the potential impact of losing a pub, a third of respondents said they would regret it, but could easily go to another pub nearby, in line with three quarters of those taking the survey considering themselves not to have one local. Yet undermining this "local-less" trend, more than half of all respondents felt that losing a pub would have an adverse affect both on community cohesion and their own individual social interaction. More than 10% said they would lose access to local services.

Indeed the overwhelming number of comments in the survey were related to how well pubs knitted the community together:

"Pubs are a long-standing part of British culture and its social life and when they close, a little bit of the life of an area vanishes."

"Pubs are one of the last places where a community of all ages and backgrounds can gather and connect. The Gastro-Wine Bar limits ages to the 20-30 something professionals."

"Having discovered a great local pub I see the importance pubs have to a community. A place for friends to meet or go for a peaceful drink."

"Pubs in Crystal Palace are the life blood that keep the community together and supported."

Even in an area with a wide choice of drinking establishments, the notion of the pub as community hub, in social if not economic terms, is undiluted. It was this strength of community feeling that led the regulars of one pub in Carshalton to go to extraordinary lengths to ensure their local remained open:

## CASE: THE HOPE, CARSHALTON

With buildings dating back to 1850, a pub has occupied the site since 1870.

By the late 1990s the pub was underused and served a limited range of lager. Having ceased trading for eight months, it was eventually reopened by a holding company on behalf of Punch Taverns as a means of keeping it from falling into disrepair, trading at a low level until someone new could take the lease.

The staff identified a gap in the market in Carshalton for a real ale specialist pub. The holding company however were not keen, as real ale represents more work than keg beers and lagers. Supplies from the holding company were erratic, but word of mouth built up trade and the business was growing when it was discovered that an enquiry had been registered with the council concerning planning for permission

for conversion to flats and a restaurant: Punch Taverns' sizeable debt meant they were keen to sell the property and had opened negotiations with the people submitting the planning enquiry.

The staff and regulars of the pub came up with the idea of buying the pub themselves and a deal was struck whereby if they could come up with the required £75,000, Punch would be happy to offer them the lease, rather than face the uncertainty of a planning application. The £75,000 was duly raised by the pub staff and clientele and in May 2010 the newly formed company entered into a 20 year lease from Punch Taverns free of tie. The terms of the lease mean they are not obliged to buy any stock from Punch. In total the cost of taking over the pub was nearer £108,000, taking into account expenditure such as stock, security deposits, VAT, legal fees etc. The pub has since established a niche for itself in the local economy as a real ale specialist with no music, no TV and no quiz nights.

Punch Taverns originally agreed a sale price but after five months there was a change of personnel at Punch and the pub was informed that they wanted to raise the price by 40%. With a rent review due in five years, The Hope has the intention of owning their own freehold by 2015. The investors currently number 32 and each has a 5p dividend in every pound for the first two years.

#### STRATEGIES FOR SURVIVAL

The Community Right to Bid was introduced in September 2012 and offers communities the chance to bid to buy local assets such as pubs or libraries, should they be put up for sale. In order for the Right to Bid to apply, the resource must be on the list of 'assets of community value'. When an asset is put on the market, the community then has six months to prepare a bid.<sup>33</sup>

It is onto this register of assets of community value that campaigners in Battersea are hoping retrospectively to put their pub, which was forced to close last year:

# CASE: THE CASTLE, BATTERSEA

Originally built in the 17th Century, the current building was designed by William Ingram, Son and Archer in 1964 and opened in 1965. The pub is located in the Battersea Square Conservation Area.

The property was bought in August 2011 by developers Languard Investments, who have bought and redeveloped a number of pubs in Wandsworth, and a planning application was submitted in February 2012. The application was for the demolition of the site and the construction of a five-storey residential building with no pub. This was withdrawn by Languard before making further applications in July and August of that year. These applications covered the demolition of the existing site and the construction of a five-storey building with a new pub on the ground floor.

A Defend The Castle campaign group was set up and many objections were made on a number of points by local residents, the Assembly Member and the local MP - one of the key objections being that The Castle was regarded as a community hub. As a vibrant, viable business with a large garden (in an area offering limited outside space), the pub was a focal point for community activities and the MP Jane Ellison stated that "had The Castle not been sold before [the Localism Bill] came into effect, I would have sought to list it as a community asset".

<sup>33.</sup> http://mycommunityrights.org.uk/community-right-to-bid/

In September 2012 the applications were rejected and in October further applications were put forward by Languard Investments for a smaller building with a pub on the ground floor. Wandsworth Council were not minded at this time to include pubs on their list of community assets, for which the Assets of Community Value Regulations (England) 2012 made provision, and in December the new applications were conditionally approved. The pub ceased trading on 31 December 2012.

The local campaign remained active and in early 2013 a petition was organised and a submission to Wandsworth Council was made in an attempt to have the pub registered as an Asset of Community Value. Wandsworth Council are due to decide on the listing on 21 March.

Several of London's borough councils have taken a proactive approach to protecting local pubs.

Lewisham Council adopted its Core Strategy document in June 2011, which advocates growing the local economy through "protecting and enhancing...providers of sustainable local shopping facilities and services to continue to support basic community needs." It was this policy (Core Strategic Objective 4), alongside the London Plan, which was quoted in their refusal of planning permission for The Catford Bridge Tavern.

Islington Council submitted their Development Management Policies document to the Planning Inspectorate in August 2012. In it they state that:

The council supports the retention of Public Houses, and opposes their redevelopment, demolition and Change of Use.

Applications for the Change of Use, redevelopment and/or demolition of a Public House must demonstrate that:

- i. the Public House has been vacant for a continuous period of 2 years or more and continuous marketing evidence has been provided for the vacant 2 year period to demonstrate there is no realistic prospect of the unit being used as a Public House in the foreseeable future;
- ii. the proposed alternative use will not detrimentally affect the vitality of the area and the character of the street scene;
- iii. the proposal does not constitute the loss of a service of particular value to the local community; and
- iv. significant features of historic or character value are retained.35

The Royal Borough of Kensington and Chelsea submitted two draft policies specific to pubs for examination in January 2013. These seek to resist the loss of pubs as well as protecting character and usage. The two draft policies state that:

The Council will resist the loss of Public Houses and other Drinking Establishments (Class A4) throughout the Borough; and Restaurants and Cafes (Class A3) and Financial and Professional Services (Class A2) outside of Higher Order Town Centres.

The Council will resist the change of use of any building where the current use contributes to the

<sup>34.</sup> www.lewisham.gov.uk/myservices/planning/policy/Documents/CoreStrategyAdoptedVersion.pdf

<sup>35.</sup> www.islington.gov.uk/publicrecords/library/Planning-and-building-control/Publicity/Public-consultation/2012-2013/ (2012-10-03)-Development-Management-Policies-Submission.pdf p. 79

character and significance of the surrounding area, and to its sense of place.<sup>36</sup>

Further afield, another draft policy was submitted in December by Cambridge City Council. This document sought to permit redevelopment only where:

- (a) The pub has been marketed for 12 months as a public house free of tie and restrictive covenant and for alternative local commercial or community facility, at a price agreed with the Council following an independent professional valuation (paid for by the developer) and there has been no interest in either the free- or lease-hold either as a public house, restaurant or other use falling within the 'A' use classes or as a community facility falling within 'D1' use class; and
- (b) All reasonable efforts have been made to preserve the facility (including all diversification options explored and evidence supplied to illustrate this) but it has been proven that it would not be economically viable to retain the building or site for its existing or any other 'A' or 'DI' class use; and
- (c) It has been otherwise demonstrated that the local community no longer needs the public house or any alternative 'A' or 'DI' class use and its loss would not damage the availability of local commercial or community facilities that provide for day-to-day needs in the local area.<sup>37</sup>

This draft policy has come under criticism from the British Beer and Pub Association, as it could result in the freeholder being forced to maintain an empty property for months. The BBPA also maintain that it goes against the more flexible approach to planning embodied by the National Planning Policy Framework. Cambridge City Council have however defended the policy as "providing protection to pubs being important community facilities while ensuring that redevelopment or change of use is possible subject to a set of criteria being met"<sup>38</sup>.

In addition to the planning policy of the boroughs, the London Plan specifies that "development proposals should protect and enhance facilities and services that meet the needs of particular groups and communities. Proposals involving loss of these facilities without adequate justification or provision for replacement should be resisted."

#### **RECOMMENDATIONS**

The protection of London's pub heritage is not just a question of historical preservation: the best pubs are vital, vibrant centres for their communities. It is up to pub managers and borough councils to work together to ensure that these community hubs continue to serve their local areas.

- 1. Across London there are too few planning policies which adopt a robust stance in support of existing pubs, an omission which is contributing to the demise of the local. Planning policies which set out a clear inclination to retain pubs should be adopted London-wide.
- 2. In addition to this, councils should apply stringent criteria when considering change of use or redevelopment:

 $<sup>36. \</sup> http://uk.sitestat.com/rbkc/rbkc/s?idoc&ns\_type=pdf&ns\_url=http://uk.sitestat.com/rbkc/rbkc/s?idoc&ns\_type=pdf&ns\_url=http://uk.sitestat.com/rbkc/rbkc/s?idoc&ns\_type=pdf&ns\_url=http://www.rbkc.gov.uk/planningandconservation/planningpolicy/idoc.ashx?docid=a2d63cb4-f9de-4f57-a15a-74ad279a1a1c&version=-1$ 

<sup>37.</sup> www.cambridge.gov.uk/sites/www.cambridge.gov.uk/files/docs/protection-of-public-houses-ippg.pdf

<sup>38.</sup> www.morningadvertiser.co.uk/General-News/BBPA-questions-legality-of-Cambridge-City-Council-plans-to-protect-pubs

- Have all reasonable efforts have been made to preserve the facility?
- Will the proposed alternative use affect the character of the neighbourhood?
- Has it been demonstrated that the local community no longer needs the pub?
- Are significant historical or cultural features threatened?
- 3. The London Plan policy 3.1B should be amended to encourage all borough councils to implement these stricter criteria in order to protect the high street and local communities.
- 4. Borough councils should adopt a proactive approach to limiting the number of high street shops selling alcohol. In consultation with local residents and businesses, councils can implement a saturation zone licensing policy, whereby any application for a new licence within the zone (typically seen as saturated with existing licensed premises) can be rejected on receipt of reasonable representations from interested parties. The onus would be on the applicant to prove that their business would not contribute to the "cumulative impact" of multiple licensed premises leading to anti-social behaviour in the vicinity. With a shift of emphasis away from cheap off-licence alcohol, these saturation zones could embrace the sociable drinking model of the community pub.
- 5. Publicans should identify and exploit public service niches in their community in addition to the traditional hospitality offered by the trade. By establishing themselves not only as cultural and social lynchpins, but also as service providers (parcel collection, book swaps), local pubs are better situated to gain Asset of Community Value status. Borough councils in turn need to publicise the opportunity for pubs to apply for ACV status.
- 6. Further consideration needs to be given to the proposed minimum alcohol unit price. In addition to the potential health benefits,<sup>39</sup> the end of loss leader alcohol retailing in supermarkets would give pubs a more level playing field to instil the sociable drinking model in their local communities.

#### **Acknowledgments**

Steve O'Connell would like to thank the following for their help in preparing this report:

Michael Bach
Cllr Liam Curran, London Borough of Lewisham
Dale Ingram, CAMRA London Region Pubs Protection Advisor
Theresa Matzat, The Catford Bridge Tavern
Rodger Molyneux, The Hope
Roger Warhurst, Capital Pubcheck

Information collated by Peter Gosling at the GLA

<sup>39.</sup> www.addictionjournal.org/press-releases/drop-in-alcohol-related-deaths-by-nearly-a-third-follows-minimum-alcohol-price-i



# **FEEDBACK**

Connect with us online and tell us what you thought about this paper.

Twitter: @Assembly\_Tories

Facebook: Facebook. com/GLAConservatives

Email: Assembly. Tories@gmail. com



LONDON ASSEMBLY
Greater London Authority
City Hall
The Queen's Walk
London SEI 2AA



**REPORT** 

# PUBS AND PLACES

THE SOCIAL VALUE OF COMMUNITY PUBS

Rick Muir

January 2012 Second edition © IPPR 2012

Institute for Public Policy Research

# PUBS AND PLACES

The social value of community pubs

Rick Muir Second edition, 2012

#### ABOUT THE AUTHOR

Rick Muir is associate director for public service reform at IPPR.

#### **ACKNOWLEDGMENTS**

IPPR would like to thank the Campaign for Real Ale (CAMRA) for their generous support of this project.

The author would like to thank all those who contributed to his thinking during the course of the research, in particular Guy Lodge, Mike Benner, Jonathan Mail, Michael Kenny, Gill Gibson, Ruth Sheldon, Naomi Jones, Matthew Lockwood, Tony Dolphin, Karl Hallam, John Pritchard, John Grogan and Greg Mulholland. Thanks are due to my IPPR colleague Jonathan Clifton, who wrote chapter 4 for this revised second edition.

I also wish to thank you to all those pub regulars and licensees who took the time to talk to me during the course of the research.

Any omissions and errors remain the author's, and the report's analysis and recommendations do not necessarily represent the views of the project's supporters.

#### **ABOUT IPPR**

IPPR, the Institute for Public Policy Research, is the UK's leading progressive thinktank. We produce rigorous research and innovative policy ideas for a fair, democratic and sustainable world.

We are open and independent in how we work, and with offices in London and the North of England, IPPR spans a full range of local and national policy debates. Our international partnerships extend IPPR's influence and reputation across the world.

IPPR
4th Floor
14 Buckingham Street
London WC2N 6DF
T: +44 (0)20 7470 6100
E: info@ippr.org
www.ippr.org

Registered charity no. 800065

January 2012. © 2012

Second edition, 2012, First published March 2009.

The contents and opinions expressed in this paper are those of the author only.

# CONTENTS

Executive summary	
An audit of Britain's community pubs	1
Why do pubs matter?	1
Time for change	
Recommendations	3
1. Introduction	4
1.1 What is a community pub?	5
1.2 The changing composition of the pub trade	
1.3 IPPR's research	
2. Last chance saloon?	10
2.1 Pub closures	
2.2 The geography of pub closures	
2.3 Explaining rising pub closures	
2.4 Summary	
3. Why pubs matter	
3.1 Social networks	
3.2 Economic impact	
3.3 Crime and disorder	
3.4 Community cohesion	
3.5 Community and civic participation	36
3.6 Public services	37
3.7 Cultural value	40
3.8 Summary	43

4.	Measuring the social value of community pubs	44
	4.1 About SROI	44
	4.2 Stage 1: Map the impact of the pub	45
	4.3 Stage 2: Check for double counting, deadweight, marginal outcomes, and drop-off	47
	4.4 Stage 3: Identify indicators	49
	4.5 Stage 4: Putting a value on the outcomes	49
	4.6 Limitations	53
	4.7 Case studies	53
	4.8 Summary	56
5.	Time for change	57
	5.1 The case for change	57
	5.2 Recommendations	58
	5.3 Summary	63
6.	Conclusion	64
Re	eferences	65
Αŗ	ppendix A: Interviews	67
Αŗ	ppendix B: Focus groups	68
Ar	ppendix C: Social value of pubs case studies	69

#### **EXECUTIVE SUMMARY**

Community pubs are one of Britain's oldest and most popular social institutions. However, they are currently under pressure, with 16 pubs closing every week. This report assesses the social value of community pubs, showing why pubs matter, and why we should be concerned about the current state of the pub trade.

#### An audit of Britain's community pubs

The audit of community pubs in this report shows that their numbers have been falling gradually for decades, but that closure rates have accelerated in recent years. Why are so many pubs closing? A number of connected factors have played a role.

- Alcohol consumption tends to rise and fall with economic prosperity and the downturn in the economy has affected pub incomes.
- Many of the old industrial and village communities surrounding local pubs have changed out of all recognition, reducing the number of devoted pub regulars in some areas.
- Tastes and lifestyles have changed, with more people drinking wine and fewer people drinking beer, the mainstay of most pub income. The pub has faced competition from alternative leisure pursuits, such as the restaurant and the cinema. There has also been a significant rise in the number of people drinking at home, rather than in pubs and bars.
- Beer prices have gone up in pubs and bars much faster than in shops and supermarkets. Supermarket discounts are thought to be one of the major factors in falling pub incomes.
- Pub operators have faced rising costs as beer prices have increased and major legislative changes have imposed significant additional costs.
- There is evidence that tenants of some of the large pub companies are finding it hard to compete because of the higher prices they are paying for their tied beer. There is a lack of transparency in the way some pub companies calculate their rents.

#### Why do pubs matter?

Pubs are more than just private businesses selling alcohol. Many pubs also play an important role at the heart of their local communities.

 Pubs provide a meeting place where social networks are strengthened and extended: the pub scored the highest of any

- location in our survey asking people where they get together with others in their neighbourhood.
- Pubs inject an average of £80,000 into their local economy each year. Pubs add more value to local economies than beer sold through shops and supermarkets, simply because they generate more jobs. Beer sold through pubs also generates more funding for the public purse than beer sold through the 'off trade'.
- While alcohol is linked to problems around crime and disorder, very little of this comes from community pubs serving residential areas.
- Pubs are perceived by people to be the most important social institution for promoting interactions between people from different walks of life.
- Pubs host a wide variety of community-oriented events and activities that add considerably to local civic life.
- Many community pubs are becoming hosts for a range of important public services, including post offices and general stores, and providing broadband internet access.
- Community pubs, or at least pubs with certain characteristics, also have a cultural as well as a practical community value. This is because pubs are felt to offer things such as tradition and authenticity that are becoming rarer in a world transformed by global commercial pressures.
- This report uses a 'social return on investment' methodology to measure the wider social value generated by a sample of community pubs, and finds that this ranges from around £20,000 to £120,000 per pub.

#### Time for change

The current policy framework regarding community pubs contains three major flaws.

- It is too indiscriminate: all licensed premises have to carry the burden of new regulations and increased taxation, but the smaller community pubs that cause so few problems are those least able to take on these additional costs. We need a more nuanced approach that targets the problem drinking places, and rewards and incentivises pubs that play a positive role in their local communities.
- It is counter-productive, particularly in terms of tackling crime and disorder: by making beer in pubs more expensive while beer in shops and supermarkets gets relatively cheaper, policy is drawing people out of the regulated and supervised drinking environment of the pub.
- Policy fails to recognise that very many pubs are more than just businesses and perform important community functions which if lost can have a serious impact on the quality of local community life.

#### Recommendations

To provide greater support to the majority of well-run community pubs, IPPR makes the following recommendations:

- Business rate relief for 'centres of community': where pubs act as local community hubs they should be granted 50 per cent business rate relief. We have produced a method for measuring the social impact of a community pub which could be used to determine which pubs should qualify.
- Eligibility for third sector finance: some pubs could apply to become community interest companies and apply for third sector grants and loans to develop the community-oriented side of their business.
- Reform of planning law: to provide greater protection for community pubs. In particular the government should close the loophole in the law that allows pubs to be demolished without planning permission.
- Buying pubs: greater support for existing tenants to buy their pub.
- A minimum price for a unit of alcohol: to prevent irresponsible promotions and close the gap between the 'on' and the 'off' trades, a minimum price per unit of alcohol should be introduced.
- The relationship between the large pub companies and their tenants: this relationship needs to be rebalanced. Pub companies with more than 500 pubs offering commercial FRI leases over a period of time to provide flexibility to lessees including a guest beer option and an option to become free of 'tie' accompanied by an open market rent review. There should be a single stronger and more comprehensive code of practice supported by an independently constituted adjudicator with the ability to provide redress to lessees where the code is breached.
- Diversification: pubs themselves need to diversify what they offer and keep pace with consumer tastes and demand.
- Training and development: the pub trade needs to develop a stronger culture of training and professional development.

There is no one magic bullet that will simultaneously solve the problems facing Britain's community pubs. However, taken as a whole, the package of measures recommended here should ensure that local pubs can continue to play a role in supporting community life for many generations to come.

#### 1. INTRODUCTION

There are few institutions so central to Britain's culture and way of life as the local public house. Try to imagine *Coronation Street* without the Rover's Return, *Emmerdale* without the Woolpack or *EastEnders* without the Queen Vic. Outside the home, the pub is the most popular place for British people of all ages and classes to relax and socialise.

And yet pubs are under pressure. Some of this pressure is economic in nature: many pubs are closing, having been caught in a dangerous cross fire between changing consumer tastes, intense supermarket competition and the current economic downturn.

Pubs have also come under political pressure because of concerns about rising levels of alcohol consumption and the impact that has had on levels of crime and disorder: we are all familiar with the scenes of so-called 'binge drinking' in our town centres on a Friday and Saturday night. There are also concerns about the impact of excessive alcohol consumption on people's health, and tackling this is one of the motivations for increasing alcohol duties.

The vast majority of community pubs are well run and contribute in a positive way to local social life. Despite this, the policy instruments used to suppress excessive drinking have put financial pressure on local community pubs right across the country. This report argues that we need a more nuanced approach.

The report does three things:

- It audits the health of the community pub trade in the UK and concludes that pub numbers have been in decline for decades, with closure rates accelerating in recent years. It then goes on to explain why so many pubs have closed, discussing the impact of the wider economy, changing consumer tastes, government policy and the ownership structure within the pub trade.
- It sets out why community pubs matter and why we should be concerned about the number of pubs that are closing.
- It makes the case for a more active role for government and other actors in supporting community pubs and recommends a number of policy changes that should help secure the future of Britain's community pubs in the years ahead.

Before going on to explore the current challenges pubs face, this introductory chapter helps to frame what follows by defining what a

community pub is, describing the composition of the pub trade, and outlining how we conducted our research.

#### 1.1 What is a community pub?

A 'community pub' is not easy to define, largely because there is no such thing as a typical British pub and, if anything, the range of bars and drinking establishments has become more varied in recent years (Fox 1996, Jennings 2007). People often make a distinction between pubs and bars, for example, and few people describe large city centre circuit bars as pubs.

The concept of the pub is a fuzzy one, a constellation of popular understandings of what a typical pub looks like that has evolved over time. In one of the earliest anthropological studies of the British pub, undertaken in Bolton in the 1930s, Mass Observation concluded that 'the pub, reduced to its lowest terms, is a house where during certain hours everyone is free to buy and drink a glass of beer' (Mass Observation 1943: 17). Ben Davis builds on this by emphasising the social orientation of the drinking that occurs in a pub, which is definitive of it: 'A pub is a house open to the public at stated times for the purpose of social drinking. Any other purpose, such as eating or entertainment, is incidental' (Davis 1981: 2).

In this report we are concerned specifically with community pubs, which market researchers CGA Strategy define as 'pubs that serve predominately their local residential community'. These pubs make up 57 per cent of the total licensed on trade in the UK (CGA Strategy 2009). These can be distinguished from town centre bars which serve mainly after-work or weekend drinkers and which have been the focus of concerns about binge drinking in recent years. Community pubs can also be distinguished from food-led pubs, which people visit predominantly to have a meal rather than to drink (see box 1.1 for the CGA drinks places typology).

Community pubs have two distinct but intrinsically related functions. One is as a retail outlet to sell alcoholic drinks and the other is as a place for social interaction (Boston 1975). The drink and the socialising of course go hand in hand: after a few alcoholic drinks, the often random social encounters that occur in pubs become much easier as people shed their inhibitions. A pub without drink would not be a pub.

At the same time, pubs are not just about beer: if everyone visited a pub to drink alcohol on their own, a definitive component of pub culture would be lost. The community pub at its heart is an institution for social drinking and it is from fulfilling that function that so many of its positive benefits flow.

# Box 1.1: A breakdown of the 140,000 on-licensed premises in the UK

- Town centre pubs, bars and clubs: 16 per cent (22,000) An outlet in a town/city centre location on a 'circuit'. Many are owned by chains such as O'Neills, Wetherspoons, Yates's Wine Lodge.
- Food-led pubs: 7 per cent (10,000)

An outlet with a recognised retail brand, with food as the primary focus. For example, Beefeater, Harvester and Brewers Fayre. This also includes pubs in which the sale of food is significant to overall sales.

• Local/community: 57 per cent (40,000)

Pubs that serve predominantly their local residential community. This includes pubs in many different types of area, including inner city pubs, village pubs, and estate pubs, and aimed at different clienteles, such as family pubs, student pubs, sports pubs and music pubs (Fox 1996).

- Licensed accommodation: 11 per cent (15,000)

  A mixture of businesses whose focus is an overnight stay, short breaks or holidays.
- Licensed restaurants: 15 per cent (21,000)
   Restaurants with a licence to sell alcoholic beverages with meals.
- Sports, social and members' clubs: 23 per cent (32,000) Clubs that are licensed and operated for the benefit primarily of their membership.

Source: CGA Strategy 2009

#### 1.2 The changing composition of the pub trade

Community pubs operate under many different forms of ownership and management, ranging from independent free houses to pubs owned by large pub companies or 'pubcos'. The whole way in which pubs are owned and run has changed significantly in the last 20 years and, before we move on, it is worth recounting the story of how that change came about.

Over the course of the last century the number of breweries in Britain fell from 6,290 to just 115 by 1989 (Haydon 1994). By the end of the 1980s over 75 per cent of Britain's beer was produced by just six large brewers: Bass Charrington, Allied, Whitbread, Watney Mann, Courage, and Scottish & Newcastle. These national brewers also owned half of the country's pubs, meaning that most pubs were tied to a big brewer and could only sell that brewer's beer (Jennings 2007).

In 1989, the Monopolies and Mergers Commission (MMC) concluded that this vertical integration of the industry, with the big brewers controlling most of the pubs, constituted a monopoly which reduced consumer choice and operated against the public interest. It proposed that the brewers' monopoly over the pub estate should be broken up to encourage competition and reduce retail prices.

Margaret Thatcher, who of course hated monopolies, backed the MMC's recommendations and passed the 1989 Beer Orders. These meant that brewers owning any more than 2,000 pubs either had to sell their brewery business, or dispose or free from tie half of the number of pubs over 2,000 that they owned (Jennings 2007, Kingsnorth 2008).

This was a revolutionary act that transformed the structure of the pub trade, but did not have the consequences anticipated by the government. Instead of leading to a world of independent licensees free of beer ties, the brewers divested their pub estate to stand-alone pub companies, who were free to own as many pubs as they wanted because they did not brew their own beer. The pubs owned formerly by the brewers were almost entirely put into the hands of the new pub companies (see table 1.1).

By 2009, pubcos owned 51 per cent of the pubs in the UK, with the six largest pubcos owning 32 per cent, and with Enterprise Inns and Punch Taverns owning 21 per cent between them. Of the remaining pub stock, 16 per cent are owned by small or regional brewers and 32 per cent are freehouses (see table 1.1).

In most cases the pubcos let out their pubs to tenants who run their own business, although around 6,000 are managed directly by the pubco. In addition to paying rent, pubco tenants normally have to purchase almost all of their drink from the pubco. This relationship has become increasingly fraught as economic conditions have worsened and pubco beer prices have increased. It has become apparent to many licensees that they could buy their beer more cheaply on the free market if they were able to do so.

It is worth emphasising that the bulk of these pubco pubs are community pubs, serving local residential areas, although some will also be town and city centre circuit bars or branded chain pubs. Our focus in this report is on community pubs of all kinds, whether freehouses or owned and/or managed by a pubco or brewer.

Table 1.1 Ownership of UK pubs by type of operator, 1989, 2004, and 2009

Ownership type	1989	2004	2009		
National brewers					
Tenants/leased	22,000	0	0		
Managed	10,000	0	0		
Subtotal	32,000	0	0		
Regional brewers					
Tenants/leased	9,000	5,972	6,500		
Managed	3,000	2,617	2,400		
Subtotal	12,000	8,589	8,900		
Independent pub companies					
Tenants/leased	Negligible	23,857	22,300		
Managed	Negligible	10,268	6,100		
Freehouses	16,000	16,850	18,230		
Subtotal	16,000	50,975	46,630		
Total	60,000	59,564	55,530		

Source: House of Commons Trade and Industry Select Committee (2004: 8); BBPA 2011

Table 1.2
Estimated
number of public
houses owned
by large pubcos,
2011

Pubco	Number of pubs
Punch Taverns	5,080
Enterprise Inns	6,800
Admiral Taverns	1,700
Mitchells & Butlers	1,600
Scottish & Newcastle Pub Company	1,400
Spirit Group	1,352
Wellington Pub Company	850
JD Wetherspoon PLC	790
Trust Inns	567
LT Pub Management	500

Source: BBPA 2011: 115-117

# 1.3 IPPR's research

There were six main components to the research:

- A review of the literature on the British public house, including work on the history of the pub and anthropological studies of pub behaviour.
- A national omnibus poll of 1,057 people which gauged public attitudes to the pub and tested its importance to community life.
   This poll took place from 7 to 11 January 2009.

- Twenty interviews with pub licensees from around the country to understand the pressures they are under and the role their pubs play in their local communities. These were licensees from a mixture of rural and urban pubs, and from freehouses, managed houses and tenanted houses (whether owned by a pub company or a brewer). This sample was chosen from a selection of pubs recommended by the Campaign for Real Ale and highlighted by the Pub is the Hub organisation, plus half were selected randomly by the author (see appendix A). It could not, and is not intended to be, a nationally representative sample.
- Three focus groups with pub regulars, selected on site by the author or by recommendation of the licensee. The aim of the groups was to explore in detail with pub regulars their motivation for frequenting their local pub and what they got out of it. These were all 'wet-led' - that is. earning most of their income from drinks – community pubs serving a local residential community. They included an urban pub situated in Hackney. East London, Another was a rural pub, one of a number serving a Hertfordshire town and its surrounding area. The final group took place in a village pub in Cambridgeshire, which was the single remaining pub in the village. The Hackney and Hertfordshire groups took place on Wednesday evenings in December 2008 and January 2009 respectively. The Cambridgeshire group took place on a Friday lunch time in January 2009. The overwhelming majority of the pub regulars recruited were male and middle-aged, simply because these were the regular pub-goers encountered on site or recommended by licensees. The objective behind the focus group research was not to question a representative sample of the pub-going population; rather, it was to understand in greater depth the motivations and experiences of a selection of regular pub-goers. The focus groups were all held in the pubs themselves. Appendix B sets out the details of each group and some characteristics of the participants.
- A roundtable seminar held at IPPR (London) on 25 February 2009 at which we presented our preliminary research findings, attended by a wide range of stakeholders from across the pub trade, as well as policymakers, academics and independent commentators. Gerry Sutcliffe, sports minister at the time, and Mike Benner, chief executive of the Campaign for Real Ale, responded to the presentation.
- For the second edition of this report in 2012, IPPR applied a social return on investment approach in order to calculate the social value of five community pubs in detail (see appendix C).

# 2. LAST CHANCE SALOON?

## AN AUDIT OF BRITAIN'S COMMUNITY PUBS

'When you have lost your inns, drown your empty selves, for you will have lost the last of England.'

Hilaire Belloc (1948)

## 2.1 Pub closures

The British pub trade is in trouble. In total 1,300 pubs closed in 2010, down slightly from the 2,365 pubs that closed in 2009. Pubs were closing at a rate of 16 a week in the second half of 2011, down on the 52-a-week peak closure rate in the first half of 2009. Although these latest figures have fallen, closures remain at historically high levels (BBPA 2010 and 2011).¹ Community pubs serving their local residential community appear to have been hit the hardest. The British Beer and Pub Association (BBPA) estimated that suburban pub closures in the last six months of 2008 were running at 19 a week, compared to eight a week for town centre pubs and 13 a week for rural pubs (BBPA 2009). While few might mourn the loss of large city centre circuit bars, suburban and village pubs provide a whole range of social and community benefits that are put at risk whenever such pubs fail.

These figures showing high numbers of pub closures would not be so alarming if the rate of new pubs opening was keeping pace. However, the evidence is that the overall number of pubs in the country is falling: according to the BBPA there were around 55,000 pubs operating in Britain in 2010, compared to around 59,000 in 2004 (BBPA 2010).

This is not just a phenomenon of the last few years, but has been going on for well over a century. As Mass Observation noted, in the 1930s: 'The pub today plays a smaller part in the life of the town than it ever did' (Mass Observation 1943: 74). The ratio of on-licences to people fell from one for every 201 people in 1871, to one for every 458 in 1921, to one for every 761 persons by 1971. Between 1951 and 1971, the number of on-licences in England and Wales fell by 13 per cent from 73,421 to 64,087, of which 61,000 were pubs (Jennings 2007). Although there was a rise in the number of on-licences granted in the 1980s and 1990s, the BBPA estimates that the number of pubs in the UK fell from around 66,000 in 1986 to 57,503 in 2007 (APPBG 2008, BBPA 2009).

A 2008 Morgan Stanley analysis of the state of the leased pub trade (those pubs let out to tenants by pub companies or brewers) found that

<sup>1 &#</sup>x27;Pub openings and closures, June-Dec 2011' data by CGA Strategy for CAMRA, provided to IPPR.

there were increased numbers of licensees leaving the industry, with the biggest pub landlords (Enterprise Inns and Punch Taverns) showing increased proportions of their estate available to lease: up from 12 and 14 per cent respectively to 14 per cent and 16 per cent over the course of 2008 (Rollo et al 2008).

The Morgan Stanley report further concluded that 'trading remains poor, the leased pub business model is coming under pressure, balance sheet risk is growing, and we think the (pub) companies need to focus on paying down debt' (Rollo 2008: 3). It had become apparent that the large pub companies that owned so many of Britain's community pubs were under significant financial pressure, as were their licensees. The report concluded that licensees in 17 per cent of pubs owned by Enterprise Inns and 28 per cent of those owned by Punch Taverns were making a profit of under £20,000 a year. This is what they estimate to be a minimum level to make it worth running a pub, amounting to a profit of just £3.30 an hour each for a couple, excluding accommodation benefits, which is lower than the national minimum wage (ibid).

The licensee of an estate pub in Hackney, east London, describes vividly the situation in his local area, showing how many pubs are either closing or having to rapidly change their business in order to survive:

'On the Hackney Road, they're all strip joints. There's one pub left, the Jones' Arms. On Kingsland Road they're all gone ... there's a gastro-pub, the Fox, with candles, where people go to get something to eat. There's the Lock Tavern ... they're living off the rooms. They make their money upstairs, not downstairs. The Wetherspoons is social security. There's the Dolphin, they live off the rooms and they're open all night. Over at the London Fields, they're on the verge of closing down. The Hare, they do jazz on a Sunday night, the Dundee are an estate agents, the Salmon and Ball get passing trade because they're near the station, the Carpenters is a music pub. The Gun is still there, the Rising Sun, that's gone. We've been in a recession for five years.'

Licensee, Hackney, east London

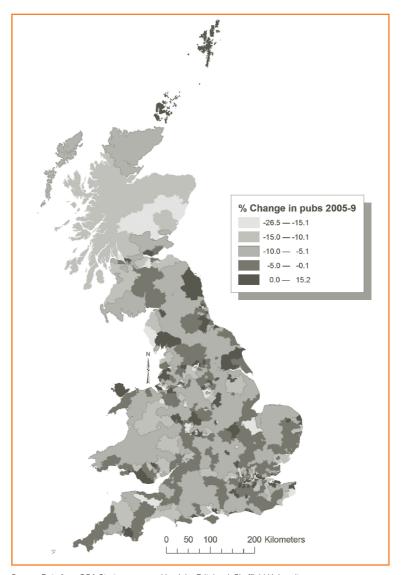
# 2.2 The geography of pub closures

IPPR commissioned colleagues at Sheffield University to analyse CGA Strategy's pub closure figures by parliamentary constituency and by region of the country. Figure 2.1 shows the percentage change in the number of pubs per parliamentary constituency mapped out across the country between 2005 and 2009. Table 2.1 shows the breakdown of pub closures by region.

This data on the geography of pub closures does not show any obvious pattern. Most parliamentary constituencies and all regions of the country

show falls in the numbers of pubs between 2005 and 2009. But it is clear that some regions have been hit more than others: the West Midlands, Scotland and the North West have seen very sharp falls in pub numbers in the last four years. It is less clear what the reason for this variation might be.

Figure 2.1 Percentage change in the number of pubs in Britain, 2005-2009



Source: Data from CGA Strategy, mapped by John Pritchard, Sheffield University

Region/country	Number of pubs 2005	Net pubs closed 2005–09	Percentage pubs closed 2005-09
West Midlands	6,013	-576	-9.6
Scotland	5,971	-562	-9.4
North West	8,513	-612	-7.2
East Midlands	5,259	-356	-6.8
South East	8,521	-530	-6.2
Wales	4,147	-236	-5.7
East of England	5,562	-311	-5.6
Yorkshire and the Humber	6,181	-322	-5.2
South West	6,507	-334	-5.1
London	6,583	-329	-5.0
North East	2,691	-103	-3.8

IPPR asked colleagues at Sheffield University to explore some potential reasons for explaining why pub closure rates might be higher in some areas than others. They examined the correlation at constituency level between pub closures and two other variables: the level of deprivation and smoking rates. The latter was intended to allow us to explore the impact of the ban on smoking in public places.

Table 2.1
Regional
breakdown of
pub closures

## 2.2.1 Deprivation

Deprivation can be studied, in England only, by using the Indices of Multiple Deprivation 2007, or IMD2007 (see CLG 2007). IMD2007 is published at Lower Super Output Area level, which is a smaller geographical area than the parliamentary constituencies for which we have the pub closures data. Therefore, to enable comparison, the IMD2007 data was used to make estimates of the deprivation score at parliamentary constituency level. A correlation can then be calculated between the percentage of pubs that have closed in each area, and the IMD2007 score.

The correlation coefficient is 0.22. This shows that there is a weak positive association between the area level of deprivation and the number of pub closures.

## 2.2.2 Rates of smoking

The NHS Information Centre for Health and Social Care, in its publication *Healthy Lifestyle Behaviours* (2008), estimated the percentage of people who smoke in each Middle Super Output Area of England. In a similar procedure to the IMD data, this data was used to make estimates of the percentage of people smoking at parliamentary constituency level.

The correlation coefficient is 0.14: a very weak positive association at this geographical level between rates of smoking and pub closures.

#### 2.2.3 Conclusion

The analysis was tentative and intended to find a quick indication of the reason why some parts of the country have suffered more than others. The analysis shows that there are only weak positive correlations between pub closures per constituency, and deprivation levels and smoking rates.

To take the geographical analysis further, we would need to examine the link between pub closures and deprivation and/or smoking rates at smaller geographical levels, such as ward level. If there are links they may be more apparent at that level. The figures also only show net changes which do not tell the whole story of which pubs are closing and where. Finally, for a full analysis we would need to explore the impact of a range of other factors that might explain the variations across the country.

# 2.3 Explaining rising pub closures

Returning to the nationwide picture, what is causing so many pubs to close? We examine a number of factors that are having varying effects.

#### 2.3.1 The economic downturn

The health of the pub trade has always depended on the health of the wider economy. One of the earliest studies of pub-going behaviour in Britain found that reduced purchasing power was an important factor in the fall in the quantity of beer drunk between the late 19th century and the 1930s (Mass Observation 1943).

Figure 2.2 supports the notion that there is a causal link between alcohol consumption and economic growth, showing falls in UK alcohol consumption that correspond with the economic recessions of the early 1980s and 1990s. It then shows a steady growth in consumption as the economy grew substantially during the last decade and a half.

Figure 2.2 UK alcohol consumption (litres, 100% alcohol per head)



Source: BBPA 2008a: 36

In line with this trend, the current economic downturn has hit the pub trade once more.

#### 2.3.2 Changes to communities

It is not simply the current economic downturn that has been putting pressure on licensees. As we have seen, despite rising alcohol consumption overall, pub numbers have been falling for well over a decade. In part, this is because many of the old residential communities on which community pubs used to depend have changed, some out of all recognition. For example, over the last 50 years, many rural villages have moved from being communities with local employment to dormitory villages or second home locations. The community around the village pub has changed and residents with more widely dispersed friendship networks no longer 'nip down the local'.

Other examples are the former industrial areas where pubs served a male working class population on its way home from work. As those old industries have gone, so too have those large drinking populations.

Finally, many of our towns and cities now have much more transient populations: in London for example, 15 per cent of the population have lived in their present location for less than a year (Travers et al 2007). These more mobile urban populations are less likely to gain an attachment to a local pub.

#### 2.3.3 Changes to tastes and lifestyles

One of the major factors behind this longer-term decline is changing consumer tastes in alcoholic beverages. Beer is the mainstay of pub incomes and yet beer consumption has fallen significantly in the last 30 years (see figure 2.3). We have gone from an overwhelmingly beer-drinking country to a nation with more continental tastes, in particular a growing love for wine.

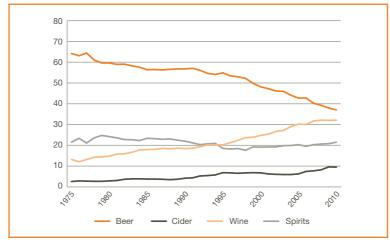


Figure 2.3
UK consumption
of alcohol by
drink type
(percentage
share of total
UK alcohol
consumption)

Source: BBPA 2008a: 36

The pub has also faced competition from alternative leisure pursuits. The relative affluence of the last decade saw a significant rise in the number of people eating out in restaurants and there was a threefold increase in the rate of new restaurant openings between 1992 and 2007 (BBC News online 2007). The rise of the 'gastro-pub' has been one way in which pub owners have responded to this trend. There has also been a significant rise in cinema attendances in recent years, which reached a 38-year high in the summer of 2007 (Independent 2007).

Even more significant for the pub trade has been the shift towards drinking at home. The share of alcohol being purchased in shops and supermarkets has increased dramatically at the expense of pubs and bars. Figure 2.4 shows that the proportion of beer being sold in pubs and bars fell from over 90 per cent in 1975 to just 56 per cent in 2007.

In part this reflects a wider shift towards staying at home due to the growth of forms of home entertainment such as television, DVD players and video games. In recent years, however, there has been a further significant factor encouraging people to drink at home: price.

#### 2.3.4 Prices

In recent decades beer prices have been rising well above the rate of inflation and much of this has been due to increases in beer duty, which in the last decade alone rose from 25p a pint in 1998 to 42p a pint in 2011 (BBPA 2011). These tax pressures are only set to intensify in the years ahead: the 2008 budget introduced an increase in beer duty of six per cent above inflation and an annual two per cent above inflation escalator up to 2013, which has now been extended up to 2015 (BBPA 2008b).

The main problem for the pub trade is that supermarkets and off licences have been able to sell their beer much more cheaply than pubs and bars. Since 1987 there has been a 187 percentage point increase in the retail price of on-trade beer, compared with just a 52 percentage point increase in the price of off-trade beer (BBPA 2011).

In 2007, beer in the on-trade retailed at  $\mathfrak{L}4.16$  per litre, compared with  $\mathfrak{L}1.75$  a litre in the off-trade (Ernst and Young 2007).

In more recent years competition has become increasingly aggressive, with some supermarkets able to sell alcohol at or below cost, using them as 'loss leaders' to attract customers through their doors to spend their money on other goods. Many licensees blame these discounts for the decline in the pub trade:

'The trade is dying a death. You can't compete with the supermarkets. I was in Tesco before Christmas and they were selling 400ml cans of John Smiths at 15 cans for £7, 40 cans for under £20: that's 45p a can. You can't compete with that.'

Former licensee, Macclesfield

'You can get beer for 50p a can at Tesco. This is a takeaway society. People tank up before they come out.'

Licensee, Hackney, east London

As the economy has turned sour, it is the pubs that are suffering more than the shops and supermarkets: whereas on-sales fell by 10.6 per cent in April to June 2008, off-sales fell only by 3.8 per cent over the same period (APPBG 2008).

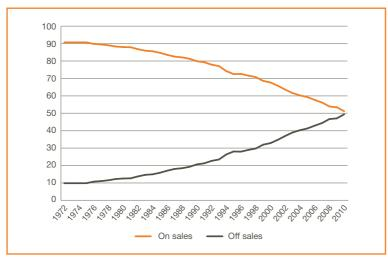


Figure 2.4
UK beer sales
via the 'on' and
the 'off' trades
(percentage of
total UK beer
sales)

Source: BBPA 2008a: 20

#### 2.3.5 Costs

Pub licensees have also faced rising costs. Increased materials and utilities prices have been passed on by the brewers in the higher wholesale price of beer. A shortage of malting barley and rising demand for bio-fuels have seen barley prices increase faster than inflation. Packaging costs have also been driven up by rising energy prices (BBPA 2008b).

Licensees have seen their own operating costs increase. For example, licensees have had to spend increasing amounts on entertainment to stay competitive. A recent survey by the Association of Licensed Multiple Retailers (ALMR) found that their members' third largest cost was entertainment. The 2003 Licensing Act abolished the 'two in a bar' rule, which had meant that no licence was required for putting on two live performers. In addition, many pubs rely on live football to bring people through the door, and Sky television fees have continued to increase. These are calculated on the rateable value of the pub and this can be disproportionately expensive for small pubs in higher-rated rural areas (APPBG 2008).

The impact of the ban on smoking in public places on the trade is the subject of intense debate. The ban is overwhelmingly popular with the general public: one year on from its introduction 76 per cent of the public supported it (Department of Health 2008). However, its introduction did place a cost burden on pubs which should be recognised: the ALMR found that the ban had cost their members on average  $\mathfrak{L}6,000$ , due largely to spending money on new outdoor smoking areas.

The impact of the smoking ban on the numbers visiting pubs varies across the trade.

A survey for the *Publican* trade paper found that 73 per cent of licensees supported the ban staying in place and a quarter of pubs said they had even attracted new customers because of the ban (Sky News online 2007). On the other hand 'landlocked' pubs without access to outdoor space are reported to have suffered a significant loss in trade, particularly during the winter months when people are reluctant to go outside for a cigarette (Observer 2008, Mintel 2008).

Our brief analysis of why pub closure rates differ between parliamentary constituencies indicates that there is a weak positive correlation between closure rates and smoking rates in England. However, this may be hiding other explanatory variables: for example, it may be simply because smoking rates are higher in more deprived communities. This is a topic that requires further research.

The introduction of a new licensing regime with the 2003 Licensing Act also imposed a significant one-off cost for pubs, given that all licensees had to apply for new premises licences. Under the new regime applying for even minor variations to premises costs significantly more than under the previous system (APPBG 2008).

Government regulation is rightly concerned with promoting public health and reducing crime. However, it is worth pointing out that the regulatory framework currently takes no account of the differential ability of operators to cope with the increased cumulative costs. These costs are easily swallowed by the large pub chains which, incidentally, also tend to run the town centre bars that are most often associated with excessive drinking. Most community pub licensees, by contrast, are sole operators having to work within extremely tight margins, and the cumulative cost of increased regulation is much more difficult for them to carry.

This is not an argument for repealing these specific examples of regulation: the Licensing Act provides a much more rational framework for managing licensed premises than that which existed before, and the smoking ban is overwhelmingly popular with the general public. It is an argument, however, for providing some compensatory support for community pubs through other means.

## 2.3.6 The pubcos

One of the most fiercely contested issues in the pub trade is the behaviour of the large pub companies or 'pubcos'. Very many licensees argue that these companies are putting otherwise successful pubs out of business through excessively high rents and beer prices. As pubs have struggled in recent years, this issue has risen to the top of the industry agenda and has been the subject of three parliamentary select committee inquiries.

The main allegation made against the pubcos is that they are charging their lessees too much for their beer and that this is putting tied pubs at a competitive disadvantage.

Pubco lessees usually have to buy all their beer and most of their other drinks (in some cases all their drink) from their pubco's price list. This relationship is known as the 'beer tie' or 'wet rent'. The beer tie, of course, used to exist under the old integrated model that was restricted for the national brewers by the beer orders, which were revoked in the early 2000s. Pubco lessees argue that they are being charged much more for their beer than if they bought it on the free market, and that the pubcos have been increasing their prices well above inflation in recent years.

In the course of our research we were told by licensees:

'We were hammered by the pubco. The rent was about £40,000 a year, add on £1,000 a month in rates, and national insurance contributions. As for the beer, you end up paying top dollar for that : £50 to £60 more than you could get it from the wholesaler.' Former licensee, Macclesfield

'The pub companies are middle men like the Sicilian mafia. They charge above market rent and you have to buy everything off them.'

Licensee, estate pub, Hackney, east London

'I run tied and free-of-tie pubs. I can get Carling free of tie for £63 for an 11 gallon keg. Enterprise sells the same keg at £112. That's about 60p a pint difference.'

Licensee, south London

'The pub companies get people in on a false promise. As a freehouse we have an advantage. Everywhere else you pay £2.45 for a pint. You come in here and its £2.'

Licensee, freehouse pub, County Durham

'I'm lucky. I have a guest beer provision in my lease, which means that I can sell a guest ale much cheaper than the beer I buy from the pubco list. That beer outsells the others four to one.'

Licensee, central London

The price quoted by the pubcos is not actually different from the wholesale price of the beer. Rather, the difference comes about because pubcos negotiate discounts from the breweries, the bulk of which are then not passed on by the pubcos to their tenants. In 2009, ALMR stated that tied pub lessees can pay anywhere between £60 to £110 more per barrel (equivalent to 288 pints) than independent publicans (BEC 2009). The pub companies do not deny that their lessees are generally paying more for their beer than a free-of-tie operator, but they argue that this is compensated for in cheaper rent (along with other benefits such as business support). On the crucial question of rent, pubcos calculate the rent on the basis of a projection of the fair maintainable level of trade (FMT) a competent hypothetical untied tenant would be expected to achieve, which has been subject to lack of clarity. This projects 'wet' sales, food sales, room rentals and takings from 'amusement with prizes' (AWP) machines. It subtracts estimated costs from the FMT and the rent valuation is based on a percentage of the remaining profit, known as the 'divisible balance'. Typically 50 per cent of this divisible balance goes to the pub company.

Contradicting the pubcos' argument, the business and enterprise committee of MPs concluded that under this model a free-of-tie operator would still make a higher profit than a comparable tied operator because of the level of discounts free-of-tie operators get when they purchase their beer (BEC 2009). It added that it had been shown very little evidence that free-of-tie rents were lower than rents on tied houses.

The findings from the BEC report are summarised in box 2.1.

# Box 2.1: Summary of the conclusions of the business and enterprise committee report 2009

#### Pub closures

Although the pub companies argue that the majority of pubs that have recently been closed are freehouses, this is not a sound indication of the relative success of tied and non-tied pubs. It does not cover cases where individual tied lessees go out of business without the pub itself actually closing.

#### Rental calculations

Forty-four per cent of lessees had not been shown a breakdown of how their rent was calculated. The committee concluded that, without transparency, rental calculations are open to manipulation by the pubcos, in particular by systematically underestimating the costs for a lessee of running their pub. Prospective lessees have too little information about the trading history of the pub and comparable local rents. There are concerns that pubcos are profiting from improvements in trade

brought about by investments in the business made by the lessee.

#### The beer tie

The committee found that the effect of the beer tie on basic rent is that both pubco and lessee take a lower income than if the tie did not exist. However, while the decrease in the lessee's income is absolute, the pubco still profits from that part of the discount it has not passed on to the lessee. The reduction in rent is accompanied by a reduction in the lessee's profit but an increase in the pubco's overall revenue. The committee concluded: 'If the interests of the pubcos operating a tied system and their lessees were truly aligned, one would expect that pubcos would want a system in which the combination of rental costs and beer costs enabled their lessees to supply beer at a price which was competitive with other pubs. This does not seem to be the case.'

### Amusement with prizes (games machine) tie

The committee concludes that 'pubcos do not add sufficient extra value from their deals to justify their claims to 50 per cent of the takings from AWP machines'.

### Benefits of the pubco tied model

Pubcos may offer a lower-cost route into the industry and the opportunity for a lessee to create or maintain an asset in the assignment value of the lease. However, the committee argued that there is uncertainty over the value of the asset the lessee is purchasing, and while freeholders face higher entry costs they obtain a tangible asset and have greater commercial freedom. Moreover the attraction of low-cost entry should not be overstated: a very significant majority of those who responded to the BEC survey said they were attracted by a particular pub. not a particular business model. The committee also found that still too many business development managers offer lessees little or no support. In 2004, the trade and industry committee found that, on the evidence presented to them, the immediately quantifiable cost of the tie was usually balanced by the benefits available to tenants. But in 2009. MPs were not so convinced. citing evidence that 63 per cent of lessees did not think their pubco added any value.

#### The future of the tie

The committee recommended that every lessee should be offered the choice of being free or being tied. This would enable both sides to prove their competing claims. It argued that each

and every existing lessee should, in a phased programme, be offered this choice and the same choice should be offered to every new lessee as he or she takes on the lease. To make the choice fair, the process of agreeing revised rents must first be improved.

#### Dispute resolution

Some form of low-cost independent procedure for dealing with disputes over the rate of rent is needed.

## Competition issues

The government should ban the use of restrictive covenants to prevent the continued use of the premises as a pub. The committee also recommended that the business, innovation and skills secretary uses powers set out in section 159 of the Enterprise Act 2002 to refer supply ties in the public house industry to the Competition Commission for a market investigation.

In 2011, IPPR conducted a survey of tied and non-tied lessees and found that (Muir and Gottfried 2011):

- tied publicans are much more likely to say they are struggling financially (57 per cent of all tied publicans compared to 43 per cent of non-tied)
- tied publicans also earn significantly less than free-of-tie operators where 46 per cent earn less than £15,000 per year, more than twice the proportion of non-tied publicans
- tied publicans who are struggling financially see the beer tie as one of the most significant factors in contributing to their financial problems with 88 per cent indicating it as a contributing factor
- many tied publicans have yet to see their pubco revised code of practice, and for those that have, only 17 per cent believe it will benefit them
- the level of overall business churn is higher in the tied compared to the non-tied sector.

Also last year, the business, innovation and skills committee reviewed progress since 2009, and concluded that the industry had not done enough to tackle the problems raised by lessees. The government has now said that it agrees, and that it will introduce a stronger code of conduct and a better arbitration system. However, there remain concerns that the beer tie itself, as operated by the pub companies, will continue to put pressure on tied lessees.

# 2.4 Summary

Our research has found that Britain's pubs are in trouble. Though the rate of closure has fallen since 2009, levels of closures are still historically high and the number of pubs is still falling. This is not due simply to the impact of the current economic downturn, the number of pubs across the country has been falling for decades. In part this is because of changing consumer tastes and lifestyles: there are alternative places to drink and beer is less popular. This means pubs have to change what it is they are offering in order to survive. Pubs are also under pressure from increased alcohol duties, higher operational costs and cut-price supermarket competition. There are real concerns about how the tied-lease model is affecting pubco tenants. In the next chapter we address why all of this matters.

# 3. WHY PUBS MATTER

'There is nothing which has yet been contrived by man, by which so much happiness is produced as by a good tavern or inn.' Samuel Johnson, 1791 (Kingsnorth 2008: 21)

'To write of the English inn is to write of England itself ... as familiar in the national consciousness as the oak and the ash and the village green and the church spire.'

Thomas Burke, 1930 (*The English Inn*, Herbert Jenkins 1947: 7)

'The one human corner, a centre not for beer but bonhomie: the one place where after dark the collective heart of the nation could be seen and felt, beating resolute and strong.'

AP Herbert, MP, on the role of the pub during the second world war (Jennings 2007: 209)

The public house is more than just a retail business: it plays an important role at the heart of many local communities, providing a hub through which social networks can be maintained and extended. We have already shown that the pub trade is in trouble and set out a number of reasons for this. In this chapter, we turn to the impact of these pub closures on local communities, by assessing why pubs matter and explaining why public policy has a legitimate role in promoting and supporting them.

## 3.1 Social networks

One of the most important contributions pubs make to local community life is that they act as hubs for the development of social networks between local people. Our national opinion poll found that outside the home the pub scored the highest of any location as a place where people 'meet and get together with others in their neighbourhood': 36 per cent of respondents said that pubs were important for this purpose, compared with 32 per cent saying other people's houses, 20 per cent saying local cafes and restaurants, and 15 per cent saying local shops (see figure 3.1).

Of course this was not true evenly across all groups: among men the pub scored higher than their own home as a site of social interaction, whereas among women the pub came third in importance, behind one's own home and other people's homes. However, the pub was marginally more important for women as a site of social interaction than local cafes and restaurants or local shops (figure 3.2). The pub is more significant as a local hub for younger people as opposed to older people (figure 3.3).

However, the pub scored the highest of all places outside one's own home for all social classes bar one ('C1') and across all groups the pub scored higher than any institution except the home or other people's homes (figure 3.4).

The graphs on the following pages – figures 3.1–3.4, sourced from the CAMRA Tracking Omnibus Survey, January 2009 – show responses to the question: 'Which three of the following places on this list would you say are most important to you personally to meet and get together with others in your neighbourhood?'

Local pubs support social networks in two main ways: they allow people to strengthen existing social networks by meeting up with friends and family, and they provide a place where people are able to meet new people and extend their networks of acquaintances (SIRC 2008). This role of the pub as an important setting for conversation and social interaction was repeatedly emphasised when we asked pub regulars why they visit their local pub.

'It's not only the beer, it's the conversational company and you'll find that good pubs attract good people.'

Man, village pub, Cambridgeshire

'[I come here] to meet him and her, those two rogues there, and Bob and Mike and Candy ... and Bill and Frank. If you want to know why I come to a pub – one word – people.'

Man, rural pub, Hertfordshire

'It's somewhere to have a conversation.'

Woman, rural pub, Hertfordshire

'It's more like the old days, the 1970s and 1980s. Proper conversations. You don't see any people in here with a bloody laptop do you? It has got wi-fi, but people talk.

Man, inner-city pub, Hackney, east London

'The essence of this pub is conversation ... you'll generally find someone in here that you know and you'll generally find a few strangers in here that you can have a conversation with anyway.'

Man, inner-city pub, Hackney, east London

Contrary to the old image of pubs as anti-family places, research shows that of those people who visit a pub more than once a month, over 50 per cent of women and over 40 per cent of men go to the pub with their partner. Crucially, 35 per cent go with other members of their family, which is especially the case for those aged 45 and over. Researchers concluded that: 'the pub may be one of the few remaining social institutions that actively preserves the extended family and intergenerational relationships' (SIRC 2008: 26–27).

Figure 3.1 The most important places where people meet and get together in their neighbourhood

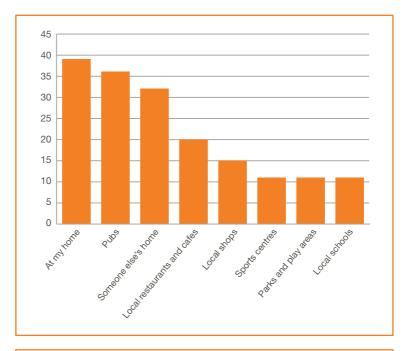
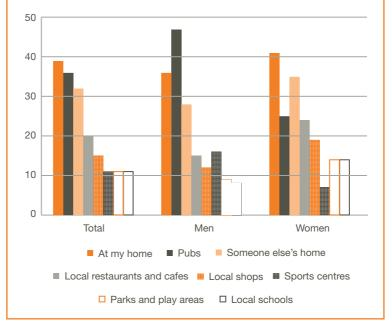


Figure 3.2 The most important places where people meet and get together in their neighbourhood, by gender



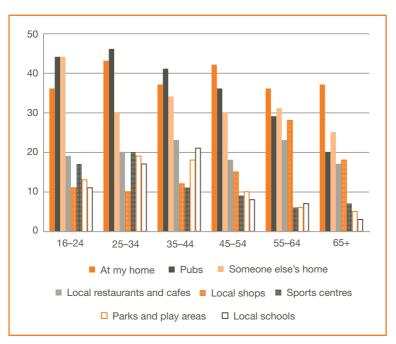


Figure 3.3
The most important places where people meet and get together in their neighbourhood, by age

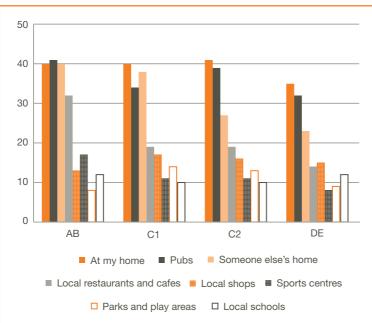


Figure 3.4
The most important places where people meet and get together in their neighbourhood, by social class

While the majority of pub-goers say they visit the pub with existing close friends, 28 per cent of male pub-goers and 21 per cent of female pub-goers say they find it easy to meet new people in the pub (ibid). This ease with which people can make new acquaintances in a pub environment has been found by anthropologists to be due to the low cost of entering 'pub conversation'. Pub etiquette means that you can start a conversation with someone in the knowledge that there is no obligation to talk longer than you want. In pubs, particularly at the bar and even in the toilets, people drift in and out of conversations with complete strangers in a way they rarely do in other contexts, on public transport or at the supermarket checkout, for example (ibid). One author claims, not unreasonably, that 'the bar counter in a pub is possibly the only site in the British Isles in which friendly conversation with strangers is considered entirely appropriate and normal behaviour' (Fox 1996: 5).

One important consequence of the pub's role as a place where one's social networks are maintained and extended is that a startling 27 per cent of British couples say they met their current partner in a pub (ibid).

Of course, we should note that not everybody goes to the pub to socialise, and indeed another important characteristic of pub culture is that if people wish to keep themselves to themselves, this is generally respected by other pub-goers. The pub can bring friends and family together but it also provides a place where people can escape from their work or family lives.

'There are some regulars in here who don't actually talk to you that much, but that's their prerogative. Not everyone likes to socialise, they want to be on their own ... you can do what you like.'

Man, inner-city pub, Hackney, east London

'There are some people who come in here and treat it as a second lounge, because they don't want to be at home on their own, or because they live with other people and they don't want to be in their pockets all the time. It's a second lounge, where they can talk to other people, but if they want to sit there guietly they can.'

Landlady, rural pub, Hertfordshire

'I come in here because it's NOT a meeting place. I come here to avoid my neighbours, I don't want to meet them.'

Man, rural pub, Hertfordshire

Given that the pub is the most important place outside the home for people to meet their neighbours, the impact of pub closures on the quality of existing social networks can be severe. One community

campaigner against a pub closure in his Cambridgeshire village describes the impact on community life:

'It closed for a year. The community is 20 per cent people who are very private, 20 per cent people who are in and out of each other's places often because they have kids, and then there's 60 per cent in the middle. It was that 60 per cent that died. Every community needs somewhere to bounce off itself. People meet in the pub, find things in common, borrow things. Village halls can't do that. You can't just drop in and relax.'

Community pub campaigner, Cambridgeshire village

The role of the pub as a meeting point is of course especially important in villages where there is no other social centre for people to meet and interact:

'The pub is an integral part of the village, there's only us and the shop. We rely heavily on a good band of regulars, it acts as a meeting place. If the pub wasn't here there'd be nowhere for people to meet. There's a community centre, but no one really uses that.'

Landlady, village pub, Lancashire

This is why there have been so many campaigns to prevent village pub closures. In some cases it has become apparent that breweries or pub companies would prefer to knock a pub down and build housing on lucrative rural sites. In many cases local residents have successfully petitioned local authorities to prevent a change of planning use from commercial to residential use, arguing that their local pub remains viable, and believing it to be an important local amenity. In other cases local residents have felt so strongly they have actually clubbed together to buy their local pub.

# 3.2 Economic impact

In addition to these community benefits, community pubs add a great deal to local economies, and beer bought through pubs adds more value to local economies than beer bought through supermarkets.

Nationally, the pub industry amounts to two per cent of national GDP and community pubs provide 350,000 full- or part-time jobs (APPBG 2008). In all, the brewing and pub sector generates £28 billion of economic activity, compared with £20 billion by the airline sector, £18 billion by the radio and TV sector, and £18 billion by clothes retailing (BBPA 2008b).

Four out of five jobs created through the sale and production of beer are in the hospitality sector (pubs, bars, clubs and restaurants) (Ernst and Young 2007). The UK accounts for 19 per cent of all hospitality jobs linked to brewing in Europe, with only Germany creating more such

jobs. This is largely because more beer is bought in pubs in the UK than in other countries, and pubs generate more jobs per litre of beer sold than shops and supermarkets do. In terms of employment generation, it makes more sense to encourage the sale of beer through pubs than through shops and supermarkets. As we know, the policy framework currently encourages exactly the opposite.

At the local level, it is estimated that each pub injects an average of £80,000 into their local economy. Pubs also support small and regional breweries much more than shops and supermarkets do: these breweries sell 76 per cent of their beer through pubs. In turn these regional brewers add more value to the national and local economy per litre than the big national brewers, who are less likely to source goods and services locally. The regional brewers are also more labour intensive and generate more jobs: eight per 10,000 hectolitres of beer produced, compared to 3.5 for the national brewers (Ernst and Young 2007).

Pubs make a disproportionately large contribution to the public purse: every pint sold in a pub raises twice as much tax as that sold through the off-trade (BBPA 2008b). The total level of tax raised from the sale of alcoholic drinks was £14.7 billion in 2007/08, which is a significant 3.7 per cent of total government revenue. Added to this is the £175 million raised through duty and VAT from fruit machines (APPBG 2008).

## 3.3 Crime and disorder

Pubs are not always associated with making a positive contribution to the community and we know that alcohol consumption is a significant factor in driving levels of violent crime and disorder. According to the 2008/09 British Crime Survey (BCS), victims believed the offender(s) to be under the influence of alcohol in nearly half (47 per cent) of all violent incidents (Walker et al 2009).2

Before addressing the role of community pubs in this we should make two important qualifications. First, let us put recent concerns about alcoholrelated crime into some historical context. Any read through pub history will show that cyclical moral panics about how much people are drinking (especially young people, working people and women) are a constant theme. For example, the 'gin craze' of the 18th century was thought to have led to an increase in drunkenness that disturbed the upper classes and far surpassed anything that has happened in recent years. By 1751 'one in four houses in London was a dram shop and virtually the entire population was semi permanently drunk' (Haydon 1994: 55).

Following the Duke of Wellington's decision to liberalise the licensing regime and abolish beer duties in 1830, commentators and politicians

<sup>2</sup> We refer to British Crime Survey data here because we know that police records that say which crimes are alcohol related are problematic, simply because different forces record the data differently. For instance, one survey found that almost 30 per cent of local police forces kept no records at all of the extent to which crimes are alcohol related (SIRC 2002).

perceived there to be a rise in drunkenness and proclaimed the nation to be teetering on the brink of chaos:

'The new beer bill has begun its operation. Everybody is drunk. Those who are not singing are sprawling. The sovereign people are in a beastly state.'

Sydney Smith (quoted in Haydon 1994: 187-188)

'The words 'licensed to be drunk on the premises' are by the people interpreted as applicable to the customers as well as the liquor.'

Lord Palmerston (quoted ibid: 188)

Moving into the 20th century, consider how familiar the following description of closing time on a weekend in Blackpool in the 1930s would sound to newspaper readers of the present day:

'At closing time back and front streets crowded, some people dancing, men and women doing foxtrots and a group of women trying to do a fling. Three observers independently claim that at least 25 per cent of the crowd are drunk ... [later] along the promenade the air is full of beer smell, that overcomes sea smell.

It arises from people breathing. A swirling moving mass of mostly drunk people, singing, playing mouth organs, groups dancing about. Chaps fall over and their friends pick them up cheerfully and unconcernedly. At one spot a young man falls flat on his face, his friend picks him up and puts him over his shoulder, and lurches away with him. Immediately a fight starts among four young men: the crowd simply opens up to give them elbow room as it flows by; some stop to look on. One of the fighters is knocked out cold and the others carry him to the back of a stall and dump him there. Back streets are not so densely crowded, but even more drunks. In a litter of broken glass and bottles a woman sits by herself being noisily sick.'

Mass Observation 1943: 248

So drunkenness is nothing new and there have been times in our history when it has been much worse than it is today.

Second, the link between aggression and alcohol consumption is not as straightforward as it is typically portrayed in the press. There is, of course, a biological impact from the chemical effects of consuming alcohol: alcohol interferes with primary cognitive ability by reducing a drinker's perceptual field. It also impairs the drinker's ability to communicate and opens the way to misunderstandings and misinterpretations (Marsh and Fox Kibby 1992). But cognitive impairment alone does not lead to violence. Most people who drink alcohol do not become aggressive and are perfectly capable of combining a few drinks with civilised behaviour. Indeed, in many

other cultures drinking is more often associated with friendliness and gregariousness than aggression (ibid). There are therefore cultural and situational factors that must be accounted for in explaining why some people in some contexts become violent and aggressive when drinking (ibid, MCM Research 1990).

Nevertheless, even with these qualifications, it is clear from the BCS data that alcohol is a key driver behind violent crime in the UK, and not just street crime, but domestic violence as well. The question that concerns us here is how much of this crime can be attributed to community pubs.

Clearly problems occur in pubs as a result of alcohol consumption. And yet one study found that the majority of pubs experience less than one or two fights per year. Those experiencing regular trouble (a fight at least once a week) represented just 8 per cent of all pubs surveyed. Seventy-five per cent of these incidents involved the pub manager, largely because they have to control behaviour and enforce the rules within the pub, such as by refusing to serve someone or asking them to leave (MCM Research 1990).

In our opinion poll, we asked people to specify which of a number of activities they had been involved in or observed in their local pub in the last six months (see figure 3.5): 65 per cent of people said they had spent time with friends and family, 23 per cent said they had made new friends, 19 per cent had mixed with people they would not normally mix with and only 6 per cent said a crime or some form of anti-social behaviour had taken place. It is clear that violence takes place rarely and in a small minority of pubs.

Crucially, poor management style has been found to account for 40 per cent of the difference between pubs in terms of the level of violence. The next most significant factor in explaining why fights occur in some pubs and not others is the length of time the manager had been in place: well-trained managers who are in place for longer can reduce significantly the amount of trouble found in pubs (MCM Research 1990). It is also important to note that no such informal social control exists outside of the pub setting; in other words, whereas responsible drinking can be incentivised, encouraged and ultimately enforced in a pub, there is no such control with alcohol bought in the supermarket and consumed at home or on the street.

It is also clear that the community pubs that are the focus of this research are generally not those experiencing problems of excessive drinking, related violence and disorder. Although there are no national figures to show the proportion of crime taking place in different parts of towns and cities, local data and police evidence show that the vast bulk of alcohol-related disorder takes place in town and city centres on a Friday and Saturday night (Marsh and Fox Kibby 1992).

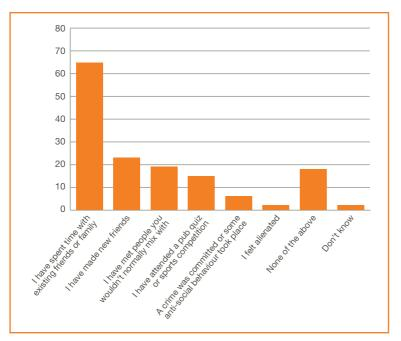


Figure 3.5
Activities taken part in and witnessed in the pub people visit most often in the last six months

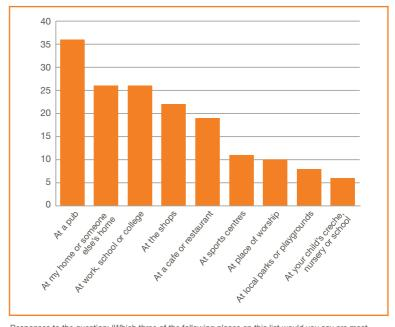
Responses to the question 'Thinking now about the pub you visit most often, which of the following, if any, have happened in that pub while you were there over the last six months?' (base: All who visit a pub) Source: CAMRA Tracking Omnibus Survey, January 2009

# 3.4 Community cohesion

'Community cohesion' has become a key public policy buzzword. Essentially, this refers to the effort to promote good relations between people from different walks of life. Our opinion poll found that pubs are perceived to be the most important social institution for promoting interactions between people from different backgrounds at the local level (see figure 3.6). When asked where in the last six months they had mixed socially with people from a different background to their own, the pub was the most chosen location with 36 per cent, followed by the home at 26 per cent, work and college at 26 per cent, and the local shops at 22 per cent.

This was true of people of all social classes, and in so far as we can interpret this as referring to class among other identities, this supports the longstanding view that the pub is a great social leveller (SIRC 2008, Fox 1996).

Figure 3.6 Places where people mix socially with people from a different background



Responses to the question: 'Which three of the following places on this list would you say are most important to you personally to meet and get together with others in your neighbourhood?' Source: CAMRA Tracking Omnibus Survey, January 2009

Indeed, our interviewees stressed the importance of the egalitarian character of pubs:

'You can be a prince or a pauper when you come in here and they talk to you at the same level.'

Man, village pub, Cambridgeshire

'It wouldn't matter if you had tuppence or two thousand pounds, you'd be treated the same, at that level bar.'

Man, village pub, Cambridgeshire

'You get a great cross-section of people in here, from girls in jodhpurs to men in suits. That's a how a pub should be: it's classless.'

Landlord, rural pub, Hertfordshire

Of course, the pub-going population is not representative of society as a whole. Historically, pubs have been heavily dominated by males and to some extent remain so: even though female attendance in pubs is much higher than in the past, men still make up the bulk of the 'regular' pub crowd: according to our research, whereas 34 per cent of men overall attend a pub once a week or more, just 12 per cent of women do (figure 3.7). Very few women say they would be happy going to a pub on their own, which contrasts markedly with men's attitudes (SIRC 2008).

35 30 25 20 15 10 5 0 Total Male Female Once a week or more ■ Two or three times a month Once a month Less than once a month Never

Figure 3.7
Pub attendance,
by gender

Responses to the question: 'How often do you visit the pub?' Source: CAMRA Tracking Omnibus Survey, January 2009

As well as showing a gender imbalance, pubs tend to attract younger and middle-aged people much more than older people: figure 3.8 shows that whereas 73 per cent of respondents to our survey said they had ever attended a pub, only 57 per cent of the over-65s did.

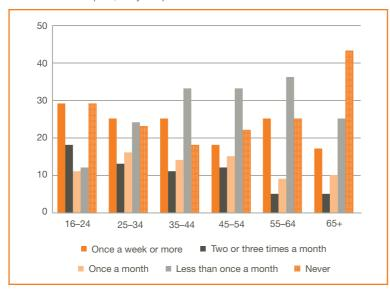
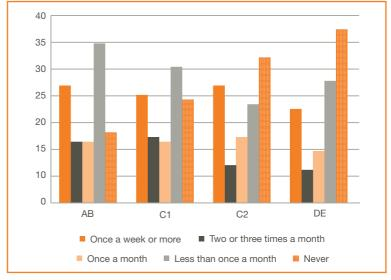


Figure 3.8
Pub attendance,
by age

Responses to the question: 'How often do you visit the pub?' Source: CAMRA Tracking Omnibus Survey, January 2009

In contrast to the image of the pub as a working-class institution, in so far as there is a social class bias to pub attendance it is today the other way around: whereas 85 per cent of professionals said they had ever attended a pub, the level falls to 63 per cent among the lowest earning 'DE' occupational class (figure 3.9). The figures are not broken down by religion, but of course one can expect that pub-going is virtually nonexistent among some faith communities.

Figure 3.9 Pub attendance. by social class



Responses to the question: 'How often do you visit the pub?' Source: CAMRA Tracking Omnibus Survey, January 2009

So, pubs are an important local institution for social mixing, but some groups still go to pubs more frequently than do others.

# 3.5 Community and civic participation

Pubs are, of course, primarily places for relaxation and leisure. Most of the organised activities in pubs tend to be oriented towards entertainment such as pub quizzes, darts competitions and pool leagues.

Pubs have also long been associated with politics: in the 18th century, working men's clubs, unions and Jacobite clubs made pubs their meeting places. The radical London Corresponding Society first met in the Bell, Exeter Street in 1791, beginning a long-standing association between the labour movement and the public house. At around the same time the Tory October Club used to meet in the Bell on King Street and rival Tory and Whig ale houses were set up in opposition to each other.

Pubs also host community-oriented events and activities that add considerably to local civic life, and have done so for many decades. Mass Observation noted in its path-breaking study of pub life in Bolton in the 1930s that 'amongst pub-goers, groups exist whose activities though they are not directly connected with drinking play a considerable role in the life of pubs'. These included secret societies (such as the curiously named Ancient Noble Order of United Oddfellows and the Royal and Antediluvian Order of Buffaloes), savings clubs and trade unions (Mass Observation 1943).

Today, pubs continue to provide rooms for local charities and voluntary groups to hold their meetings in, and particularly in local villages, pubs often provide the only community meeting space, outside the church. One landlady set out for us the wide range of civic and community activity that takes place in her pub, ranging from discussion of local issues to the organisation of charitable events:

'They'll discuss local issues ... there's a lot of discussion recently about the widening of the M25 which is a big issue locally, mobile phone masts going up, that kind of discussion of local issues and those things that affect people as local residents.

We've just taken over the Neighbourhood Watch because we do hear gossip intrinsically, events that are going on, we are a conduit for information whether it's to and from, whether it's from the police, the local neighbourhood, local residents.

Advertising local events. There's a local choral group who meet here. There are events on in the local churches and we keep programmes for local theatres and cinemas so people can find out what's going on. We have collection boxes and so on to raise money especially for local charities. We get phone calls literally once or twice a week saying can you do this, that or the other.' Landlady, rural pub, Hertfordshire

#### Another told us:

'We do a lot of work with the local church. You hear a lot of bad things about pubs in the papers – corruption of the young and so on – but pubs are about community. The vicar works behind the bar once a year. We have sponsored walks and a music festival.' Landlord, rural pub, Gloucestershire

It is estimated that the average pub raises around £3,000 a year for charitable causes, although this is probably below the average for community pubs. Punch Taverns has calculated that its pubs raise an average of £3,369 a year each for charity, which amounts to £120 million each year (APPBG 2008).

## 3.6 Public services

In rural areas in particular, community pubs are becoming the host for a range of important public services on which local residents depend. At the more informal end the regular pub community can provide an important network of social support, with people able to borrow things from one another, look out for one another, and even get advice and counselling over a quiet beer:

'There's a bloke who comes into this pub who is 87 years old. He's been drinking in this pub since Bobby's dad ran the pub (pre-war). He comes down on his little scooter thing. If Wendy or Bob don't see him, or if any of the drinking community don't hear from him, someone will always be monitoring where he is.' Man, village pub, Cambridgeshire

'We're all customers; they've got a business to run. But we ain't just customers, we're friends. If I needed something, he'd help me out. Wendy I'll confide things to. That's what makes a pub.' Man, village pub, Cambridgeshire

'We do community activities of various kinds. There was a village newsletter sponsored by Help the Aged which we produce now. We provide an inter-village post: people bring their Christmas cards down here and people can pick them up. We have a notice board for people to advertise their trade. We keep stuff for the neighbours when they are not in. We do a discounted meal for the OAPs on a Thursday.'

Landlord, village pub, Essex

Pubs also act as places where people can find out about local trade and where business takes place:

'The other thing is for local tradesmen and business people, they connect with each other, there's a lot of discussion of business issues. And when people are looking for tradesmen, quite often we get asked, do you know, can you recommend a such and such? Between us and between the customers themselves.'

Landlady, rural pub, Hertfordshire

'It's actually a bit of a business centre as well. There are people who are in here who can get linked with a job or buying a property, you can interact in that way.'

Man, inner city pub, Hackney, east London

More formally, a number of pubs, particularly in rural areas, are delivering important public services, such as running the local shop, taking over a threatened local post office or providing access to broadband internet. The Pub is the Hub scheme is a volunteer-run organisation that for the last seven years has encouraged rural pubs to diversify, such as through co-locating services, and supports hundreds of such schemes around the country (see box 3.1). These can help preserve vital local amenities, but also tend to increase footfall through the pub and help keep it viable.

'We've run the post office from a spare room for the last six or seven years. We were spared the axe. It's separate from the pub and is generally used by the older people. Financially, we don't depend on it. But it's there if we needed it.'

Landlord, village pub, County Durham

'It's the main meeting place; we're a small village, everyone knows each other. The younger ones come in to use the computer because we don't get good broadband up here.' Landlady, village pub, Yorkshire Dales

While diversification is important, one licensee insisted that a pub should always remember that its primary purpose is to facilitate social drinking:

'Basically, people just want to come in and have a drink – it is a centre for the community – but you don't want to have to trip over post offices and bike repair works to get into the pub. It's still important for a pub to be a pub.'

Landlord, village pub, Gloucester

#### Box 3.1: The Pub is the Hub scheme

Pub is the Hub was set up in 2001 through Business in the Community's Rural Action Programme (launched by HRH the Prince of Wales). It encourages breweries, pub owners, licensees and local communities to work together to help retain and enhance rural services in isolated rural areas and support rural pubs. It does this by finding ways in which pubs can diversify their offer and increase their social and community role.

There are additional services that can be provided through village pubs.

- Better provision of food and drink: This is the core skill of the licensee and their staff. Sometimes simply changing the offering and the style of food and drink can turn around the viability of the pub.
- Additional retail uses: Many post offices and village stores have closed. Pub is the Hub has strong working relationships with the Post Office and Spar Convenience Stores to help to provide additional outlets for their goods and services.
- Additional facilities: There are many ways to improve the usage and viability of pubs.

### Examples include:

- Church services
- Parish/local club and society meeting place
- Local pensioner meal support operation
- Pharmacy collection point
- Dry cleaning, laundry deposit and collection point
- Provision of a crèche facility
- Delivery point for goods bought online
- Fitness/small gym facility
- Art and craft gallery
- Outlet for farm produce or other locally produced goods.

Source: http://www.pubisthehub.org.uk

## 3.7 Cultural value

Pubs – or at least pubs with certain kinds of characteristics – are felt by many people to have a cultural as well as a practical community value. This is because the traditional community pub is felt to offer certain things that are becoming rare in a society being shaped by global commercial pressures.

Running through much writing about pubs are the twin themes of national identity and loss: the idea that a traditional British institution is under threat. Reflections on the state of the British pub combine a peculiar but culturally resonant mix of small 'c' conservatism (the preference for tradition and continuity, and an opposition to 'modernisation') and anti-capitalism (an opposition to the 'McDonaldisation' of the pub. the rise of the big chains, associated with globalisation and big commercial interests) (see, for example, Hutt 1973, Boston 1975 and Kingsnorth 2008).

Related themes emerged strongly in our three focus groups held with pub regulars. It must be said at the outset that these focus groups took place in fairly traditional community pubs and the participants were mostly middle-aged and male. Therefore, their views cannot be taken as representative of the pub-going population as a whole, never mind those people who do not visit pubs regularly. However, the strength of feeling expressed in these groups about the loss of the traditional pub was striking and is worthy of reflection in this report.

First, these pub-goers clearly felt that their pubs offered something traditional: a continuity with and a connection to the past that has value and is felt to be under threat more widely. These participants felt that too many pubs were being 'modernised' by breweries and pub companies, making them too similar to each other.

'I grew up in the 1970s and 1980s and I still think this holds a tradition of being a friendly, down to earth sort of pub, none of this unfriendly bar staff, minimalist décor and chemical beer.'

Man, inner-city pub, Hackney, east London

'It's an organic, battle train of a place ... the floor will be done eventually. In another fifty years.'

'And as long as we can keep the property developers away.'
Two men, inner-city pub, Hackney, east London

'It's a bit of a '50s throwback ... which means that it hasn't been contaminated by the thinking of the brewers and their stupid idiotic interior designers and bloody marketing arseholes.'

Man, village pub, Cambridgeshire

'It hasn't been 'improved'.'

Woman, village pub, Cambridgeshire

'It's still old England, with old-fashioned values and old-fashioned quality.'

Man, village pub, Cambridgeshire

This traditional quality also lends the pub an authenticity that these participants valued. The traditional community pub has developed from the bottom up, as opposed to being designed by people with no connection to the local area beyond a commercial interest in the local drinks market.

We know that commercial motives tend to drive towards standardisation, as we have seen with the rise of so-called 'clone towns' (NEF 2006). Whatever its causes, it is a trend that the pub regulars we spoke to did not like.

'Most of the pubs that I go to have something slightly unusual about them, slightly quirky, might be for the beer or there's a pub down the road where the landlord is a real character and he does good beer as well, and another one that does good food. But there's a fourth pub that I used to drink in – a Young's pub – it was interesting, the landlord had been there forever, a little bit tatty, a little bit of a boozer. They went in there and got rid of the landlord. Made the place over with sofas and laminate floors and music and they've just taken the 'right, this is what we're going to do to all our pubs', apply the marketing model that comes out of headquarters. And you go down any high street and they're all the same, we're just destroying the uniqueness. That's just symptomatic of our country: 'giving people what they want'.'

Man, rural pub, Hertfordshire

'They're stripping things of character.'

Man, rural pub, Hertfordshire

'Wetherspoons try very hard to be accommodating and all that. but it just don't work. It's like drinking in a bloody McDonalds or something.'

Man, inner-city pub, Hackney, east London

An important driver behind this sense of authenticity is the fact that the licensees of all three of these pubs were local people, who owned the pub independently.

'[I like the pub because it is] owned by the people who live here, who live above it.'

Man, village pub Cambridgeshire

Three men in the inner-city pub in Hackney told us they liked the fact that the pub is: 'independent'; free from 'corporate fucking strategists' and 'brewery-stroke-hotel management companies', and the fact that 'the gov's in charge'.

One further connected theme that emerged from the focus groups was the idea that the pub represented one last shelter from the changes of the modern world. The traditional community pub is seen as a bastion, a last redoubt:

'People do like the older feel to a pub anyway. If it was all metallic and glass model bar, that's not what we want. This is a bastion, and we want to keep it.'

Man, inner-city pub, Hackney, east London

'This pub from a local point of view is the last bastion.' Man, village pub, Cambridgeshire

This importance of the pub as representing something authentic and traditional runs alongside a hostility among drinkers of real ale<sup>3</sup> to the standardisation and 'gassing up' of beer and the loss of regional breweries. For example:

'There's a conspiracy of the big breweries to ensure consistency: if you take a pint of beer and it's delicious, then put gas in it and it'll ruin it ... Years ago you could go into a pub and if you see a pump at the bar, you were virtually guaranteed a decent pint of beer. But not any more. I've walked out of pubs when I've seen this white rise of disappointment rise up. I'm not drinking that, I won't accept it.'

Man, rural pub, Hertfordshire

<sup>3</sup> This term was coined by CAMRA in the early 1970s to differentiate between the big brewers' processed beers and beers brewed using traditional ingredients and left to mature in the cask from which they are served in the pub through a process called secondary fermentation.

One response to these concerns is to say that many people choose to drink in chain pubs, wine bars and gastro-pubs with modern interiors. If traditional pubs are in decline, this is because people are not drinking in them. However, the focus groups make clear that there is value in having diversity in our drinking places. There is clearly a constituency for a certain type of traditional pub, one rooted in the community through the licensee, with its own organic design and décor, independently owned, retaining important inherited characteristics from its past. The combination of the ownership of the majority of pubs by a handful of large pub companies alongside the commercial pressures to achieve high-volume sales through standardisation mean that a significant group of consumers risk losing something that they value and that is important for their quality of life.

# 3.8 Summary

This chapter has shown that pubs matter to our communities in various ways. They act as hubs through which local social networks can be strengthened and expanded. Pubs generate more jobs and more government revenue per litre of beer than beer sold in shops and supermarkets. While town centre bars and a small minority of badly run pubs can cause problems of alcohol-related disorder, the vast majority cause no such problems. If anything, it is preferable that people should drink in the controlled environment provided by a pub. While they remain biased towards men, younger people and people with higher disposable incomes, pubs are nevertheless an important local social institution for encouraging people to mix with others from different backgrounds to their own. They enrich local civic life by hosting meetings of local clubs and associations, and promoting local charities and events. They provide directly a range of local public services, from the informal social support to members of the drinking community, to the provision of post offices and village shops in rural areas. Community pubs of a certain type also have a cultural value: they represent something authentic and traditional in the face of powerful commercial and market pressures towards standardisation and 'clone pubs'.

So, we have shown that pubs matter. The next chapter goes one step further and seeks to quantify through a 'social return on investment' methodology the wider social impact of a sample of five community pubs.

# 4. MEASURING THE SOCIAL VALUE OF COMMUNITY PUBS

This book has argued that pubs can have a positive impact on the communities they serve. Chapter 3 presented evidence from national surveys and focus groups showing that pubs can bring communities together, strengthen social networks, and provide a number of essential services. Pubs, therefore, do not just have an economic value, they also have a social value to their surrounding areas.

The social value of pubs is often overlooked by policymakers. This is because official statistics only include benefits that can be captured in financial terms, such as the number of people employed by a pub, or the taxes it generates. Many important social benefits are missed out because they cannot be quantified in this way.

The problem of capturing benefits that can't be expressed in financial terms is common to many policy areas. For example it is hard to quantify the benefit of an improved environment, or of stronger community cohesion. In response to this challenge, a new methodology has been developed to try and capture the 'non-financial' value of an activity or business. The methodology is known as 'social return on investment' (SROI), and it enables people to assess the impact of an activity in a more complete way.

SROI is therefore a useful tool for measuring the social value of community pubs. It can help us identify which pubs have a positive (or negative) impact on their communities, and to establish the size of that benefit. IPPR tested the methodology on five community pubs in different parts of England and Wales. The aim was to test how SROI can be applied to the pub trade, and provide a tool for any communities that wish to replicate the analysis for their own pubs. This chapter explains how to conduct an SROI analysis, and provides a worked example for the Land of Liberty, a pub in Hertfordshire. It then summarises the findings of SROI analysis for four other pubs.

#### 4.1 About SROI

SROI is a way of understanding, measuring and reporting the social, economic and environmental value that is created by an organisation. It enables us to quantify the social costs and benefits of an organisation and express them in monetary terms, even if they don't actually have a price tag attached to them in real life.

SROI was pioneered originally by the Roberts Enterprise Development Fund, a San Francisco-based venture philanthropy fund. It has since been taken up internationally and has been developed in the UK by the New Economics Foundation (NEF 2007). In 2009 the Cabinet Office published a guide to SROI and called for not-for-profit organisations to use it to demonstrate their impact (Cabinet Office 2009). It is becoming an established methodology for calculating the full environmental, social and economic value being generated by an organisation. The following sections provide a guide for completing an SROI analysis for a pub.<sup>4</sup>

#### 4.2 Stage 1: Map the impact of the pub

The first step is to scope out the impact the pub is believed to have on the local community. This will help decide which things we want to measure. It will require speaking to the landlord and local residents to understand how the pub affects its local community. When mapping the impact of a pub you should try to answer the questions below.

- Who is affected by the pub? This might include the customers, the landlord, the wider residential community and local community groups. We call these the 'stakeholders'.
- What activities taking place at the pub affect the stakeholders? This
  will include obvious things such as social events and pub sports
  teams. It will also include less tangible things such as people using
  the pub as a place to pass on information about local events and
  services. We call these the 'activities'.
- What was the result of these activities? Remember to include both
  the positive and negative outcomes of an activity. So for example
  a social event at the pub might help to extend people's social
  networks and enhance community cohesion. However it might
  also generate noise that disturbs neighbours. We call these the
  'outcomes'.

When mapping the impact of the pub it is important to set the parameters for the study. This will help decide what is in scope for the analysis. For example you may decide you are only interested in the social impact of the pub, or alternatively you may only want to include its economic impact on the area.

#### Worked example: Land of Liberty, Hertfordshire

The Land of Liberty, Peace and Plenty is a pub in south west Hertfordshire. It serves a nearby village and has about 200 regular customers. The following SROI analysis only includes the *social* impact the Land of Liberty has on its community. This is because the focus of this report is on the social value of pubs. Of course the pub also has an important impact on the local economy and environment: for example, by employing staff and buying goods from local businesses. However these were beyond the parameters of our research project.

<sup>4</sup> The SROI methodology described in this chapter was adapted from Cabinet Office 2009.

#### Table 4.1 Impact map for Land of Liberty, Hertfordshire

The first stage of the analysis involved spending a morning in the Land of Liberty to interview the landlord and witness the work of the pub. We also developed a questionnaire for the landlord to complete that required her to survey her regulars. Using this information – as well as the research presented earlier in this book – we were able to develop the impact map below.

Stakeholders	Activities	Outcomes
Customers	Play board games	Strengthened friendship; fun
	Play darts	Strengthened friendship; improved darts skills; fun
	Play boules	Strengthened friendship; improved boules skills; fun
	Raise money for charity through raffles, book sales, sponsored events	Increased resources for charity work
	Use free wireless computer network	Improved access to information and communications
	Made new friends	Improved wellbeing; strengthened community ties; reduced risk of social isolation
	Regular informal social contact	Reduced risk of social isolation; strengthened community ties
	Took part in quizzes	Improved general knowledge; fun
	Brewery tour	Strengthened community ties; fun; improved knowledge about local businesses and products
	Monthly book group	Improved knowledge of literature; fun
	Monthly film group	Improved knowledge of film; fun
	Use cash-back service	Improved access to banking services
	Receive lifts home from landlord	Reduced drink driving; safer transport
	Drink-related health problems, ambulance call-out	Pressure on ambulance services; poor health
Local residents	Scout and church groups use pub for meetings	More active community groups
	Morris dancing performance	Strengthened community ties; entertainment; strengthened local traditions
	Neighbourhood Watch coordinated by pub	Reduced fear of crime
	Flyers and posters advertising local events, businesses and services	Access to information about local events, businesses and services

	People gain work or practical help as a result of conversations in the pub (eg gardening, roofing, mechanic, graphic design, IT support, career advice, borrowing camera)	A better flow of information about local businesses, services and informal help
	Motor show	Strengthened community; pride at displaying cars
Local businesses and organisations	Use pub car park for secure parking	Peace of mind, reduced fear of crime
	Display flyers and posters in pub	A better flow of information about local events, businesses and services.
	Use pub car park for large church services	Reduced risk of accidents from on-street parking; easier access to church
	Customers and landlord help researching local history for village play	Improved knowledge about local area
	Local businesses share information about 'problem customers'	A better flow of information about local business issues; reduced risk of 'problem customers' in pub
Commuters	Commuters use pub like a service station (eg for toilets, baby changing, baby feeding)	Improved convenience for basic services
	Drivers risk hitting pedestrians walking to pub (no pavement and blind corner)	Increased risk of traffic accidents and injury

Black text = positive impact; orange text = negative impact

# 4.3 Stage 2: Check for double counting, deadweight, marginal outcomes, and drop-off

When conducting SROI analysis, we need to be sure that we do not magnify the impact that a pub has. There are three things to be wary of:

- Double counting: It is possible that some outcomes are listed twice, because they accrue to more than one stakeholder. It is important not to count the value of the same outcome twice.
- Deadweight and attribution: It is possible that some outcomes
  would have occurred without the pub being there. It could be that
  the outcomes were not the result of anything the pub did; or the
  activities could have taken place somewhere other than the pub.
- Marginal outcomes: There may be some outcomes that are simply too small to be worth collecting data on. It would be too timeconsuming to take these marginal outcomes into account.

In some SROI analyses it is also important to think about how long an outcome will last. It may be that an activity can have an impact that lasts for several years, and you want to be sure to capture its full benefit. For example an early years centre might set children on a different path in life, and have an impact on a child that lasts for 10-15 years. Of course the impact of that activity will decline over time, as other things begin to play a more important role. We call this 'drop-off'. On the other hand, many activities will only produce benefits each time they happen.

The second stage of SROI involves going through the impact map and removing any outcomes that could lead to double counting, deadweight or marginal outcomes. It also involves identifying the duration of each benefit and when that benefit will cease.

#### Worked example: Land of Liberty, Hertfordshire

In our worked example, one case of double counting was identified.

The outcome 'improved access to information about local events. businesses and services' – which was a result of flyers and posters being displayed in the pub – was counted for both 'local residents' and 'local businesses and organisations'. This outcome should only be counted once.

Four cases of deadweight and attribution were also identified.

- The use of a wireless computer network by pub customers. Given the rapid expansion of internet access to homes and mobile phones, it was not clear that the pub was solely responsible for this outcome: it would probably have happened without them offering wireless computer network access.
- The risk of drivers hitting pedestrians on the road. The risk of cars hitting pedestrians is not solely the result of customers walking to the pub. It is not possible to attribute this to the pub.
- Local community groups using the pub for meetings. It was assumed that these groups could have used other venues (for example, the church or scout hall) for their meetings. We therefore assume the value these groups place on meeting in the pub is the additional money they are prepared to spend in order to meet in the pub, instead of their own venues.
- The activity 'regular informal social contact' was linked to the outcome 'reduced risk of social isolation'. This outcome could not only be attributed to the work of the pub, as many customers could get social contact in other settings such as their workplace, cafes, homes etc. We therefore only count this outcome for customers who say they would have nowhere else to socialise if the pub closed.

These changes to the impact map are taken into account in table 4.2 below.

### 4.4 Stage 3: Identify indicators

Indicators are ways of knowing whether change has happened. After completing the impact map, we need to choose indicators that will enable us to measure the outcomes. This will help us to quantify the impact a pub has. For example, an indicator of whether a pub has contributed to extended social networks might be the percentage of pub-goers who said that they had made a new friend in the pub. In another example, an indicator of whether a pub has helped people exercise and have fun might be the number of people playing in the pub sports team.

At this stage, it is necessary to collect data for a consistent period of time. For the pubs in this study, indicators were collected for the 12 months before the SROI was calculated. We are therefore measuring the social value each pub had on its community over the course of one year.

#### Worked example: Land of Liberty, Hertfordshire

A number of indicators were chosen to help measure the outcomes identified in table 4.1 above. A questionnaire completed by the landlord, which also required her to survey her regular customers, was used to collect the data for each indicator. This data is presented in table 4.2 below.

#### 4.5 Stage 4: Putting a value on the outcomes

The final stage of analysis is to attach a financial value to each outcome. This involves assigning a monetary value to things that do not have a market price.

The process of 'valuation' happens in markets everyday, as people establish how much value they attach to a good and therefore how much they are prepared to pay for it. So, for example, if you are selling a house you have to come to an agreement about what it is worth with a potential buyer. The challenge in SROI is to extend this process to goods that don't traditionally get traded and therefore don't have prices attached to them. So, for example, we need to find a way of attaching a financial value to goods such as stronger communities and better flows of information. The way this is done is to assign a 'proxy' or 'equivalent' value to each outcome. There are a number of ways to calculate proxies, outlined below.

- How much would it cost somebody to recreate an outcome if they
  had to pay for it themselves? For example, how much would it cost
  somebody to recreate the fun of playing darts?
- How much do people spend on similar types of activities? This
  gives an indication of the value people place on them. For example,
  how much do people spend on 'better health'?
- How much would people be willing to pay in order to achieve one of the outcomes?

 What are the cost savings that result from an activity? For example, reduced social isolation can reduce mental health costs.

These proxies do not mean that the outcomes have some kind of actual monetary worth. They merely help illustrate the overall impact of the pub by putting all of the outcomes into the same unit of analysis: money. It is important to report exactly which proxies you use and where you found the data for them, so that people can see clearly how you calculated the pub's impact.

Once the proxies have been identified, all that remains is to calculate the value of each outcome and then add them together to find the total social impact of the pub. It is important to remember to subtract any negative outcomes from the total.

In some forms of SROI, the total value of the outcomes is compared with the inputs in order to calculate the overall return on investment. However, as this study was only concerned with an isolated number of outcomes over a short period of time, our analysis focuses on the total value of the outcomes alone. It was not possible to identify how much was invested specifically for these outcomes over this period of time.

#### Worked example: Land of Liberty, Hertfordshire

Proxies were identified for each of the outcomes listed in our impact map. Some of these were easy to identify, for example the amount of money raised for charity already had a financial value attached to it. Others were more complicated, for example the reduced risk of social isolation required reading academic research into the benefits of social contact for people's mental health. The majority of proxy values in our worked example were calculated using the price people are prepared to pay for recreating an equivalent outcome.

Table 4.2 shows that in the 12 months preceding our analysis, the Land of Liberty generated just over £59,200 worth of social value for its surrounding community.

Facing page
Table 4.2
SROI for Land
of Liberty,
Hertfordshire

Land of Liberty, Hertfordshire (black text = positive impact; orange text = negative impact)

Stakeholder	Activities	Outcomes	Indicator	Proxy value	Total impact (£)
Customers	Play board games	Strengthened friendship; fun	Number of people who regularly played board games = 12	Cost of buying board games to play at home = £25	300
	Play darts	Strengthened friendship; improved darts skills; fun	Number of people who regularly played darts = 8	Cost of playing at local darts club 12 times per year= £34 http://www.rileys.co.uk/Default.aspx	272
	Play boules	Strengthened friendship; improved boules skills; fun	Number of people who regularly played boules = 10	Cost of joining a petanque club = £25 http://www.petanque.org/clubinfo/country/ United+Kingdom/20	250
	Raise money for charity through raffles, book sales, sponsored events	Increased resources for charity work	Amount of money raised for charity = £15,000	Money raised for charity $= £15,000$	15,000
	Made new friends	Improved wellbeing; strengthened community ties; reduced risk of social isolation	Number of customers who say they have made a new friend while at the pub = 140	Annual cost of joining a social club = £99.50 http://www.roundtable.co.uk	13,930
	Regular informal social contact	Reduced risk of social isolation; strengthened community ties	Number of customers who say they have nowhere else to socialise, apart from the $\operatorname{pub} = 22$	Value of befriending schemes for socially isolated people = £300 per person per year http://www.pssru.ac.uk/pdf/dp2772.pdf	6,600
	Took part in quizzes	Improved general knowledge; fun	Number of people taking part in pub quiz = 350	Cost of playing on a pub quiz machine = $£12$ (assuming $£1$ /play, two-hour period).	4,200
	Brewery tour	Strengthened community ties; fun; improved knowledge about local businesses and products	Number of people who attended brewery trip = 30	Additional cost of attending a brewery tour as individuals = £5 http://www.tringbrewery.co.uk/brewerytours.html	150
	Monthly book group	Improved knowledge of literature; fun	Number of people who attended monthly book group = $8$	Cost of an equivalent adult evening class = £75 http://hertfordshire.floodlight.co.uk/hertfordshire/courses-classes-lessons/subject/qualification/study/region/16180339/220706/100/domain.html	009
	Monthly film group	Improved knowledge of film; fun	Number of people who attended monthly film group = 6	Cost of an equivalent adult evening class = £75 http://hertfordshire.floodlight.co.uk/hertfordshire/courses-classes-lessons/subject/qualification/study/region/16180339/220706/100/domain.html	450
	Use cash-back service	Improved access to banking services	Number of times customers used cash back service = 312	Cost of roundtrip drive to nearest cash point one mile away = $$E0.80$ http://www.hmrc.gov.ul	249.60
	Receive lifts home from landlord	Reduced drink driving; safer transport	Number of times landlord gave lifts to customers = 36	Cost of taxi fare for 1.2 mile journey to station = £3.41 – http://taxiroute.co.uk/	122.76

	Drink-related health problems, ambulance call-out	Pressure on ambulance services; poor health	Number of customers suffering drink- induced health problems while at pub = 1	Average cost of ambulance call-out for 2009/10 = 2220 (NAO data) http://www.connectingforhealth.nhs.uk/ systemsandsen/ices/pathways/news/fullreport.pdf	(220)
Local residents	Scout and church groups use pub for meetings	More active community groups	Number of times scout and church groups use pub for planning meetings = 10	Additional cost of holding meeting in pub rather than own venue = £17.50 (cost of five drinks at average of £3.50/drink)	175
	Morris dancing performance	Strengthened community ties; entertainment; strengthened local traditions	Number of people attending morris dancing performances = 75	Cost of paying to attend semi-professional folk dance performance = £11 http://www.berkshirebedlam.org/index.html	825
	Neighbourhood Watch coordinated by pub	Reduced fear of crime	Number of people receiving Neighbourhood Watch newsletters and notices = 75	Standard value for fear of crime (taken from NEF 2011; 24) = £110.50 http://www.neweconomics.org/sites/neweconomics.org/files/Degrees_Of_Value.pdf	8,287.50
	Flyers and posters advertising local events, businesses and services	Access to information about local events, businesses and services	Number of posters, flyers and newsletters advertised through the pub = 11	Cost of advertising in local magazine/paper = £55 http://www.watfordobserver.co.uk/advertising/tradeservices	909
	People gain work or practical help as a result of conversations in the pub	A better flow of information about local businesses, services and informal help	The number of people who gained work or practical help as a result of conversations in the pub = 124	Assuming activities last an average of four hours and are valued at UK median wage of £12.63/ hour = 50.48 – Data from ONS Annual Survey of Hours and Earnings: http://www.cns.gov.uk/ons/dcp171778_241497.pdf	6,259.52
	Motor show	Strengthened community; pride at displaying cars	Number of people who attended motor show = 55	Cost of attending a small classic motor show = $£5$ http://www.classicshowsuk.co.ulk/index.asp	275
Local businesses and organisations	Use pub car park for secure parking	Peace of mind, reduced fear of crime	Number of days local businesses used pub car park = 7	Cost of paying for local parking = £3 http://www.threerivers.gov.uk/Default.aspx/Web/ CarParks	21
	Use pub car park for large church services	Reduced risk of accidents from on-street parking; easier access to church	Number of cars who used pub car park for church events = 28	Oost of paying for local parking = £3	84
	Customers and landlord help researching local history for village play	Improved knowledge about local area	Number of hours pub staff and customers spent helping to research local history = 12	Cost of commissioning history researcher = £40/ hour – http://www.susanmooreresearch.co.uk/ en-GB/charges.aspx	480
	Local businesses share information about 'problem customers'	A better flow of information about local business issues; reduced risk of 'problem customers' in pub	Number of times landlord swapped information about problem customers with other businesses = 3	Annual membership of a business networking organisation = £200 http://www.4networking.biz/	200
Commuters	Commuters use pub like a service station (eg for toilets, baby changing, baby feeding)	Improved convenience for basic services	Number of cars that left M25 to use pub like a service station = 365	Average cost of paying for public convenience = £0.25	91.25
				Total social impact of Land of Liberty:	£59,207.63

#### 4.6 Limitations

When testing the SROI methodology on five case study pubs, a number of limitations with the methodology became clear. The biggest limitation was that it was hard to calculate the negative impact pubs have. By only speaking to pub landlords and customers, we were unlikely to hear from people who have been impacted negatively by a pub. For example we could not capture if regular drinking in the pub had put a strain on family life. These costs tend to be hidden from view. Nevertheless some landlords were open about potential negative impacts, such as the need to call an ambulance for a drunken customer, receiving an official noise complaint, and causing congestion when customers parked on the road. Where possible, we recommend future SROI analyses should interview members of the local community that do not visit the pub in an attempt to get a more rounded picture.

On the other side of the coin, it is likely that we didn't capture the full positive impacts of each pub either. For example we did not count people hosting celebrations (such as wedding receptions) as a social impact, because it was assumed these celebrations would have been held elsewhere if the pub was not present. However it is possible to argue that having a public place to celebrate life events is important to communities.

A second limitation with the methodology was that it is time-consuming. It required the landlord to survey customers in order to find how the pub had impacted on them, for example asking them if they had made new friends at the pub. It also required the landlord to complete a questionnaire quantifying how many people took part in pub activities. Some of the landlords we spoke to did not usually record this information and could not dedicate the time to complete it. Where possible, we recommend future SROI analyses remove some of the burden on landlords by visiting the pub and collecting the information directly.

A third limitation concerns the theory behind SROI: using proxies to give social goods a monetary value. SROI proved useful for capturing the exact mechanisms through which pubs can influence their communities and for quantifying them in a way that everyone can understand. However there is a danger that this information is used to spread a market logic into the area of social and community impact. It is important to remember that the point of these case studies is to illustrate that pubs have a wider benefit than the amount of profit they generate. They should not be used to start valuing or trading social goods in market terms.

#### 4.7 Case studies

In order to test the SROI methodology, we analysed the social impact of five community pubs in different parts of the country: Hertfordshire,

Yorkshire, North Wales, Gloucestershire, and Bedfordshire. The aim was to identify specific examples of how pubs impact on their local communities, and to develop a methodology that enabled us to capture this information.

The worked example of the Land of Liberty, above, gives a detailed explanation of the methodology used. The boxes below summarise the findings for all five of our case study pubs. The complete SROI analyses for each pub are available in appendix C.

#### Box 4.1: Land of Liberty, Hertfordshire

The Land of Liberty. Peace and Plenty has about 200 regular customers. The pub serves a small village of less than 1,000 people, but it also gets customers from the nearby town of Chorleywood and from drivers leaving the M25.

The Land of Liberty is a 'typical local', relying on the sale of real ale for most of its business.

The pub clearly makes an important economic contribution to the area. It employs three full-time members of staff, three part-time staff, and spends over £5,000 a month at local suppliers.

But the SROI analysis revealed that the pub also makes an important social contribution to the local area. According to landlord Gill, many of the local customers use the pub 'like a lounge', coming to socialise, relax, read, play games or work. As a result many of the customers have made new friends at the pub. and many of them receive help or advice through conversations with other customers. The pub also lays on activities – from book groups to morris dancing – that enable people to pursue new interests and build a sense of community. There are countless ways in which the pub supports local organisations, such as providing free parking, hosting meetings, raising money for charity and convening the village Neighbourhood Watch.

The SROI analysis valued the social impact of the Land of Liberty to its surrounding area over the last year at approximately £59,200.

#### Box 4.2: Old Spot Inn, Gloucestershire

The Old Spot was one of the larger pubs in our survey, with 800 regular customers located in a community of about 8,000 people. The pub relies on serving both food and real ale for its income. The Old Spot prides itself on using local suppliers: last year it spent just under £100,000 on local products. It employs 12 staff, seven of whom are full-time.

The Old Spot is located in a very active community, and the pub plays an important part in this. It is a hub for amateur sports, with cricket, tennis and a fun run all being organised by the pub. It also contributes to the cultural life of the town, providing a space for local musicians to practice and perform. The highlight of the year is 'celebrity chef night' when a regular customer is allowed to take over the kitchen for the evening! These activities all help to provide new experiences to local residents and build a strong community spirit. Like the other pubs in our study, the Old Spot helped to support other community groups by providing a space for meetings, displaying posters and raising money for charity.

The SROI analysis valued the social impact of the Old Spot Inn to its surrounding area over the last year at approximately £120,300.

#### Box 4.3: Ye Old Sun Inn, Yorkshire

The Ye Old Sun Inn is located in the smallest community in our study, a village of just 250 people in rural Yorkshire. However as a destination food pub, it attracts customers from a much wider area. Landlords Kelly and Ashley are known for the quality of food, and the pub is a venue for chef demonstrations, weddings and other events. As a result the pub employs a large team of 20 staff, six of whom are full-time.

While the business relies on serving meals to people from outside the village, the pub also provides important services for local residents. As the village has shrunk in size it has lost many important services and the pub has had to fill the gap. As Ashley explains: 'there is very little in the way of services – not even street lights – we have to provide the lighting for the old fella that walks home on a night after his beer!' The pub has become an important hub for services in the community, acting as a local shop, bakery, and even providing a meals-on-wheels service for one elderly gentleman.

The SROI analysis valued the social impact of the Ye Olde Sun Inn to its surrounding area over the last year at approximately £17,900.

#### Box 4.4: The Swan Inn, Conwy

The Swan Inn was one of the oldest pubs in our study, having served the residents of Llanfairtalhaiarn in North Wales for over 200 years. In remote parts of the UK like this, local institutions such as pubs take on an important role. While the village is lucky enough to still have a shop, the pub is able to offer many informal services such as holding people's spare house keys and collecting parcels if nobody is at home to receive a delivery. These informal services can make people's lives a lot easier. The pub also provides a place to relax and socialise in the village, offering pool, darts and dominoes. Conversations people have in the pub can help to spread information about local events and services, acting like a 'glue' to bind the community together.

The SROI analysis valued the social impact of the Swan Inn to its surrounding area over the last year at approximately £21,000.

#### Box 4.5: White Horse, Bedfordshire

Located in a large residential suburb near the University of Bedford, the White Horse serves a different sort of community to the other pubs in our study. It shows that a pub in a more populated area with a higher churn of customers can also have a positive social impact on its community. The pub provides a space for a wide range of activities: residents can practice and perform music, local businesses attend networking breakfasts, students come to study, and the Women's Institute holds regular meetings in the pub. One of the biggest impacts the pub had last year was to raise £32,500 for charity. The pub also plays a wider role supporting the local pub trade by training new licensees and convening a Pubwatch group to discuss local business issues.

Our SROI analysis valued the social impact of the White Horse to its surrounding area over the last year at approximately £71,900.

## 4.8 Summary

This chapter has shown that it is possible to measure in a more precise way the social value that an individual pub generates. This type of methodology could be employed by publicans seeking to apply for third sector grants, for example. Or it could be employed by local authorities in seeking to determine which pubs in their area could qualify for business rate relief. We hope that the methods used in this book can help pubs demonstrate the wider impact they have in their communities.

# 5. TIME FOR CHANGE

This report has so far made two arguments: first, community pubs are working within increasingly tight margins and are closing at historically high rates. Second, these pub closures do not simply affect licensees but have a wide social impact, too.

This chapter asks what needs to change if we are to put these community pubs on a sounder footing and give them a chance to succeed.

## 5.1 The case for change

Government is not to blame for all the problems facing community pubs. The industry itself needs to change and in particular the relationship between the pubcos and their tenants needs reform. There is also a great deal that pubs can do themselves to try to get through this recession, through diversifying what they are offering prospective customers.

Nor is it the job of government to support businesses that are selling products people no longer wish to buy.

However, the policy framework as it currently stands is hindering rather than helping community pubs. There are three main flaws with the current approach.

- The current policy framework is far too indiscriminate. Rightly, the government is concerned with reducing crime and promoting public health.
  - However, in order to do this it has increased alcohol duties and brought in new regulations that, because of the size of their operations, have hit community pubs harder than the town centre bars that are most associated with the problems caused by excessive drinking. We need a more nuanced approach that targets the 'problem' drinking places and rewards and incentivises pubs that play a positive role in their communities.
- The policy framework is counter-productive. By making beer through the on-trade channel more expensive, while allowing it to be undercut through discounted sales in the off-trade, we are encouraging more people to drink, often excessively, outside the controlled environment of the pub.

Furthermore, beer sold through the off-trade generates less tax revenue and creates fewer jobs than beer sold in pubs. In these ways the policy framework runs directly counter to important public policy objectives.

Policy fails to recognise that very many pubs are more than just businesses, but also perform important community functions which if lost can have a serious impact on the quality of local community life. The community pub therefore requires greater recognition in legislative and policy terms as an important local amenity.

#### 5.2 Recommendations

The following recommendations aim to provide greater support for the majority of well-run community pubs that bring so many of the benefits described in this report and that are currently struggling.

#### 5.2.1 Business rate relief for 'centres of community'

Pubs currently pay business rates like any other business, in a way that does not recognise the wider community role they play. Some pubs can benefit from rural rate relief of 50 per cent if they are the last pub in the village and they have a rateable value of under £10,500. There is an additional discretionary relief that a local authority can make available to such rural pubs where they are felt to benefit the community.

There is no reason why this should not apply to urban and suburban pubs as well, given the community contribution that we know many of them make. Indeed, rather than just refer to public houses, the government could introduce mandatory 50 per cent business rate relief for any business that also acts as a centre of community. This would help those pubs that perform the vital community functions we have described and also creates an incentive for other pubs to expand their local community role. Box 5.1 sets out the criteria such a centre of community would have to meet.

#### Box 5.1: Recommended criteria for business rate relief for a centre of community

There should be a mandatory 50 per cent rate relief for a premises occupied by a business that is also a centre of community.

A centre of community should fulfil all of the following criteria. It should:

- be a place in which local social networks are significantly strengthened and extended
- be a place in which people from different backgrounds mix and socialise to a significant extent

- provide important local public services, such as a post office, general store, internet access, a pharmacy collection point or free use of its toilet facilities
- have regular charitable fundraising taking place on its premises
- be used for meetings of local groups (for example, sports, cultural, political, business and voluntary groups)
- not cause significant problems of noise nuisance or crime, as certified by the environmental health department and the local police.

The extent to which these criteria are met can be measured using the SROI methodology set out in chapter 4 of this report. The research for the SROI study should be carried out by an independent group according to Communities and Local Government guidelines.

Mandatory relief should be granted by the local authority where the SROI research establishes clearly the business as a centre of community.

#### 5.2.2 Eligibility for third sector finance to develop the communityoriented side of the pub business

We have argued that many pubs are not just retailers but also make an important community contribution.

This raises the issue of why such pubs should not be able to apply for third sector grants or loans. This should not require any change to policy because pubs could under current rules apply to become community interest companies (CICs), which are eligible for some third sector funding. This is a new legal entity established by the government to promote social enterprise (see box 5.2 for details). It might be an attractive model for community pubs because it recognises that they are businesses rather than charities, allowing profits to be made, but also ensuring there is an overriding community benefit as well. It might be particularly attractive in cases where local people step in to buy their local pub to prevent its loss: in other words where the primary motivation is not to make money, but rather to retain a community institution.

Chapter 4 of this report showed how community pubs might be able to measure in monetary terms their wider social impact, using the SROI methodology. This tool should help community pubs demonstrate their wider social impact, which will be critical in applying successfully for third sector funding.

#### Box 5.2: Community interest companies

Community interest companies are limited by shares or guarantee. They are allowed to pay dividends to their shareholders and make profits, but must also operate in the interest of the community.

Their community orientation is in part secured through the 'asset lock' mechanism, which means that the firm's assets and profits have to be either retained within the CIC or transferred to another asset-locked organisation. This ensures they cannot be sold on for private profit and must be retained for community benefit.

Community interest companies are monitored by a national CIC regulator. There are currently over 800 CICs operating in the UK.

Source: www.cicregulator.gov.uk

#### 5.2.3 Reform planning law to protect community pubs

The status of community pubs as local amenities needs to be strengthened in planning law to prevent viable pubs being lost.

A mandatory viability test should be met prior to any application to change the use of the property from a public house to some other class of use. The CAMRA Public House Viability Test provides a model for this, setting out a number of key criteria for establishing viability including, for example, the potential local market, the existing competition and local transport links.

The government should close the loophole in the current law that allows developers to demolish a pub without permission for a change of use and then apply for a new use for a new building on the same site. This allows developers to bypass the existing protections and should be brought to an end.

#### 5.2.4 Ban the use of restrictive covenants

It has become apparent that some pub companies are putting in place restrictive covenants upon the sale of their pubs that prevent a property being used as a pub in the future. The government is currently consulting on banning this practice and we believe that it should move quickly to do so.

#### 5.2.5 Help for tenants to buy their pub

We know that the longevity of a licensee is critical to the success of any community pub. Our focus groups found that pub regulars like their pubs to be run by a person who lives locally and sees the pub as providing an important service to the community. We also know that the longevity of the licensee is critical in keeping any aggravation or trouble under control (Marsh and Fox Kibby 1992).

However, often pub companies or breweries sell pubs in clusters, giving existing tenants no opportunity to buy the pub. It is welcome that the government has now introduced a community right to buy for premises listed as assets of community value. What is needed now is legal and financial support for tenants to help them buy their pub.

# 5.2.6 Minimum pricing to reduce the price differential between the on and the off trade

The difference between the price of beer sold in the on and the off trades has led to more people drinking at home or in places other than licensed premises. As beer tax has increased, so too has the price of beer in pubs. The supermarkets are able to use their market power to ensure that increased duty is not passed on by their suppliers. They can also afford to sell alcohol at below cost and as a loss leader to entice customers through their doors and spend on other products.

Alcohol is not like any old commodity, because excessive consumption is damaging to health and contributes significantly to crime and disorder. This is why alcohol is taxed in the first place. There is therefore a case for preventing the sale of alcohol at very low prices. To do this a minimum retail price per unit of alcohol should be introduced.

The Scottish government is now implementing such a policy and in England the chief medical officer has voiced his support. Researchers at Sheffield University estimate that a minimum price of 40p per unit would reduce consumption especially among excessive drinkers and the young. While this would put up prices in shops and supermarkets, pub prices are already well above that level and would be unaffected. The policy could therefore help to close the price differential between the off and on trades, as well as ending irresponsible promotions (Scottish Government 2009).

# 5.2.7 Rebalancing the relationship between pubcos and their tenants

We have argued that the current policy framework is failing. However, pub closures cannot be laid at the government's door only. There is a great deal the industry itself needs to do to ensure the viability and sustainability of community pubs.

There is evidence that the beer tie and in some cases rent increases by pub companies have prevented otherwise viable pubs from succeeding. Opinion polls show licensees to be very concerned about the impact of the tie on their ability to compete.

The government should:

- introduce an independent arbitration system and a statutory code of conduct
- implement the recommendation from the Law Commission that Unfair Contract Terms Regulations should be amended to improve

- protection for the smallest and most vulnerable businesses (employing nine or fewer staff)
- require pub companies with more than 500 pubs offering commercial FRI leases over a period of time to provide flexibility to lessees including a guest beer option and an option to become free of tie accompanied by an open market rent review
- support efforts to make it harder for pub companies to mislead potential lessees on business costs and turnover
- support moves towards greater market transparency by requiring pub companies to co-operate with the creation of a pub rents database, and to publish their wholesale price lists and details of discounts paid to lessees.

Government action to ensure commercial leases operate equitably in the pub sector would be a substantial boost for thousands of Britain's public houses and for the communities they serve.

#### 5.2.8 Diversification

There is a great deal that pubs can do to diversify and develop their businesses. To the extent that pubs are suffering from changing consumer tastes and lifestyles, they need to change what it is that they are offering.

Many pubs around the country have been doing well by, for example:

- letting out rooms or setting themselves up as bed-and-breakfasts
- expanding the range and improving the quality of food they offer
- putting on a wider range of entertainment
- focusing on real ale, which can attract an important section of the beer-drinking community; some pubs have even opened up their own microbreweries
- providing a wider selection of drinks to appeal beyond the beerdrinking consumer, such as selling a wider range of wines.

As one landlady running a specialist real ale pub told IPPR:

'None of it is rocket science: so many pubs don't focus on real ale. They focus on music, on food, on parties, on numbers because it's a big place. Pubs are diversifying. Those that are successful will be those that do whatever it is that they do very well, whether it's beer or music or food or whatever. The bigger pubs that are trying to please all the people all the time, they'll struggle because you end up not doing anything very well.'

Landlady, rural pub, Hertfordshire

To support the pub trade in diversifying, the government should continue to support the Pub is the Hub scheme, which is run voluntarily and provides advice and support for pubs in rural areas seeking to diversify.

#### 5.2.9 Training and skills

The pub trade has a weak culture of training and professional development. After the initial mandatory licensing qualification there is no requirement for further qualifications and little incentive to take up courses. The professional body for the licensed retail sector, the BII, offers a range of inn-keeping courses but licensees have to pay for them at full cost. The Learning and Skills Council will only give support to people taking much longer courses that are felt to be impractical for people in the pub trade. The BII claims as a consequence that 'the licensed retail sector has been largely disenfranchised from the skills agenda' (APPBG 2008: 38).

The Department for Business, Innovation and Skills should therefore explore ways in which the licensed trade could be integrated into current systems of support for training and professional development. Improved training should also help counteract the extent to which community pubs suffer from alcohol-related disorder given that 45 per cent of alcohol-related disorder in pubs is due to poor management.

#### 5.3 Summary

There is no magic bullet that will transform the fortunes of Britain's community pubs overnight. This chapter has set out a range of reforms to the current policy framework that as a package give greater recognition to the fact that local pubs are often more than just businesses, but also provide an important community service as well.

# 6. CONCLUSION

It is widely believed that over the last 30 years we have become a more private and individualistic society. Policymakers across the western world are rightly concerned about the social consequences of populations who increasingly stay at home, keep themselves to themselves, and become disengaged from their surrounding communities. While supporting community pubs will not on its own reverse such trends, doing so should form part of any wider agenda aimed at raising levels of social capital and fostering better connected, more vibrant local neighbourhoods.

This report has shown that community pubs are more than just private businesses selling alcohol. They are also in many cases community hubs, offering a space where local people can meet and socialise: as one of our interviewees described it, 'a place where a community can bounce off itself'. They are perceived by the public to be an important place where people from different backgrounds can meet and interact. They provide a meeting place for a whole myriad of local community groups and in some cases provide important public services, such as by supporting local post offices and general stores that might otherwise disappear.

There is no magic bullet that will reverse the tide of pub closures. Some people argue that the closures are entirely the government's fault, while others point the finger at the large pub companies. The truth, as ever, is more complicated than that and this report has argued that we need to take a broader approach if we are to support community pubs in the years ahead.

From government we need a more nuanced policy framework that focuses support on well-run community pubs and creates incentives for others to play an active role in their communities. We need greater recognition in policy terms that pubs are often more than just businesses, meriting greater protection from property developers and more support from the tax system. Greater support from government should be matched by serious reform to the way the industry currently operates, so that viable community pubs are not put out of business because of excessively high rents or beer prices.

If all this is done there is no reason why the community pub, one of our oldest and most popular social institutions, should not continue to open its doors and play a role in local community life for many generations to come.

#### References

- All Party Parliamentary Beer Group [APPBG] (2008) Community Pub Inquiry, London BBC News online (2007) 'New restaurants hits record high', 15 August 2007.
  - http://news.bbc.co.uk/1/hi/england/london/6947340.stm
- Boston R (1975) Beer and Skittles, Glasgow: William Collins
- British Beer and Pub Association [BBPA] (2008a) Statistical Handbook: A compilation of drinks industry statistics, London: Brewing Publications
- British Beer and Pub Association [BBPA] (2008b) A Wake Up for Westminster: Economic trends in the beer and pub sector, London
- British Beer and Pub Association [BBPA] (2009) BBPA website, various pages. http://www.beerandpub.com
- British Beer and Pub Association [BBPA] (2010) BBPA website, various pages. http://www.beerandpub.com
- British Beer and Pub Association [BBPA] (2011) Statistical Handbook 2011: A compilation of drinks industry statistics, London
- Burke T (2006) The English Inn, London: Read Books
- Business and Enterprise Committee (2009) Uncorrected transcript of oral evidence to be published as HC 26-i. http://www.publications.parliament.uk/pa/cm200809/cmselect/cmberr/uc26-i/uc02602.htm
- Business, Innovation and Skills Committee (2011) Written evidence submitted by the Federation of Small Businesses (FSB). <a href="http://www.publications.parliament.uk/pa/cm201012/cmselect/cmbis/1369/1369vw01.htm">http://www.publications.parliament.uk/pa/cm201012/cmselect/cmbis/1369/1369vw01.htm</a>
- Cabinet Office (2009) A guide to Social Return on Investment, London: Cabinet Office CGA Strategy (2009) 'Drinks Places', webpage (no longer available)
- Communities and Local Government [CLG] (2007) 'Indices of Deprivation 2007', webpage. http://www.communities.gov.uk/communities/neighbourhoodrenewal/deprivation/deprivation07
- Davis B (1981) *The Traditional English Pub: A Way of Drinking*, London: The Architectural Press Department of Health (2008) *Smoke free England One Year On*, London. <a href="http://www.smokefreeengland.co.uk/files/dhs01">http://www.smokefreeengland.co.uk/files/dhs01</a> 01-one-year-on-report-final.pdf
- Ernst and Young (2007) The Contribution Made by Beer to the British Economy, Amsterdam Financial Times (2009a) 'Punch shares suffer sales woes', 14 January 2009
- Financial Times (2009b) 'Wetherspoon scraps dividend to meet debt', 20 January 2009
- Financial Times (2009c) 'Enterprise rallies despite bleak update', 22 January 2009
- Financial Times (2009d) 'Resilient sales put Greene King in the pink', 29 January 2009
- Financial Times (2009e) 'Growth brings post-Christmas cheer to pub groups', 30 January 2009
- Fox K (1996) Passport to the Pub: The Tourist's Guide to Pub Etiquette, London: Brewers and Licensed Retailers Association
- Haydon P (1994) The English Pub: A History, London: Robert Hale
- House of Commons Trade and Industry Select Committee (2004) Pub Companies: Second Report of Session 2004–2005, London: House of Commons
- Hutt C (1973) The Death of the English Pub, London: Arrow
- Independent (2007) 'Cinema attendances hits highest level for 38 years', 28 September 2007. <a href="http://www.independent.co.uk/arts-entertainment/films/news/cinema-attendanceshit-highest-level-for-38-years-464771.html">http://www.independent.co.uk/arts-entertainment/films/news/cinema-attendanceshit-highest-level-for-38-years-464771.html</a>
- Independent (2009) 'The Footsie Failures', 4 March 2009. http://www.independent.co.uk/news/business/analysis-and-features/the-footsie-failures-1637020.html
- Independent (2011) 'Pub grub and revamps give Spirit strength', 6 September 2011. http://www.independent.co.uk/news/business/sharewatch/investment-column-pub-grub-and-revamps-give-spirit-strength-2349914.html
- Jennings P (2007) The Local: A History of the English Pub, Gloucestershire: The History Press
- Kingsnorth P (2008) Real England: The Battle Against the Bland, London: Portobello Books Marsh P and Fox Kibby K (1992) Drinking and Public Disorder, Oxford: MCM Research
- Mass Observation (1943) The Pub and the People: A Worktown Study, London: Victor Gollancz

- MCM Research (1990) Conflict and violence in pubs, Oxford
- Mintel (2008) The Impact of the Smoking Ban, London. Summary at <a href="http://www.marketresearchworld.net/index.php?option=com\_content&task=view&id=1770&ltemid=77">http://www.marketresearchworld.net/index.php?option=com\_content&task=view&id=1770&ltemid=77</a>
- Morning Advertiser (2009) 'Leased pubs value gap passed tipping point', 29 January 2009
- Muir R and Gottfried G (2011) *Tied down: The beer tie and its impact on Britain's pubs*, London: IPPR. http://www.ippr.org/publications/55/7878/tied-down-the-beer-tie-and-its-impact-on-britains-pubs
- New Economics Foundation [NEF] (2006) Clone Town Britain: The survey results on the bland state of the nation, London
- New Economics Foundation [NEF] (2007) Measuring Value: A guide to Social Return On Investment. London
- NHS Information Centre for Health and Social Care (2008) *Healthy Lifestyle Behaviours:*Model Based Estimates, 2003–2005, London: National Centre for Social Research and the NHS Information Centre for Health and Social Care
- Observer (2008) 'Public smoking ban hits pubs' beer sales', 6 July 2008. http://www.guardian.co.uk/business/2008/jul/06/fooddrinks.retail
- Publican (2008) 'Beer Tie Opposition Mounts', 25 September 2008. <a href="http://www.thepublican.com/story.asp?storycode=61257">http://www.thepublican.com/story.asp?storycode=61257</a>
- Rollo J, Lewis V and Borius A (2008) *Industry View In-Line: Leisure and Hotels, Leased Pubs Avoid*, London: Morgan Stanley
- Scottish Government (2009) Changing Scotland's Relationship with Alcohol: A framework for action, Edinburgh
- Sky News (2007) 'Pubs want to keep smoking ban', 29 October 2007. <a href="http://news.sky.com/skynews/Home/Sky-News-Archive/Article/20080641290517">http://news.sky.com/skynews/Home/Sky-News-Archive/Article/20080641290517</a>
- Social Issues Research Centre [SIRC] (2002) Counting the cost: The measurement and recording of alcohol-related crime and disorder, London: The Portman Group
- Social Issues Research Centre [SIRC] (2008) The Enduring Appeal of the Local: Report of research conducted by the Social Issues Research Centre, Oxford
- Travers T, Tunstall R and Whitehead C with Pruvot S (2007) Population mobility and service provision: A report for London Councils, London: London School of Economics and Political Science. http://www.londoncouncils.gov.uk/upload/public/attachments/997/LSE%20Population%20Mobility%20report%20-%20Feb%202007.pdf
- Walker A, Flatley J, Kershaw C and Moon D (eds) (2009) Home Office Statistical Bulletin: Crime in England and Wales 2008/09, Volume 1, Findings from the British Crime Survey and police-recorded crime, London: Home Office. http://news.bbc.co.uk/1/shared/bsp/hi/pdfs/16 07 09 bcs.pdf

# APPENDIX A: INTERVIEWS

IPPR conducted interviews with the following people during the course of this research. The interviews took place mainly by telephone between December 2008 and March 2009, although some took place in person.

#### Licensees in the following pubs:

- Estate pub, Hackney, east London (pubco tied)
- Village pub, County Durham (freehouse)
- Rural food-led pub, Somerset
- Rural pub, Derbyshire (tied, pubco)
- Village pub, Lancashire (tied, brewery-owned managed house)
- Village pub, Yorkshire (tied, brewery)
- Village pub, Essex (freehouse)
- Rural pub, Hertfordshire (freehouse)
- Village pub, Cumbria (freehouse)
- Rural pub, Gloucestershire (freehouse)
- Rural pub, Cornwall (freehouse)
- Two urban pubs, south London (one pubco tied, one non-tied)
- Urban pub, central London (pubco tied)
- Urban pub, Newcastle upon Tyne (pubco tied)
- Village pub, Cambridgeshire (freehouse)
- Village pub, Hertfordshire (community-owned freehouse)
- Village pub, Berkshire (community-owned freehouse)
- Rural pub, Lincolnshire (freehouse owned by parish council)
- Rural pub, Macclesfield (pubco tied)
- Village pub, Cambridgeshire (freehouse)

#### Interviews were also conducted with:

- Greg Mulholland MP, All Party Parliamentary Save Our Pubs Group
- Community pub activist, Cambridgeshire
- Mike Benner, chief executive, CAMRA
- Jonathan Mail, head of policy and public affairs, CAMRA
- Tony Payne, chief executive, Federation of Licensed Victuallers Associations

# APPENDIX B: FOCUS GROUPS

Three focus groups were conducted during the course of this research, with the following participants:

- Inner city pub, Hackney, east London, December 2008
  - Elderly white male
  - Middle-aged Asian male
  - Three middle-aged white males
- Rural pub, Hertfordshire, January 2009
  - Five middle-aged white males
  - Two middle-aged white women
  - One young white man
- Village pub, Cambridgeshire, January 2009
  - One middle-aged white woman
  - Four middle-aged white males

# APPENDIX C: SOCIAL VALUE OF PUBS CASE STUDIES

Appendix C continues on following pages 70-79.

Land of Liberty, Hertfordshire (black text = positive impact; orange text = negative impact)

Activities	Outcomes	Indicator	Tr. Proxy value	Total impact (£)
Play board games	Strengthened friendship; fun	Number of people who regularly played board games = 12	Cost of buying board games to play at home = £25	300
Play darts	Strengthened friendship; improved darts skills; fun	Number of people who regularly played darts = 8	Cost of playing at local darts club 12 tmes per year = £34 http://www.rileys.co.uk/Default.aspx	272
Play boules	Strengthened friendship; improved boules skills; fun	Number of people who regularly played boules = 10	Cost of joining a petanque club = £25 http://www.petanque.org/clubinfo/oountry/ United+Kingdom/20	250
Raise money for charity through raffles, book sales, sponsored events	Increased resources for charity work	Amount of money raised for charity = £15,000	Money raised for charity = $£15,000$	15,000
Made new friends	Improved wellbeing; strengthened community ties; reduced risk of social isolation	Number of customers who say they have made a new friend while at the pub = 140	Annual cost of joining a social club = £99.50 http://www.roundtable.co.uk	13,930
Regular informal social contact	Reduced risk of social isolation; strengthened community ties	Number of customers who say they have nowhere else to socialise, apart from the $pub=22$	Value of befriending schemes for socially isolated people = £300 per person per year http://www.pssru.ac.uk/pdf/dp2772.pdf	6,600
Took part in quizzes	Improved general knowledge; fun	Number of people taking part in pub quiz = 350	Cost of playing on a pub quiz machine = $£12$ (assuming $£1/p$ lay, two-hour period).	4,200
Brewery tour	Strengthened community ties; fun; improved knowledge about local businesses and products	Number of people who attended brewery trip = 30	Additional cost of attending a brewery tour as individuals = £5 http://www.tringbrewery.co.uk/brewerytours.html	150
Monthly book group	Improved knowledge of literature; fun	Number of people who attended monthly book group = 8	Cost of an equivalent adult evening class = £75 http://herfrordshire.floodlight.co.ulc/herfrordshire/courses-classes-lessons/subject/qualification/study/region/16180339/220706/100/domain.html	009
Monthly film group	Improved knowledge of film; fun	Number of people who attended monthly film group = $6$	Cost of an equivalent adult evening class = £75 http://hertfordshire.floodlight.co.ulc/hertfordshire/courses-classes-lessons/subject/qualification/study/region/16180339/220706/100/domain.html	450
Use cash-back service	Improved access to banking services	Number of times customers used oash back senice = 312	Cost of roundtrip drive to nearest cash point one mile away = £0.80 http://www.hmrc.gov.uk/rates/travel.htm	249.60
Receive lifts home from landlord	Reduced drink driving; safer transport	Number of times landlord gave lifts to customers = 36	Cost of taxi fare for 1.2 mile journey to station = £3.41 - http://taxiroute.co.uk/	122.76

	Drink-related health problems, ambulance call-out	Pressure on ambulance services; poor health	Number of customers suffering drink- induced health problems while at pub = 1	Average cost of ambulance call-out for 2009/10 = £220 (NAO data) http://www.connectingforhealth.nhs.ulk/ systemsandservices/pathways/news/fullreport.pdf	(220)
Local residents	Scout and church groups use pub for meetings	More active community groups	Number of times scout and church groups use pub for planning meetings = 10	Additional cost of holding meeting in pub rather than own venue = £17.50 (cost of five drinks at average of £3.50/drink)	175
	Morris dancing performance	Strengthened community ties; entertainment; strengthened local traditions	Number of people attending morris dancing performances = 75	Cost of paying to attend semi-professional folk dance performance = £11 http://www.berkshirebedlam.org/index.html	825
	Neighbourhood Watch coordinated by pub	Reduced fear of crime	Number of people receiving Neighbourhood Watch newsletters and notices = 75	Standard value for fear of crime (taken from NEF 2011; 24) = £110,50 http://www.neweconomics.org/sites/neweconomics.org/files/Degrees_Of_Value.pdf	8,287.50
	Flyers and posters advertising local events, businesses and services	Access to information about local events, businesses and services	Number of posters, flyers and newsletters advertised through the pub = 11	Cost of advertising in local magazine/paper = £55 http://www.watfordobserver.co.uk/advertising/ tradeservices	605
	People gain work or practical help as a result of conversations in the pub	A better flow of information about local businesses, services and informal help	The number of people who gained work or practical help as a result of conversations in the pub = 124	Assuming activities last an average of four hours and are valued at UK median wage of £12.63/ hour = 50.48 – Data from ONS Annual Survey of Hours and Earnings; http://www.ors.gov.uk/ons/dcp17.1778_241497.pdf	6,259.52
	Motor show	Strengthened community; pride at displaying cars	Number of people who attended motor show = 55	Cost of attending a small classic motor show = £5 http://www.classicshowsuk.co.uk/index.asp	275
Local businesses and organisations	Use pub car park for secure parking	Peace of mind, reduced fear of crime	Number of days local businesses used pub car park = 7	Cost of paying for local parking = £3 http://www.threerivers.gov.uk/Default.aspx/Web/CarParks	21
	Use pub car park for large church services	Reduced risk of accidents from on-street parking; easier access to church	Number of cars who used pub car park for church events = 28	Cost of paying for local parking = £3	84
	Customers and landlord help researching local history for village play	Improved knowledge about local area	Number of hours pub staff and customers spent helping to research local history = 12	Cost of commissioning history researcher = £40/ hour – http://www.susanmooreresearch.co.uk/ en-GB/charges.aspx	480
	Local businesses share information about 'problem customers'	A better flow of information about local business issues; reduced risk of 'problem customers' in pub	Number of times landlord swapped information about problem customers with other businesses = 3	Annual membership of a business networking organisation = £200 http://www.4networking.biz/	200
Commuters	Commuters use pub like a service station (eg for toilets, baby changing, baby feeding)	Improved convenience for basic services	Number of cars that left M25 to use pub like a service station = 365	Average cost of paying for public convenience = £0.25	91.25
				Total social impact of Land of Liberty:	£59,207.63

Ye Old Sun Inn, Yorkshire (black text = positive impact; orange text = negative impact)

Stakeholder	Activities	Outcomes	Indicator	Proxy value	Total impact (£)
Customers	Raised money for Martin House Hospice	Improved resources for charities	Amount raised for charity = $£700$	Amount raised for charity = $£700$	200
	Use cash-back service	Improved access to banking services	Number of times customers used cashback service = 12	Cost of roundtrip to nearest cash point (four miles away at garage) = £3.20 http://www.hmrc.gov.uk/rates/travel.htm	38.40
	Play board games	Strengthened friendship; fun	Number of people who regularly play board games = 12 (estimated figure)	Cost of buying board games to play at home = $\pounds 25$	300
	Wine tastings	Improved knowledge of wines; strengthened friendship	Number of people taking part in wine tastings = 60	Cost of wine tasting evening = £22.50 http://www.localwineschool.com/evening-wine-courses.asp	1,350
	Regular informal social contact	Reduced risk of social isolation; strengthened community ties	Number of people who say they have nowhere else to socialise, apart from the pub = $6$	Value of befriending schemes for socially isolated people = £300 per person per year http://www.pssru.ac.uk/pdf/dp2772.pdf	1,800
	Made new friends	Improved wellbeing; strengthened community ties; reduced risk of social isolation	Number of customers who have made a new friend while at the pub = 46 (estimated by applying national average [23 per cent] to number of regular customers. For national average see figure 3.5)	Annual cost of joining a social club = £99,50 http://www.roundtable.co.uk	4,577
Local residents	Use pub car park for secure parking and school bus drop-off	Peace of mind; reduced fear of crime	Number of non-customers who used the car park = 1,560	Local car parking charges = £1 for two hours http://www.selby.gov.uk/senvice_main.asp?menuid=,8id=538	1,560
	Parcel 'drop-off' service	Improved convenience: having somewhere local to receive parcels and deliveries when not at home	Number of people who used parcel pick-up service = 30	Cost of roundtrip to Tadcaster sorting office to collect parcels (five miles away) = £4 http://www.hmrc.gov.uk/rates/travel.htm	120
	Door-to-door delivery for baked goods	Improved convenience: less need to travel to supermarket	Number of households that used door- to-door delivery = 900	Cost of roundtrip to nearest supermarket (three miles away) = £2.40 http://www.hmrc.gov.uk/rates/travel.htm	2,160
	Sponsored youth football team	Improved health; team building; fun	Number of young people supported to play football = 15	Total sponsorship = £300	300
	nsed pub shop	Improved access to basic goods	Number of shop customers = 1,560	Cost of roundtrip to nearest supermarket (three miles away) = £2.40 http://www.hmrc.gov.uk/rates/travel.htm	3,744

	Monthly 'meals on wheels' for elderly gentleman	Improved health and wellbeing, reduced reliance on social care services	Number of 'meals on wheels' delivered = 12	Average hourly cost of home care worker = £15 https://www.education.gov.uk/publications/eOrderingDownload/PSSRU-1368-230X.pdf	180
Local residents, businesses and organisations	People gain work or practical help as a result of conversations in the pub	A better flow of information about local events, businesses and services	Number of people who gained work or practical help as a result of conversations in the pub = 20 (estimated figure)	Assuming activities last an average of four hours and are valued at UK median wage of £12.63/ hour = 50.48 Data from ONS Amual Survey of Hours and Earnings: http://www.ons.gov.uk/ons/dop171778_241497.pdf	1,009.60
Passers by	Use pub toilets	Improved convenience: Number of no somewhere to go to the toilet toilets = 100	Number of non-customers using the tollets = 100	Average cost of paying for public convenience = £0.25	25
				Total social impact of Ye Old Sun Inn:	£17,864

shire
ster
once
G
ln,
Spot
o
ᅙ

· · · · · · · · · · · · · · · · · · ·					
Stakeholder	Activities	Outcomes	Indicator	Proxy value	Total impact (£)
Customers	Playing cards	Improved card skills; strengthened friendships	Number of people played cards regularly = 8	Cost of buying cards to play at home = $£2$	16
	Pub quiz	Improved general knowledge; strengthened community; fun	Number of people took part in pub quizzes = 240	Cost of playing on a pub quiz machine = £12 (assuming £1/play, two-hour period) http://en.wikipedia.org/wiki/itbox	2,880
	Made new friends	Improved wellbeing; strengthened community ties; reduced risk of social isolation	Number of customers who say they have made a new friend while at the pub = 504	Amual cost of joining a social club = £99.50 http://www.roundtable.co.uk	50,148
	Regular informal social contact	Reduced risk of social isolation; strengthened community ties	Number of customers who say they have nowhere else to socialise, apart from the pub = $50$	Value of befriending schemes for socially isolated people = £300 per person per year http://www.pssru.ac.uk/pdf/dp2772.pdf	15,000
	Raise money for charity	Increased resources for charity work	Money raised for charity = $£20,000$	Money raised for charity = $£20,000$	20,000
Local residents	Pub cricket team	Improved cricket skills; improved health; strengthened friendships	Number of people played in pub cricket team = 20	Cost of playing at local cricket club = £58 http://www.camcc.co.uk	1,160
	Pub tennis nights	Improved tennis skills; improved health; strengthened friendships	Number of people played at pub tennis nights = 40	Cost of joining local tennis club = £90 http://www.camanddursleytennisclub.co.uk/ ClubInfo/Subscriptions/fabid/290/language/en-US/ Default.aspx	3,600
	Pub fun run	Improved health; fun	Number of people took part in pub fun run = 84	Cost of entering fun run = $£10$	840
	Pub book groups	Improved knowledge of literature; strengthened friendships; fun	Number of people took part in pub book group = $6$	Cost of enrolling on evening literature class = £264 http://www.gloscol.ac.uk/Zenntrix.aspx?a_id=5395	1,584
	Music practice	Improved music skills; strengthened friendships; fun	Number of times music practice space used = 4	Cost of hiring a local music practice space for two hours = £25 http://www.basesound.co.uk/rehearsal/rooms.html	100
	Music performance	Improved performance skills and confidence	Number of musical performances in pub = $18$	Cost of hiring a performance space for evening £60 (quote from Dursley community centre)	1,080
	Live music nights	Improved musical knowledge; strengthened community; fun	Number people attended music nights at pub = $400$	Cost of attending a local music performance = £10 http://www.soglos.com/gloucestershire-music-events	4,000

£120,299.80	Total social impact of Old Spot Inn:				
25	Average cost of paying for public convenience = £0,25	Number of non-customers using pub toilets = 100	Improved convenience	Using pub toilets	Passers by
1,384	Cost of cookery course for two people = £346 http://www.gloscol.ac.uk/zenntrix.aspx?a_ name=CourseInfo&Code=CHCC12	Number of residents acted as 'celebrity chef' = 8	Improved catering skills	Celebrity chef night (local residents take over the kitchen for the night)	
5,048	Assuming activities last an average of four hours and are valued at UK median wage of £12.63/ hour = 50.48 Data from ONS Annual Survey of Hours and Earnings: http://www.ons.gov.uk/ons/dcp171778_241497.pdf	Number of people who have gained work or practical help as a result of conversations in the pub = 100	A better flow of information about local businesses, services and informal help	People gain work or practical help as a result of conversations in the pub (eg fix car, website design, plastering, building work)	
6,048	Cost of advertising in local magazine/paper = £96 http://gloucs.thisisads.co.uk	Number of posters, flyers and newsletters advertising through the pub = 63	Access to information about local events, businesses, and services	Flyers and posters	
1,750	Additional cost of holding meeting in pub instead of own venue = £17.50 (cost of five drinks at average of £3.50/drink)	Number of times local organisations held meetings at pub = 100	More active community groups	Host meetings for local community groups (scouts, cubs, church, W, civic society, football team, ruping team, running team, Neighbourhood Watch)	
16.80	Cost of roundfrip drive to nearest postal sorting office 1.5 miles away = £1.20 (using HMRC mileage rate for car http://www.hmrc.gov.uk/rates/travel.htm)	Number of people using parcel pick-up service = 14	Improved convenience: having somewhere local to receive parcels and deliveries when not at home	Parcel 'drop-off' service	
300	Cost of recreating outcome (by doing brewery tour as individuals) = $£10$	Number of people who attended brewery trips = 30	Improved knowledge about local businesses and products; strengthened community ties; fun	Brewery tour	
2,500	Value of tank-driving trip = $£50$ (using 'willingness to pay' methodology)	Number of people who attended tank driving = 50	Learned new skill; strengthened friendships; fun	Pub tank-driving trip	
1,920	Value of paintballing trip = $£40$ (using 'willingness to pay' methodology)	Number of people who attended paintballing trip = 48	Learned new skill; strengthened friendships; fun	Pub paintballing trip	
006	Value of kayak trip = $£30$ (using 'willingness to pay' methodology)	Number of people who attended kayak trip = $30$	Learned new skill; strengthened friendships; fun	Pub kayak trip	

Sonwy	
lnn,	
Swan	

Stakeholder	Activities	Outcome	Indicator	Proxy	Total impact (£)
Customers	Play pool	Improved pool skills; fun	Number people played pool regularly = 20	Cost of playing at pool club = £34 http://www.rileys.co.uk/Default.aspx	089
	Play darts	Improved dart skills; fun	Number of people played darts regularly = 15	Cost of playing at darts club = £34 http://www.rileys.co.uk/Default.aspx	510
	Play board games	Strengthened friendship; fun	Number of people played board games regularly = 10	Cost of buying board games to play at home = £25/person	250
	Play cards	Improved friendship; fun' skill at cards	Number of people regularly playing cards over last year = 20	Cost of buying cards to play at home = $£2$	40
	Took part in quizzes	Improved general knowledge; fun	Number of people taking part in pub quiz = 180	Cost of playing on a pub quiz machine for evening = £12 (assuming £1/play lasting 10 mins)	2,160
	Regular informal social contact	Reduced risk of social isolation; strengthened community ties	Number of customers who say they have nowhere else to socialise, apart from the pub = $25$	Value of befriending schemes for socially isolated people = £300 per person per year http://www.pssru.ac.uk/pdf/dp2772.pdf	7,500
	Made new friends	Improved wellbeing: strengthened community ties; reduced risk of social isolation	Number of customers who say they made a new friend while at the pub = 25	Annual cost of joining a social club = £99.50 http://www.roundtable.co.uk	2,487.50
Local residents	Music performance	Improved performance skills and confidence	Number of musical performances in pub = 8	Cost of hiring another local performance space for evening = £100 http://www.theatr-twm-or-nant.org.ulk/venue%20 hire.htm	800
	Music performance	Improved musical knowledge; strengthened community; fun	Number of customers attending live music nights = 400	Cost of buying ticket to watch local band = £6 http://www.theatr-twm-or-nant.org.uk/	2,400
	Parcel 'drop-off' service	Improved convenience: having somewhere local to receive parcels and deliveries when not at home	Number of people used parcel 'drop-off' service = 24	Cost of roundtrip to Royal Mail sorting office seven miles away = $£5.60$	134.40
	Key holding service	Improved convenience and peace of mind	Number of people leaving spare keys at the pub = 5	Cost of a residential key holding service = £438 http://www.keyholding.co.uk/contact/	2,190
	Community groups use pub for meetings (sports committee and school PTA)	More active community groups	Number of times community groups used pub for meetings = 8	Additional cost of holding meeting in pub instead of own venue = £17.50 (cost of five drinks at average of £3.50/drink)	140

	Flyers and posters advertising local events, businesses and services	Access to information about local events, businesses and services	Access to information about Number of posters, flyers and local events, businesses and newsletters advertising through the services $pub=8$	Cost of advertising in local magazine/paper for three weeks = £60 http://www.bookads.co.uk/Packages.aspx?REF=NorthWalesChronicle	480
Local businesses and organisations	Local businesses share information about 'problem customers'	A better flow of information about local business issues	Number of times landlord shared information with local businesses = 5	Annual membership of a business networking organisation = £200 http://www.4networking.biz	200
Local residents, businesses and organisations	People gain work or practical help as a result of conversations in the pub	A better flow of information about local events, businesses and services.	Number of people who gained work or practical help as a result of conversations in the pub = 20 (estimated figure)	Assuming activities last an average of four hours and are valued at UK median wage of £12.63/ hour = 50.48 Data from CNS Annual Survey of Hours and Earnings: http://www.ons.gov.uk/ons/dcp171778_241497.pdf	1,009.60
				Total social impact of the Swan lnn: £20,981,50	£20.981.50

White Horse, Bedfordshire (black text = positive impact, orange text = negative impact)

Stakeholder	Activities	Outcome	Indicator	Proxy	Total impact (£)
Customers	Raised money for charity	Increased resources for charity work	Amount of money raised for charities through quizzes, raffles, music nights and events = £32,500	Amount of money raised for charity = $£32,500$	32,500
	Made new friends	Improved wellbeing; strengthened community ties; reduced risk of social isolation	Number of customers who made a new friend while at the pub = 23 (estimated figure)	Annual cost of joining a social club = £99,50 http://www.roundtable.co.uk	2,288.50
Local residents	Attend music events (live bands and open- mic night)	Improved musical knowledge; strengthened community; fun	Number of people attended music events last year = 2,160	Cost of buying ticket to music gig = £10 http://www.skiddle.com/whats-on/Bedford	21,600
	Perform at music events (live bands and open mic nights)	Improved performance skills; confidence	Number of bands/solo artists performing at pub = 524	Cost of hiring rehearsal studio = £10 http://www.soundarc.com/	5,240
	Attend karaoke nights	Improved singing and performance skills; fun	Number of people attending karaoke nights last year = 1,080	Cost of hiring karaoke booth = £35 for seven people http://www.karaokebox.co.uk/smithfield/rates/	5,400
	Use pub car park	Improved convenience; peace of mind	Number of residents used pub car park = 730	Cost of local car park = £0.60 http://www.beds.ac.uk/contactus/directions/ bedford/parking	438
	Noise as people leave pub	Disturbed peace late at night	Number of official noise complaints = 1	Cost of sound proofing a wall = £310.60 http://www.noisestopsystems.co.uk	(310.60)
	Pub customers block street with cars	Congestion and lack of street parking	Number of pub events that have caused congestion and parking on street = 50	Cost of neighbours parking elsewhere = £0.60 http://www.beds.ac.uk/contactus/directions/bedford/parking	(438)
Local businesses and organisations	Networking breakfasts for local businesses	Improved business contacts; better flow of information about local business issues	Number of people attending fortnightly business networking breakfast = 15	Annual membership of a business networking organisation = £200 http://www.4networking.biz	3,000
	Use pub car park	Improved convenience; peace of mind	Number of times local business staff used pub car park = 1,095 times per year	Cost of local car park = £0.60 http://www.beds.ac.uk/contactus/directions/ bedford/parking	657
	Use pub to change money	Improved access to financial services	Number of times local business used the pub for change = 12	Cost of lost custom to a business requiring change = £5 (assuming average sale of £5)	09

Local publicans	Mentoring new licensees	New entrants to the pub trade supported; local business growth	Number of new licensees mentored = 2 Cost of a training course = £132 http://www.inn-dispensable.com/NCPLH-personal-ilcense-holder-t	Cost of a training course = £132 http://www.inn-dispensable.com/page/1/APLH- NCPLH-personal-license-holder-training-courses	264
	Convened Pubwatch meetings	Better flow of information about local business issues, problem customers etc	Number of Pubwatch meetings = 24	Annual membership of a business networking organisation = £200 http://www.4networking.biz	200
Pub staff	Staff outing	Improved working conditions; Number strengthened team work year = 2	mproved working conditions; Number of staff outings organised last Amount spent on staff outings = $£1,000$ strengthened team work year = $2$	Amount spent on staff outings = £1,000	1,000
				Total social impact of White Horse: £71,898.90	271,898.90

### **VACANCY SURVEY OF A5s in CROYDON**

This Table indicates the level of vacancy for all A5 uses (food and drink) in the London Borough of Croydon

Address No	Address	Road	Postcode	Vacancy	Occupier	Usage
CMC	Address	Nodu	Posicode	Vacalicy	Occupiei	Usage
	Crown Hill	Church Street	CR0 1RZ	Occupied	Larry Flints Hustler Club	Night Club
					Rose & Crown (listed	
124		Church Street	CR0 1RF	Vacant	interior)	Public Hous
17	-21	George Street	CR0 1LA	Occupied	The George	Public Hou
18	-24	High Street	CRO 1YA	Occupied	Tiger Tiger	Wine Bar
18	-24	High Street	CRO 1YB	Occupied	Lloyds -The Milan Bar	Wine Bar
	-24	High Street	CRO 1YA	Occupied	Reflex Bar	Night Club
36		High Street	CRO 1YB	Occupied	Dice	Club & Bar
58	-60	High Street	CR0 1NA	Occupied	The Green Dragon	Public Hou
68		High Street	CR0 1NA	Vacant	Vacant	Shop
242		High Street	CR0 1NF	Occupied	The Crown & Pepper	Public Hou
282		High Street	CR0 1NQ	Occupied	Half and Half	Wine Bar
7	-11	High Street	CR0 1QA	Occupied	Yates's Wine Lodge	Public Hou
19	-21	High Street	CR0 1QB	Occupied	Roxbury	Night Club
39	-41	High Street	CR0 1QB	Occupied	The Spread Eagle	Public Hou
47		High Street	CR0 1QD	Occupied	The Ship	Public Hou
	-67	High Street	CR0 1QE	Vacant	Vacant	Wine Bar
39		Laud Street	CR0 1SX	Occupied	Bulls Head	Public Hou
5		Overton's Yard	CR0 1SL	Occupied	The Granaries	Night Club
4	(29-35 Park St)	Park Lane	CR0 1JA	Occupied	Slug & Lettuce	Public Hou
24		Park Street	CRO 1YE	Occupied	The Odd Shoe	Public Hou
48		Park Street	CR0 1YF	Vacant	Vacant	Public Hou
	-7	Park Street	CR0 1YD	Occupied	Bad Apple	Public Hou
	-48	Park Street	CR0 1JA	Vacant	Vacant	Public Hou
1		Sheldon Street	CR0 1SS	Occupied	The Royal Standard	Public Hou
	-30	St. George's Walk	CR0 1YJ	Occupied	Victoria Island	Public Hou
12		Station Road	CRO 2RB	Occupied	Gipsy Tavern	Wine Bar
	-4	Surrey Street	CR0 1RG	Occupied	Goose on the Market	Public Hou
	-25	Surrey Street	CR0 1RG	Occupied	Dog and Bull	Public Hou
62		Tamworth Road	CR0 1XW	Occupied	Tamworth Arms	Public Hou
22		West Street	CR0 1DG	Occupied	Surrey Cricketers	Public Hou
rict centres	1st Flr East Arcade	Whitgift Centre	CR0 1UZ	Occupied	Bishops Wine Bar	Wine Bar
	-154	Addington Road	CR2 8LB	Occupied	Sir Julian Huxley	Public Hou
	-210	Brighton Road	CR5 2NF	Occupied	Mango Bar	Wine Bar
908	-210	Brighton Road	CR8 2LN	Occupied	The Rectory	Public Hou
68		Brigstock Road	CR7 7JA	Occupied	GMZ	Wine Bar
19		Brigstock Road	CR7 7JG	Occupied	Railway Telegraph	Public Hou
	5-6 Ambassador House	Brigstock Road	CR7 7JG	Occupied	The Flora Sandes	Public hou
	3 0 7 1111 0 0 3 0 0 0 1 1 1 0 0 3 0	Chipstead Valley	City 730	Occupica	The Hora Sandes	T ablic floa
12	-16	Road	CR5 2RA	Occupied	The Pembroke	Public Hou
2		Church Road	SE19 2ET	Vacant	Vacant	Public Hou
96		Church Road	SE19 2EZ	Occupied	White Hart	Public Hou
2	-4	High Street	CR7 8LE	Occupied	The Prince George	Public Hou
61		High Street	CR7 8RY	Occupied	The Thomas Farley	Public Hou
5		High Street	CR8 2AF	Occupied	Elliotts	Wine Bar
7	-8	High Street	SE25 6EP	Occupied	The William Stanley	Public Hou
26		High Street	SE25 6HA	Occupied	The Albion	Public Hou
55		High Street	SE25 6EF	Vacant	Vacant	Public Hou
64		High Street	SE25 6EB	Occupied	Jolly Sailor	Public Hou
91		High Street	SE25 6EA	Vacant	Vacant	Public Hou
1327		London Road	SW16 4AU	Occupied	The Moon Under Water	Public Hou
1326		London Road	SW16 4DG	·	The Norbury Complex	Night Club/Enter
1320		Lower Addiscombe	344 10 400	Occupied	The Norbury Complex	minent cer
192	A - 5 Bingham Corner	Road	CR0 7AA	Occupied	Claret	Wine Bar
		Lower Addiscombe				Takeaway
339		Road	CR0 6RG	Occupied	The Piri Piri Hut	Food
333		Purley Road	CR8 2HA	_	Jolly Farmers	Public Hou

32	_		1	1	I=	I=
	-9	Russell Parade	CR8 2LE	Occupied	The Foxley Hatch	Public House
		Station Road	SE25 5AG	Occupied	The Cherry Tree	Public House
2		Westow Hill	SE19 1RX	Occupied	The Sparrowhawk	Wine Bar
42	-44	Westow Hill	SE19 1RX	Occupied	The Royal Albert	Public House
48		Westow Hill	SE19 1RX	Occupied	Numidie	Wine Bar
76		Westow Hill	SE19 1SE	Occupied	Patricks	Wine Bar
33		Westow Street	SE19 3RW	Occupied	The Postal Order	Public House
ocal Centres		111000011011	,,,,,,,,,,,,,,,,,,,,,,,,,,,,,,,,,,,,,,,		111011111111111111111111111111111111111	1 00000
296		London Road	CPO 2TG	Occupied	Broad Green Tavern	Public House
			CR0 2TG	Occupied		
352		Limpsfield Road	CR2 9EA	Vacant	Vacant	Site Only
1166		London Road	SW16 4DP	Occupied	Hackers	Wine Bar
158	& Car Park R/o	Wickham Road	CR0 8BF	Occupied	The Shirley Inn	Public House
26		Selsdon Road	CR2 6PB	Occupied	Stag & Hounds	Public House
13	-15	Selsdon Road	CR2 6PW	Vacant	Vacant	Public House
1		Croham Road	CR2 7PB	Occupied	Croham Arms	Public House
78		South End	CRO 1DP	Occupied	The Tree House	Public House
791	P/o	London Road	CR7 6AW	Vacant	Club 791	Nightclub
	r/U					-
745		London Road	CR7 6AW	Occupied	The Horseshoe	Public House
759		London Road	CR7 6AW	Occupied	The Wheatsheaf	Public House
rades						
1		London Road	CR0 2RE	Occupied	Old Fox and Hounds	Public House
		Chipstead Valley				
318	-320	Road	CR5 3BE	Occupied	Smugglers Inn	Public House
482		London Road	CRO 2SS	Occupied	Saints & Sinners	Public House
<b>И5</b>		202011 11000	53 233	Josephica	-3 a 3	
n.J		Addington Villago			Addington Villago Inc	
2.5		Addington Village	CDC FAC	0	Addington Village Inn	Dudeli - II
36		Road	CR0 5AQ	Occupied	PH	Public House
107		Addiscombe Road	CR0 6SG	Occupied	The Cricketers PH	Public House
41		Beulah Hill	SE19 3DS	Occupied	Beulah Spa PH	Public House
262		Beulah Hill	SE19 3HF	Occupied	Conquering Hero PH	Public House
111		Beulah Road	CR7 8JG	Occupied	Lord Napier PH	Public House
149		Bridle Road	CR0 8NG	Occupied	Goat PH	Public House
61	Λ	Brighton Road	CR2 6ED	Occupied	The Earl of Eldon PH	Public House
	7			-		
345		Brighton Road	CR2 6ER	Occupied	Purley Arms PH	Public House
132		Canterbury Road	CR0 3HD	Vacant	Vacant	Public House
81		Cherry Orchard Road	CRO 6BE	Occupied	The Glamorgan	Public House
112		Cherry Orchard Road	CRO 6BA	Occupied	Orchard PH	Public House
21		Clifton Road	SE25 6NJ	Occupied	Clifton Arms PH	Public House
270		Coulsdon Road	CR5 1EB	Occupied	Tudor Rose PH	Public House
	Forestdale Centre	Featherbed Lane	CRO 9AS	Occupied	Forestdale Arms PH	Public House
	A Wayside	Field Way	CR0 9DX	Occupied	Randalls Wayside PH	Public House
4		Fox Lane	CR3 5QX	Occupied	Fox Inn PH	Public House
7		Gloucester Road				
			CR0 2DH	Occupied	Drum & Monkey PH	Public House
221		Gloucester Road	CRO 2DH CRO 2DW	Occupied	Drum & Monkey PH Two Brewers PH	
221 62						Public House
62	-67	Gloucester Road	CR0 2DW	Occupied	Two Brewers PH	Public House Public House
62 65	-67	Gloucester Road Godstone Road Harrington Road	CR0 2DW CR8 5AA SE25 4LX	Occupied Occupied Occupied	Two Brewers PH Kenley Hotel PH Albert Tavern	Public House Public House Public House Public House
62 65 112	-67	Gloucester Road Godstone Road Harrington Road Headley Drive	CR0 2DW CR8 5AA SE25 4LX CR0 0QF	Occupied Occupied Occupied Occupied	Two Brewers PH Kenley Hotel PH Albert Tavern Man on the Moon PH	Public House Public House Public House Public House Public House
62 65 112 7	-67	Gloucester Road Godstone Road Harrington Road Headley Drive Holmesdale Road	CR0 2DW CR8 5AA SE25 4LX CR0 0QF CR0 2LR	Occupied Occupied Occupied Occupied Vacant	Two Brewers PH Kenley Hotel PH Albert Tavern Man on the Moon PH Vacant	Public House Public House Public House Public House Public House Public House
62 65 112 7 32		Gloucester Road Godstone Road Harrington Road Headley Drive Holmesdale Road Junction Road	CR0 2DW CR8 5AA SE25 4LX CR0 0QF CR0 2LR CR2 6RB	Occupied Occupied Occupied Occupied Vacant Occupied	Two Brewers PH Kenley Hotel PH Albert Tavern Man on the Moon PH Vacant Crown & Sceptre PH	Public House
62 65 112 7 32 64	-65	Gloucester Road Godstone Road Harrington Road Headley Drive Holmesdale Road Junction Road Leslie Park Road	CR0 2DW CR8 5AA SE25 4LX CR0 0QF CR0 2LR CR2 6RB CR0 6TP	Occupied Occupied Occupied Occupied Vacant Occupied Occupied	Two Brewers PH Kenley Hotel PH Albert Tavern Man on the Moon PH Vacant Crown & Sceptre PH Builders Arms PH	Public House
62 65 112 7 32 64		Gloucester Road Godstone Road Harrington Road Headley Drive Holmesdale Road Junction Road Leslie Park Road London Road	CR0 2DW CR8 5AA SE25 4LX CR0 0QF CR0 2LR CR2 6RB	Occupied Occupied Occupied Occupied Vacant Occupied	Two Brewers PH Kenley Hotel PH Albert Tavern Man on the Moon PH Vacant Crown & Sceptre PH	Public House
62 65 112 7 32 64 179	-65	Gloucester Road Godstone Road Harrington Road Headley Drive Holmesdale Road Junction Road Leslie Park Road London Road Lower Addiscombe	CRO 2DW CR8 5AA SE25 4LX CRO 0QF CRO 2LR CR2 6RB CR0 6TP CRO 2RJ	Occupied Occupied Occupied Occupied Vacant Occupied Occupied	Two Brewers PH Kenley Hotel PH Albert Tavern Man on the Moon PH Vacant Crown & Sceptre PH Builders Arms PH	Public House
62 65 112 7 32 64	-65	Gloucester Road Godstone Road Harrington Road Headley Drive Holmesdale Road Junction Road Leslie Park Road London Road	CR0 2DW CR8 5AA SE25 4LX CR0 0QF CR0 2LR CR2 6RB CR0 6TP	Occupied Occupied Occupied Occupied Vacant Occupied Occupied	Two Brewers PH Kenley Hotel PH Albert Tavern Man on the Moon PH Vacant Crown & Sceptre PH Builders Arms PH	Public House
62 65 112 7 32 64 179	-65	Gloucester Road Godstone Road Harrington Road Headley Drive Holmesdale Road Junction Road Leslie Park Road London Road Lower Addiscombe	CRO 2DW CR8 5AA SE25 4LX CRO 0QF CRO 2LR CR2 6RB CR0 6TP CRO 2RJ	Occupied Occupied Occupied Vacant Occupied Occupied Occupied Occupied Occupied	Two Brewers PH Kenley Hotel PH Albert Tavern Man on the Moon PH Vacant Crown & Sceptre PH Builders Arms PH Cartoon PH	Public House
62 65 112 7 32 64 179	-65	Gloucester Road Godstone Road Harrington Road Headley Drive Holmesdale Road Junction Road Leslie Park Road London Road Lower Addiscombe Road Lower Addiscombe	CRO 2DW CR8 5AA SE25 4LX CRO 0QF CRO 2LR CR2 6RB CR0 6TP CRO 2RJ CRO 6PU	Occupied Occupied Occupied Occupied Vacant Occupied Occupied Occupied Occupied Vacant	Two Brewers PH Kenley Hotel PH Albert Tavern Man on the Moon PH Vacant Crown & Sceptre PH Builders Arms PH Cartoon PH	Public House
62 65 112 7 32 64 179 129	-65 -181	Gloucester Road Godstone Road Harrington Road Headley Drive Holmesdale Road Junction Road Leslie Park Road London Road Lower Addiscombe Road Lower Addiscombe Road	CRO 2DW CR8 5AA SE25 4LX CRO 0QF CRO 2LR CR2 6RB CR0 6TP CRO 2RJ CRO 6PU CRO 6AB	Occupied Occupied Occupied Vacant Occupied Occupied Occupied Occupied Vacant Vacant	Two Brewers PH Kenley Hotel PH Albert Tavern Man on the Moon PH Vacant Crown & Sceptre PH Builders Arms PH Cartoon PH Vacant Vacant	Public House
62 65 112 7 32 64 179 129	-65	Gloucester Road Godstone Road Harrington Road Headley Drive Holmesdale Road Junction Road Leslie Park Road London Road Lower Addiscombe Road Lower Addiscombe Road Norbury Road	CRO 2DW CR8 5AA SE25 4LX CRO 0QF CRO 2LR CR2 6RB CR0 6TP CRO 2RJ CRO 6PU CRO 6AB CR7 8JP	Occupied Occupied Occupied Vacant Occupied Occupied Occupied Occupied Vacant Vacant Vacant	Two Brewers PH Kenley Hotel PH Albert Tavern Man on the Moon PH Vacant Crown & Sceptre PH Builders Arms PH Cartoon PH Vacant Vacant Vacant	Public House
62 65 112 7 32 64 179 129 62 21	-65 -181	Gloucester Road Godstone Road Harrington Road Headley Drive Holmesdale Road Junction Road Leslie Park Road London Road Lower Addiscombe Road Lower Addiscombe Road Norbury Road Old Lodge Lane	CRO 2DW CR8 5AA SE25 4LX CRO OQF CRO 2LR CR2 6RB CR0 6TP CR0 2RJ CR0 6PU CR0 6AB CR7 8JP CR8 5EU	Occupied Occupied Occupied Vacant Occupied Occupied Occupied Vacant Vacant Vacant Vacant Occupied	Two Brewers PH Kenley Hotel PH Albert Tavern Man on the Moon PH Vacant Crown & Sceptre PH Builders Arms PH Cartoon PH  Vacant  Vacant  Vacant Wattenden Arms PH	Public House
62 65 112 7 32 64 179 129 62 21 326 116	-65 -181	Gloucester Road Godstone Road Harrington Road Headley Drive Holmesdale Road Junction Road Leslie Park Road London Road Lower Addiscombe Road Lower Addiscombe Road Norbury Road Old Lodge Lane Orchard Way	CRO 2DW CR8 5AA SE25 4LX CRO OQF CRO 2LR CR2 6RB CR0 6TP CR0 2RJ CR0 6PU CR0 6AB CR7 8JP CR8 5EU CR0 7NN	Occupied Occupied Occupied Vacant Occupied Occupied Occupied Vacant Vacant Vacant Vacant Occupied Occupied	Two Brewers PH Kenley Hotel PH Albert Tavern Man on the Moon PH Vacant Crown & Sceptre PH Builders Arms PH Cartoon PH  Vacant  Vacant  Vacant  Wattenden Arms PH Orchard PH	Public House
62 65 112 7 32 64 179 129 62 21	-65 -181	Gloucester Road Godstone Road Harrington Road Headley Drive Holmesdale Road Junction Road Leslie Park Road London Road Lower Addiscombe Road Lower Addiscombe Road Norbury Road Old Lodge Lane	CRO 2DW CR8 5AA SE25 4LX CRO OQF CRO 2LR CR2 6RB CR0 6TP CR0 2RJ CR0 6PU CR0 6AB CR7 8JP CR8 5EU	Occupied Occupied Occupied Vacant Occupied Occupied Occupied Vacant Vacant Vacant Vacant Occupied	Two Brewers PH Kenley Hotel PH Albert Tavern Man on the Moon PH Vacant Crown & Sceptre PH Builders Arms PH Cartoon PH  Vacant Vacant Vacant Wattenden Arms PH Orchard PH Vacant	Public House
62 65 112 7 32 64 179 129 62 21 326 116	-65 -181	Gloucester Road Godstone Road Harrington Road Headley Drive Holmesdale Road Junction Road Leslie Park Road London Road Lower Addiscombe Road Lower Addiscombe Road Norbury Road Old Lodge Lane Orchard Way	CRO 2DW CR8 5AA SE25 4LX CRO OQF CRO 2LR CR2 6RB CR0 6TP CR0 2RJ CR0 6PU CR0 6AB CR7 8JP CR8 5EU CR0 7NN	Occupied Occupied Occupied Vacant Occupied Occupied Occupied Vacant Vacant Vacant Vacant Occupied Occupied	Two Brewers PH Kenley Hotel PH Albert Tavern Man on the Moon PH Vacant Crown & Sceptre PH Builders Arms PH Cartoon PH  Vacant  Vacant  Vacant  Wattenden Arms PH Orchard PH	Public House
62 65 112 7 32 64 179 129 62 21 326 116 69	-65 -181	Gloucester Road Godstone Road Harrington Road Headley Drive Holmesdale Road Junction Road Leslie Park Road London Road Lower Addiscombe Road Lower Addiscombe Road Norbury Road Old Lodge Lane Orchard Way Osborne Road	CRO 2DW CR8 5AA SE25 4LX CRO 0QF CRO 2LR CR2 6RB CRO 6TP CRO 2RJ  CRO 6PU  CRO 6AB CR7 8JP CR8 5EU CRO 7NN CR7 8PD	Occupied Occupied Occupied Vacant Occupied Occupied Occupied Vacant Vacant Vacant Vacant Occupied Vacant	Two Brewers PH Kenley Hotel PH Albert Tavern Man on the Moon PH Vacant Crown & Sceptre PH Builders Arms PH Cartoon PH  Vacant Vacant Vacant Wattenden Arms PH Orchard PH Vacant	Public House
62 65 112 7 32 64 179 129 62 21 326 116 69 131 300	-65 -181	Gloucester Road Godstone Road Harrington Road Headley Drive Holmesdale Road Junction Road Leslie Park Road London Road Lower Addiscombe Road Norbury Road Old Lodge Lane Orchard Way Osborne Road Parchmore Road	CRO 2DW CR8 5AA SE25 4LX CRO 0QF CRO 2LR CR2 6RB CRO 6TP CRO 2RJ  CRO 6AB CR7 8JP CR8 5EU CRO 7NN CR7 8PD CR0 6BR CR7 8SH	Occupied Occupied Occupied Occupied Vacant Occupied Occupied Vacant Vacant Vacant Vacant Occupied	Two Brewers PH Kenley Hotel PH Albert Tavern Man on the Moon PH Vacant Crown & Sceptre PH Builders Arms PH Cartoon PH  Vacant Vacant Vacant Wattenden Arms PH Orchard PH Vacant Oval Tavern PH Welcome Inn PH	Public House
62 65 112 7 32 64 179 129 62 21 326 116 69 131 300 182	-65 -181	Gloucester Road Godstone Road Harrington Road Headley Drive Holmesdale Road Junction Road Leslie Park Road London Road Lower Addiscombe Road Lower Addiscombe Road Norbury Road Old Lodge Lane Orchard Way Osborne Road Parchmore Road Pawsons Road	CRO 2DW CR8 5AA SE25 4LX CRO 0QF CRO 2LR CR2 6RB CRO 6TP CRO 2RJ  CRO 6AB CR7 8JP CR8 5EU CRO 7NN CR7 8PD CR0 6BR CR7 8SH CRO 2QD	Occupied Occupied Occupied Occupied Occupied Occupied Occupied Occupied Vacant Vacant Vacant Occupied	Two Brewers PH Kenley Hotel PH Albert Tavern Man on the Moon PH Vacant Crown & Sceptre PH Builders Arms PH Cartoon PH  Vacant Vacant Vacant Wattenden Arms PH Orchard PH Vacant Oval Tavern PH Lion Inn PH	Public House
62 65 112 7 32 64 179 129 62 21 326 116 69 131 300 182 69	-65 -181	Gloucester Road Godstone Road Harrington Road Headley Drive Holmesdale Road Junction Road Leslie Park Road London Road Lower Addiscombe Road Norbury Road Old Lodge Lane Orchard Way Osborne Road Parchmore Road Pawsons Road Pawsons Road	CRO 2DW CR8 5AA SE25 4LX CRO 0QF CRO 2LR CR2 6RB CRO 6TP CRO 2RJ  CRO 6AB CR7 8JP CR8 5EU CRO 7NN CR7 8PD CR0 6BR CR7 8SH CRO 2QD CRO 2QA	Occupied Occupied Occupied Occupied Occupied Occupied Occupied Occupied Vacant Vacant Vacant Occupied	Two Brewers PH Kenley Hotel PH Albert Tavern Man on the Moon PH Vacant Crown & Sceptre PH Builders Arms PH Cartoon PH  Vacant Vacant Vacant Wattenden Arms PH Orchard PH Vacant Oval Tavern PH Lion Inn PH Pawsons Arms PH	Public House
62 65 112 7 32 64 179 129 62 21 326 116 69 131 300 182	-65 -181	Gloucester Road Godstone Road Harrington Road Headley Drive Holmesdale Road Junction Road Leslie Park Road London Road Lower Addiscombe Road Lower Addiscombe Road Norbury Road Old Lodge Lane Orchard Way Osborne Road Parchmore Road Pawsons Road	CRO 2DW CR8 5AA SE25 4LX CRO 0QF CRO 2LR CR2 6RB CRO 6TP CRO 2RJ  CRO 6AB CR7 8JP CR8 5EU CRO 7NN CR7 8PD CR0 6BR CR7 8SH CRO 2QD	Occupied Occupied Occupied Occupied Occupied Occupied Occupied Occupied Vacant Vacant Vacant Occupied	Two Brewers PH Kenley Hotel PH Albert Tavern Man on the Moon PH Vacant Crown & Sceptre PH Builders Arms PH Cartoon PH  Vacant Vacant Vacant Wattenden Arms PH Orchard PH Vacant Oval Tavern PH Lion Inn PH	Public House

224		Portland Road	SE25 4QB	Occupied	The Gold Coast	Public House
325		Purley Way	CR0 4NU	Occupied	Hare & Hounds PH	Public House
619	The Colonnades	Purley Way	CRO 4RJ	Occupied	Gipsy Moth 7 PH	Public House
1		Selhurst Road	SE25 5PP	Occupied	The White Horse PH	Public House
38		Selhurst Road	SE25 5QF	Vacant	Vacant	Public House
188		Selsdon Road	CR2 6PL	Occupied	The View	Public House
47		Shirley Road	CR0 7ER	Occupied	Cricketers PH	Public House
1		South End	CRO 1BE	Occupied	The Edge PH	Public House
73		South End	CRO 1BF	Occupied	Bar TXT	Wine Bar
20		South End	CR0 1DN	Vacant	Vacant	Wine Bar
34	-36	South End	CR0 1DP	Occupied	Skylark PH	Public House
42	A	South End	CR0 1DP	Vacant	Vacant	Wine Bar
101		Southbridge Road	CRO 1AJ	Vacant	Vacant	Public House
166		St. James's Road	CR0 2UZ	Vacant	Vacant	Public House
224		St. James's Road	CR0 2BW	Occupied	Windmill PH	Public House
2		Stafford Road	CR0 4NL	Occupied	The Waddon PH	Public House
144		Stanley Road	CR0 3QB	Occupied	Golden Lion PH	Public House
291	-293	Sydenham Road	CRO 2EL	Occupied	Bird in Hand PH	Public House
16		Sydenham Road	CR0 2EF	Occupied	Bedford Arms PH	Public House
107		Upper Shirley Road	CR0 5HF	Occupied	The Surprise PH	Public House
152		Upper Shirley Road	CR0 5HA	Occupied	The Sandrock PH	Public House
73	A	Waddon New Road	CR0 1XD	Occupied	Pitlake Arms PH	Public House
90		Waddon New Road	CRO 4JB	Occupied	Wandle Arms PH	Public House
					Ye Olde Clock Tower	
35		Whitehorse Road	CR0 2JG	Occupied	PH	Public House
28		Wickham Road	CRO 8BA	Occupied	Crown Inn PH	Public House
47		Woodside Green	SE25 5HQ	Occupied	Beehive PH	Public House
50	-52	Woodside Green	SE25 5EU	Occupied	Joiners Arms PH	Public House